CANONICAL

Ubuntu 20.04 AWS Kernel Crypto API Cryptographic Module

Module Version 3.0

FIPS 140-2 Non-Proprietary Security Policy

Document Version 1.0

Last update: December 14, 2021

Prepared by:

atsec information security corporation

9130 Jollyville Road, Suite 260

Austin, TX 78759

www.atsec.com

2 of 43

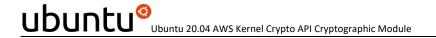


Table of Contents

1	Cr	yptographic Module Specification	6
1	l.1	Module Overview	6
1	L.2	Modes of Operation	9
2	Cr	yptographic Module Ports and Interfaces	.11
3	Ro	les, Services and Authentication	.12
3	3.1	Roles	. 12
3	3.2	Services	. 12
3	3.3	Algorithms	. 14
3	3.4	Non-Approved Algorithms	. 24
3	3.5	Operator Authentication	. 25
4	Ph	ysical Security	.26
5	Op	perational Environment	.27
	5.1	Applicability	. 27
5	5.2	Policy	. 27
6	Cr	yptographic Key Management	.28
6	5.1	Random Number Generation	. 28
6	5.2	Key Generation	. 29
6	5.3	Key Agreement / Key Transport / Key Derivation	. 29
6	5.4	Key Entry / Output	. 29
6	5.5	Key / CSP Storage	. 29
6	5.6	Key / CSP Zeroization	. 30
7 (EI		ectromagnetic Interference/Electromagnetic Compatibility	.31
8	_	lf-Tests	
		Power-Up Tests	

	8.1	1	Integrity Tests	. 32
	8.1	2	Cryptographic Algorithm Tests	. 32
	8.2	On-	-Demand Self-Tests	35
	8.3	Cor	nditional Tests	35
9	Gu	idar	nce	.36
	9.1	Cry	pto Officer Guidance	. 36
	9.1	1	Module Installation	36
	9.1	2	Operating Environment Configuration	36
	9.2	Use	er Guidance	37
	9.2	2.1	AES-GCM IV	37
	9.2	2.2	AES-XTS	. 37
	9.2	2.3	Triple-DES encryption	. 38
	9.2	2.4	Handling FIPS Related Errors	. 38
1	0 Mi	tiga	tion of Other Attacks	.39

4 of 43

Copyrights and Trademarks

Ubuntu and Canonical are registered trademarks of Canonical Ltd.

Linux is a registered trademark of Linus Torvalds.

1 Cryptographic Module Specification

This document is the non-proprietary FIPS 140-2 Security Policy for version 3.0 of the Ubuntu 20.04 AWS Kernel Crypto API Cryptographic Module. It contains the security rules under which the module must operate and describes how this module meets the requirements as specified in FIPS PUB 140-2 (Federal Information Processing Standards Publication 140-2) for a Security Level 1 software module.

The following sections describe the cryptographic module and how it conforms to the FIPS 140-2 specification in each of the required areas.

This module validation is a re-branding of a software module that was previously validated under Certificate #3928.

1.1 Module Overview

The Ubuntu 20.04 AWS Kernel Crypto API Cryptographic Module (hereafter referred to as "the module") is a software module running as part of the operating system kernel that provides general purpose cryptographic services. The module provides cryptographic services to kernel applications through a C language Application Program Interface (API) and to applications running in the user space through an AF_ALG socket type interface. The module utilizes processor instructions to optimize and increase the performance of cryptographic algorithms.

For the purpose of the FIPS 140-2 validation, the module is a software-only, multi-chip standalone cryptographic module validated at overall security level 1. The table below shows the security level claimed for each of the eleven sections that comprise the FIPS 140-2 standard.

	FIPS 140-2 Section						
1	Cryptographic Module Specification	1					
2	Cryptographic Module Ports and Interfaces	1					
3	Roles, Services and Authentication	1					
4	Finite State Model	1					
5	Physical Security	N/A					
6	Operational Environment	1					
7	Cryptographic Key Management	1					
8	EMI/EMC	1					
9	Self-Tests	1					
10	Design Assurance	1					
11	11 Mitigation of Other Attacks						
Ove	rall Level	1					

Table 1 - Security Levels

The table below enumerates the components that comprise the module with their location in the target platform.

Description	Components
Integrity test utility	/usr/bin/sha512hmac
Integrity check HMAC file for the integrity test utility	/usr/bin/.sha512hmac.hmac
Static kernel binary	/boot/vmlinuz-5.4.0-1021-aws-fips
Integrity check HMAC file for static kernel binary	/boot/.vmlinuz-5.4.0-1021-aws-fips.hmac
Cryptographic kernel object files	/lib/modules/5.4.0-1021-aws-fips/kernel/crypto/*.ko /lib/modules/5.4.0-1021-aws- fips/kernel/arch/x86/crypto/*.ko

Table 2 - Cryptographic Module Components

The software block diagram below shows the module, its interfaces with the operational environment and the delimitation of its logical boundary, comprised of all the components within the **BLUE** box.

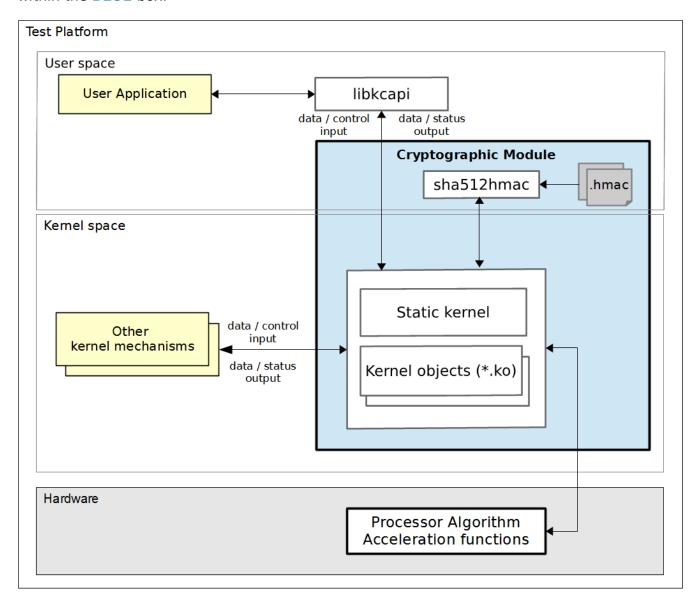


Figure 1 - Software Block Diagram

The module is aimed to run on a general purpose computer (GPC); the physical boundary of the module is the tested platforms. Figure 2 shows the major components of a GPC.

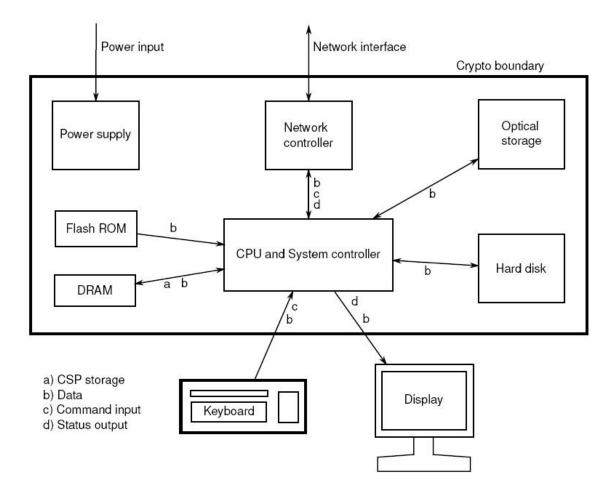


Figure 2 - Cryptographic Module Physical Boundary

The module has been tested on the test platforms shown below.

Test Platform	Processor	Processor Architecture	Test Configuration
Supermicro SYS-1019P-	Intel® Xeon®	Intel x86 (64	Ubuntu 20.04 LTS 64-bit
WTR	Gold 6226	bits)	with/without AES-NI (PAA)

Table 3 - Tested Platforms

Note: Per [FIPS 140-2_IG] G.5, the Cryptographic Module Validation Program (CMVP) makes no statement as to the correct operation of the module or the security strengths of the generated keys when this module is ported and executed in an operational environment not listed on the validation certificate.

1.2 Modes of Operation

The module supports two modes of operation:

- **FIPS mode** (the Approved mode of operation): only approved or allowed security functions with sufficient security strength can be used.
- **non-FIPS mode** (the non-Approved mode of operation): only non-approved security functions can be used.

The module enters FIPS mode after power-up tests succeed. Once the module is operational, the mode of operation is implicitly assumed depending on the security function invoked and the security strength of the cryptographic keys.

Critical security parameters used or stored in FIPS mode are not to be used in non-FIPS mode, and vice versa.

2 Cryptographic Module Ports and Interfaces

As a software-only module, the module does not have physical ports. For the purpose of the FIPS 140-2 validation, the physical ports are interpreted to be the physical ports of the hardware platforms on which it runs.

The logical interfaces are the API through which kernel modules request services, and the AF_ALG type socket that allows the applications running in the user space to request cryptographic services from the module. The following table summarizes the four logical interfaces:

FIPS Interface	Physical Port	Logical Interface
Data Input	Keyboard	API input parameters from kernel system calls, AF_ALG type socket.
Data Output	Display	API output parameters from kernel system calls, AF_ALG type socket.
Control Input	Keyboard	API function calls, API input parameters for control from kernel system calls, AF_ALG type socket, kernel command line.
Status Output	Display	API return codes, AF_ALG type socket, kernel logs.
Power Input	GPC Power Supply Port	N/A

Table 4 - Ports and Interfaces

3 Roles, Services and Authentication

3.1 Roles

The module supports the following roles:

- **User role**: performs cryptographic services (in both FIPS mode and non-FIPS mode), key zeroization, show status, and on-demand self-test.
- Crypto Officer role: performs module installation and initialization.

The User and Crypto Officer roles are implicitly assumed by the entity accessing the module services.

3.2 Services

The module provides services to users that assume one of the available roles. All services are shown in Table 5 and Table 6.

The table below shows the services available in FIPS mode. For each service, the associated cryptographic algorithms, the roles to perform the service, and the cryptographic keys or Critical Security Parameters and their access right are listed. The following convention is used to specify access rights to a CSP:

- **Create**: the calling application can create a new CSP.
- Read: the calling application can read the CSP.
- **Update**: the calling application can write a new value to the CSP.
- **Zeroize**: the calling application can zeroize the CSP.
- n/a: the calling application does not access any CSP or key during its operation.

If the services involve the use of the cryptographic algorithms, the corresponding Cryptographic Algorithm Validation Program (CAVP) certificate numbers of the cryptographic algorithms can be found in Table 7 of this security policy.

Service	Algorithms	Role	Access	Keys/CSP					
Cryptographic Library Services									
Symmetric	AES	User	Read	AES key					
Encryption and Decryption	Triple-DES	User	Read	Triple-DES key					
Random number generation	DRBG	User	Read, Update	Entropy input string, Internal state					
Message digest	SHA-1, SHA-224, SHA-256, SHA-384, SHA-512, SHA3-224, SHA3-256, SHA3-384, SHA3-512	User	N/A	N/A					
Message	НМАС	User	Read	HMAC key					
authentication code	CMAC with AES	User	Read	AES key					

Service	Algorithms	Role	Access	Keys/CSP
(MAC)	CMAC with Triple-DES	User	Read	Triple-DES key
Key wrapping (KTS ¹)	AES-GCM, AES-CCM AES-CBC+HMAC, Triple-DES+ HMAC	User	Read	AES key, Triple-DES key, HMAC key
Encrypt-then-MAC (authenc) operation for IPsec	AES (CBC mode), Triple-DES (CBC mode), HMAC	User	Read	AES key, Triple-DES key, HMAC key
Key encapsulation ² , PKCS#1 v1.5 signature generation and verification	RSA	User	Read	RSA key pair
Other Services				
Error detection code	crc32c ³ , crct10dif ³	User	N/A	None
Data compression	deflate ³ , lz4 ³ , lz4hc ³ , lzo ³ , zlib ³ , 842 ³	User	N/A	None
Memory copy operation	ecb(cipher_null) ³	User	N/A	None
Show status	N/A	User	N/A	None
Zeroization	N/A	User	Zeroize	All CSPs
Self-Tests	AES, Triple-DES, SHS, SHA3, HMAC, RSA, DRBG	User	N/A	None
Module installation	N/A	Crypto Officer	N/A	None
Module initialization	N/A	Crypto Officer	N/A	None

Table 5 - Services in FIPS mode of operation

The table below lists the services only available in non-FIPS mode of operation.

Service	Algorithms / Key sizes	Role	Acces s	CSPs
Symmetric encryption and decryption	AES-XTS with 192-bit key size	User	Read	Symmetric key
	2-key Triple-DES	User	Read	2-key Triple-DES key

¹ Approved per IG D.9

13 of 43

² Allowed per IG D.9

³ This algorithm does not provide any cryptographic attribute.

Service	Algorithms / Key sizes	Role	Acces s	CSPs
	Generic GCM encryption with external IV RFC4106 GCM encryption with external IV	User	Read	AES key
Message digest	GHASH outside the GCM context	User	N/A	None
Message authentication code	HMAC with less than 112 bit keys	User	Read	HMAC key
(MAC)	CMAC with 2-key Triple-DES	User	Read	2-key Triple-DES key
RSA sign/verify primitive operations	RSA primitive operations listed in Table 9	User	Read	RSA key pair
Shared secret computation	Diffie-Hellman and EC Diffie- Hellman	User	Read	Diffie-Hellman key pair EC Diffie-Hellman key pair
Key encapsulation	RSA with key smaller than 2048 bits.	User	Read	RSA key pair
Key generation	EC Key Generation	User	Read/ Write	EC key pair
Signature Generation	SHA-1	User	Read	RSA key pair

Table 6 - Services in non-FIPS mode of operation

3.3 Algorithms

The algorithms implemented in the module are tested and validated by the CAVP for the following operating environment:

Ubuntu 20.04 LTS 64-bit running on Intel® Xeon® Gold 6226 processor.

The Ubuntu 20.04 AWS Kernel Crypto API Cryptographic Module is compiled to use the support from the processor and assembly code for AES, Triple-DES, SHA and GHASH⁴ operations to enhance the performance of the module. Different implementations can be invoked by using the unique algorithm driver names. All the algorithm execution paths have been validated by the CAVP.

The module supports the use of generic C implementation for all the algorithms, the use of strict assembler for AES and Triple-DES core algorithms, the use of strict assembler for Triple-DES (both core and modes), the use of AES-NI for AES core algorithm and CLMUL for the GHASH algorithm, the use of AES-NI for AES (both core and modes), the use of AVX, AVX2 and SSSE3 for SHA algorithm.

⁴ The GHASH algorithm is used in GCM mode.

CAVP Cert	Algorithm	Standard	Mode / Method	Key Lengths, Curves or Moduli (in bits)	Use
Linux Kernel crypto API (C_C)	AES	[FIPS197], [SP800- 38A]	ECB, CBC, CTR	128, 192, 256	Data Encryption and Decryption
<u>#A644</u>		[SP800- 38B]	СМАС	128, 192, 256	MAC Generation and Verification
		[SP800- 38C]	ССМ	128, 192, 256	Data Encryption and Decryption
		[SP800- 38D]	GCM decryption with external IV	128, 192, 256	Data Decryption
		[SP800- 38D]	GMAC	128, 192, 256	MAC Generation and Verification
		[SP800- 38E]	XTS	128, 256	Data Encryption and Decryption for Data Storage
	DRBG	[SP800- 90A]	Hash_DRBG: SHA-1, SHA-256, SHA-384, SHA-512 with/without PR	N/A	Deterministic Random Bit Generation
			HMAC_DRB G: SHA-1, SHA-256, SHA-384, SHA-512 with/without PR		

CAVP Cert	Algorithm	Standard	Mode / Method	Key Lengths, Curves or Moduli (in bits)	Use
			CTR_DRBG: AES-128, AES-192, AES-256 with DF, with/without PR		
	SHS	[FIPS180-4]	SHA-1, SHA-224, SHA-256, SHA-384, SHA-512	N/A	Message Digest
	НМАС	[FIPS198-1]	SHA-1, SHA-224, SHA-256, SHA-384, SHA-512		
	RSA	[FIPS186-4]	PKCS#1v1. 5 SHA-224, SHA-256, SHA-384, SHA-512	2048, 3072, 4096	Digital Signature Generation and Verification
			PKCS#1v1. 5 SHA-1		Digital Signature Verification
	Triple- DES ⁵	[SP800-67], [SP800- 38A]	ECB, CBC, CTR	192	Data Encryption and Decryption
		[SP800-67], [SP800- 38B]	CMAC	192	MAC Generation and Verification
Linux Kernel crypto API	SHA3	[FIPS202]	SHA3-224, SHA3-256,	N/A	Message Digest
(SHA3_C_C) #A643	HMAC- SHA3	[FIPS198-1]	SHA3-384, SHA3-512	112 or greater	Message authentication code

 $^{^{5}}$ Triple-DES provides a security strength of 112 bits.

CAVP Cert	Algorithm	Standard	Mode / Method	Key Lengths, Curves or Moduli (in bits)	Use
Linux Kernel crypto API (CFB_C_C)	AES	[FIPS197], [SP800- 38A]	CFB128	128, 192, 256	Data Encryption and Decryption
<u>#A642</u>					
Linux Kernel crypto API (CFB_CTI_C)					
<u>#A634</u>					
Linux Kernel crypto API (CFB_AESNI_C)					
<u>#A625</u>					
Linux Kernel crypto API (CFB_C_C)	Triple- DES ⁵	[SP800-67], [SP800- 38A]	CFB64	192	
#A642					
Linux Kernel crypto API (CFB_X86ASM_C)					
#A621					

⁵ Triple-DES provides a security strength of 112 bits

CAVP Cert	Algorithm	Standard	Mode / Method	Key Lengths, Curves or Moduli (in bits)	Use
Linux Kernel crypto API (OFB_C_C)	AES	[FIPS197], [SP800- 38A]	OFB	128, 192, 256	Data Encryption and Decryption
<u>#A641</u>					
Linux Kernel crypto API (OFB_CTI_C)					
<u>#A633</u>					
Linux Kernel crypto API (OFB_AESNI_C)					
<u>#A624</u>					
Linux Kernel crypto API (OFB_C_C)	Triple- DES ⁵	[SP800-67], [SP800- 38A]	OFB	192	
<u>#A641</u>					
Linux Kernel crypto API (OFB_X86ASM_C)					
<u>#A620</u>					

⁵ Triple-DES provides a security strength of 112 bits

CAVP Cert	Algorithm	Standard	Mode / Method	Key Lengths, Curves or Moduli (in bits)	Use
Linux Kernel crypto API (CTS_C_C)	AES	[FIPS197], [SP800-38A Addendum]	CBC-CS3	128, 192, 256	Data Encryption and Decryption
<u>#A640</u>					
Linux Kernel crypto API (CTS_CTI_C)					
#A632					
Linux Kernel crypto API (CTS_AESNI_C)					
<u>#A623</u>					
Linux Kernel crypto API (RFC4106IIV_C_C)	AES	[FIPS197], [SP800- 38A]	ECB	128, 192, 256	Data Encryption and Decryption
#A639 Linux Kernel		[SP800- 38D]	GCM encryption with internal IV	128, 192, 256	Data Encryption
crypto API (RFC4106IIV_CTI_C) #A636 Linux Kernel crypto API (RFC4106IIV_AESNI	DRBG	[SP800- 90A]	Hash_DRBG: SHA-1, SHA-256, SHA-384, SHA-512 with/without PR	N/A	Deterministic Random Bit Generation
_ASM) #A630			HMAC_DRB G:		
Linux Kernel crypto API (RFC4106IIV_AESNI			SHA-1, SHA-256, SHA-384, SHA-512 with/without PR		

CAVP Cert	Algorithm	Standard	Mode / Method	Key Lengths, Curves or Moduli (in bits)	Use
_C) #A627			CTR_DRBG: AES-128, AES-192, AES-256 with DF, with/without PR		
Linux Kernel crypto API (RFC4106EIV_C_C)	AES	[FIPS197], [SP800- 38A]	ECB	128, 192, 256	Data Encryption and Decryption
#A638 Linux Kernel crypto API		[SP800- 38D]	GCM encryption with external IV	128, 192, 256	Data Decryption
#A635 Linux Kernel crypto API (RFC4106EIV_AES NI_ASM) #A629 Linux Kernel crypto API (RFC4106EIV_AES NI_C) #A626	DRBG	[SP800- 90A]	Hash_DRBG: SHA-1, SHA-256, SHA-384, SHA-512 with/without PR HMAC_DRB G: SHA-1, SHA-256, SHA-384, SHA-512 with/without PR CTR_DRBG: AES-128, AES-128, AES-192, AES-256 with DF, with/without PR	N/A	Deterministic Random Bit Generation
Linux Kernel crypto API (CTI_C)	AES	[FIPS197], [SP800- 38A]	ECB, CBC, CTR	128, 192, 256	Data Encryption and Decryption
#A637 Linux Kernel		[SP800- 38B]	СМАС	128, 192, 256	MAC Generation and Verification
crypto API (CTI_C)		[SP800- 38C]	ССМ	128, 192, 256	Data Encryption and Decryption

CAVP Cert	Algorithm	Standard	Mode / Method	Key Lengths, Curves or Moduli (in bits)	Use
#A628		[SP800- 38D]	GCM decryption with external IV	128, 192, 256	Data Decryption
		[SP800- 38D]	GMAC	128, 192, 256	MAC Generation and Verification
		[SP800- 38E]	XTS	128, 256	Data Encryption and Decryption for Data Storage
	DRBG	[SP800- 90A]	Hash_DRBG: SHA-1, SHA-256, SHA-384, SHA-512 with/without PR	N/A	Deterministic Random Bit Generation
			HMAC_DRB G: SHA-1, SHA-256, SHA-384, SHA-512 with/without PR		
			CTR_DRBG: AES-128, AES-192, AES-256 with DF, with/without PR		
Linux Kernel crypto API (AESNI_ASM)	AES	[FIPS197], [SP800- 38A]	ECB, CBC, CTR	128, 192, 256	Data Encryption and Decryption
<u>#A631</u>		[SP800- 38D]	GCM decryption with external IV	128, 192, 256	Data Decryption
		[SP800- 38E]	XTS	128, 256	Data Encryption and Decryption for Data Storage

CAVP Cert	Algorithm	Standard	Mode / Method	Key Lengths, Curves or Moduli (in bits)	Use
	DRBG	[SP800- 90A]	Hash_DRBG: SHA-1, SHA-256, SHA-384, SHA-512 with/without PR	N/A	Deterministic Random Bit Generation
			HMAC_DRB G: SHA-1, SHA-256, SHA-384, SHA-512 with/without PR		
			CTR_DRBG: AES-128, AES-192, AES-256 with DF, with/without PR		
Linux Kernel crypto API (X86ASM_C) #A622 Linux Kernel crypto API	DRBG	[SP800- 90A]	Hash_DRBG: SHA-1, SHA-256, SHA-384, SHA-512 with/without PR	N/A	Deterministic Random Bit Generation
(X86ASM_ASM) <u>#A619</u>			HMAC_DRB G: SHA-1, SHA-256, SHA-384, SHA-512 with/without PR		
	Triple- DES ⁵	[SP800-67], [SP800- 38A]	ECB, CBC, CTR	192	Data Encryption and Decryption

 $^{^{5}}$ Triple-DES provides a security strength of 112 bits

CAVP Cert	Algorithm	Standard	Mode / Method	Key Lengths, Curves or Moduli (in bits)	Use
Linux Kernel crypto API (X86ASM_ASM) #A618 Linux Kernel crypto API (AVX)	DRBG	[SP800- 90A]	Hash_DRBG: SHA-1, SHA-256, SHA-384, SHA-512 with/without PR	N/A	Deterministic Random Bit Generation
#A617 Linux Kernel crypto API (AVX2) #A616			HMAC_DRB G: SHA-1, SHA-256, SHA-384, SHA-512 with/without PR		
	SHS	[FIPS180-4]	SHA-1, SHA-224, SHA-256, SHA-384, SHA-512	N/A	Message Digest
	НМАС	[FIPS198-1]	SHA-1, SHA-224, SHA-256, SHA-384, SHA-512	112 or greater	Message authentication code
	RSA	[FIPS186-4]	PKCS#1v1. 5 SHA-224, SHA-256, SHA-384, SHA-512	2048, 3072, 4096	Digital Signature Generation and Verification
			PKCS#1v1. 5 SHA-1		Digital Signature Verification
AES Certs. #A626, #A627, #A628, #A629, #A630, #A631, #A635, #A636, #A637, #A638, #A639 and #A644	KTS ¹ (AES)	[FIPS197] [SP800- 38D] [SP800- 38F]	AES-GCM AES-CCM	AES keys: 128, 192, 256 bits	Key wrapping and unwrapping Key establishment methodology provides between 128 and 256 bits of encryption strength

23 of 43

CAVP Cert	Algorithm	Standard	Mode / Method	Key Lengths, Curves or Moduli (in bits)	Use
AES Certs. #A628, #A631, #A637 and #A644 HMAC Certs. #A616, #A617, #A618 and #A644	KTS (AES)	[FIPS180-4] [SP800- 38A] [FIPS198-1] [FIPS180-4]	AES- CBC+HMAC- SHA1/224/25 6/384/512	AES keys: 128, 192, 256 bits HMAC keys: 112 bits and larger	Key wrapping and unwrapping Key establishment methodology provides between 128 and 256 bits of encryption strength
Triple-DES Certs. #A619, #A622 and #A644 HMAC Certs. #A616, #A617, #A618 and #A644	KTS (Triple- DES)	[SP800-67] [SP800- 38A] [FIPS198-1] [FIPS180-4]	Triple-DES- CBC+HMAC- SHA1/224/25 6/384/512	Triple-DES keys: 192 bits HMAC keys: 112 bits and larger	Key wrapping and unwrapping Key establishment methodology provides 112 bits of encryption strength
Vendor affirmed	RSA	[FIPS186-4]	PKCS#1v1. 5 SHA3-224, SHA3-256, SHA3-384, SHA3-512	2048, 3072, 4096	Digital Signature Generation and Verification

Table 7 - Cryptographic Algorithms Validation Program (CAVP) certificates for the Intel® Xeon® Gold 6226 Processor

3.4 Non-Approved Algorithms

The following table describes the non-Approved but allowed algorithms in FIPS mode:

Algorithm	Use
NDRNG (based on Linux RNG and CPU-Jitter RNG)	The module obtains the entropy data from NDRNG to seed the DRBG
, ,	
legual or larger than 2048 bits up to	Key wrapping; allowed per [FIPS140-2_IG] D.9
15360 or more)	Key establishment methodology provides between 112 and 256 bits of encryption strength

Table 8 - FIPS-Allowed Cryptographic Algorithms

The table below shows the non-Approved cryptographic algorithms implemented in the module that are only available in non-FIPS mode.

Algorithm	Implementation Name	Use
AES-XTS	"xts"	192-bit keys
2-key Triple-DES	"des3_ede"	Data Encryption / Decryption
2-key Triple-DES CMAC	"cmac(des3_ede)"	Data Encryption / Decryption
Generic GCM encryption with external IV	"gcm(aes)" with external IV	Data Encryption
RFC4106 GCM encryption with external IV	"rfc4106(gcm(aes))" with external IV	Data Encryption
GHASH	"ghash"	Hashing outside the GCM mode
HMAC with less than 112 bits key	"hmac"	Message Authentication Code
RSA primitive operations	"rsa"	RSA sign/verify primitive operations RSA encrypt/decrypt (key transport) with keys smaller than 2048 bits
RSA PKCS#1v1.5	"pkcspad"	RSA signature generation with SHA-1
Diffie-Hellman	"dh"	Shared secret computation
EC Diffie-Hellman	"ecdh"	Shared secret computation
EC Key Generation	"ecdh"	EC Key Generation

Table 9 - Non-Approved Cryptographic Algorithms and Modes

Note: Calling any algorithm, mode or combination using any of the above listed non-Approved items will cause the module to enter non-FIPS mode implicitly.

3.5 Operator Authentication

The module does not implement user authentication. The role of the user is implicitly assumed based on the service requested.

4 Physical Security

The module is comprised of software only and therefore this security policy does not make any claims on physical security.

26 of 43

5 Operational Environment

5.1 Applicability

The module operates in a modifiable operational environment per FIPS 140-2 level 1 specifications. The module runs on a commercially available general-purpose operating system executing on the hardware specified in Table 3 - Tested Platforms.

5.2 Policy

The operating system is restricted to a single operator; concurrent operators are explicitly excluded.

The application that requests cryptographic services is the single user of the module.

6 Cryptographic Key Management

The following table summarizes the Critical Security Parameters (CSPs) that are used by the cryptographic services implemented in the module:

Name	CSP Type	Generation	Entry and Output	Zeroization
AES key	128, 192, 256 AES key	N/A	The key is passed into the module via API	crypto_free_cipher() crypto_free_ablkcipher()
Triple-DES key	192 bits Triple-DES key		input parameters in plaintext.	<pre>crypto_free_blkcipher() crypto_free_skcipher() crypto_free_aead()</pre>
HMAC key	HMAC key greater than 112 bits	N/A	The key is passed into the module via API input parameters in plaintext.	crypto_free_shash() crypto_free_ahash()
Entropy input string	Random number	Obtained from NDRNG	None	crypto_free_rng()
DRBG internal state (V, C for Hash; V, C, Key for HMAC and CTR)	DRBG internal state	During DRBG initialization	None	crypto_free_rng()
RSA private key	RSA private key equal or greater than 2048 bits	None	Keys are passed into the module via API input parameters in plaintext.	crypto_free_kpp()

Table 10 - Life cycle of Critical Security Parameters (CSP)

The following table summarizes the asymmetric public keys that are used by the cryptographic services implemented in the module:

Name	Public Key Type	Generation	Entry and Output	Zeroization
'	RSA public key equal or greater than 2048 bits		Keys are passed into the module via API input parameters in plaintext.	crypto_free_kpp()

Table 11 - Life cycle of asymmetric public keys

The following sections describe how CSPs, in particular cryptographic keys, are managed during its life cycle.

6.1 Random Number Generation

The module employs a Deterministic Random Bit Generator (DRBG) based on [SP800-90A] for the creation of random numbers. In addition, the module provides a Random Number Generation service to calling applications.

The DRBG supports the Hash_DRBG, HMAC_DRBG and CTR_DRBG mechanisms. The DRBG is initialized during module initialization; the module loads by default the DRBG using the HMAC DRBG mechanism with SHA-256 without prediction resistance.

To seed the DRBG, the module uses a Non-Deterministic Random Number Generator (NDRNG) as the entropy source. The NDRNG is based on the Linux RNG and the CPU-Jitter RNG (both within the module's logical boundary). The NDRNG provides 128 bits of entropy to the DRBG during initialization (seed) and reseeding (reseed). Therefore the following caveat is applicable:

The module generate random strings whose strengths are modifiable by available entropy.

The module performs conditional self-tests on the output of NDRNG to ensure that consecutive random numbers do not repeat, and performs DRBG health tests as defined in section 11.3 of [SP800-90A].

6.2 Key Generation

The module does not provide any dedicated key generation service for symmetric keys.

6.3 Key Agreement / Key Transport / Key Derivation

The module provides SP 800-38F compliant key wrapping using AES with GCM, CCM block chaining modes, as well as a combination of AES-CBC for encryption/decryption and HMAC for authentication. The module also provides SP 800-38F compliant key wrapping using a combination of Triple-DES-CBC for encryption/decryption and HMAC for authentication.

According to Table 2: Comparable strengths in [SP 800-57], the key sizes of AES provides the following security strength in FIPS mode of operation:

- AES: key wrapping provides between 128 and 256 bits of encryption strength.
- Triple-DES: key wrapping provides 112 bits of encryption strength.

The module also supports the RSA key transport key establishment methodology:

 RSA key transport: key establishment methodology provides between 112 and 256 bits of encryption strength.

6.4 Key Entry / Output

The module does not support manual key entry. The keys are provided to the module via API input parameters in plaintext form. This is allowed by [FIPS140-2_IG] IG 7.7, according to the "CM Software to/from App Software via GPC INT Path" entry on the Key Establishment Table.

6.5 Key / CSP Storage

Symmetric and asymmetric keys are provided to the module by the calling application via API input parameters, and are destroyed by the module when invoking the appropriate API function calls.

The module does not perform persistent storage of keys. The keys and CSPs are stored as plaintext in the RAM. The only exceptions are the HMAC key and the RSA public key used for the Integrity Tests, which are stored in the module and rely on the operating system for protection.

6.6 Key / CSP Zeroization

The memory occupied by keys is allocated by regular memory allocation operating system calls. Memory is automatically overwritten with "zeroes" and deallocated when the cipher handler is freed.

7 Electromagnetic Interference/Electromagnetic Compatibility (EMI/EMC)

The test platforms listed in Table 3 - Tested Platforms have been tested and found to conform to the EMI/EMC requirements specified by 47 Code of Federal Regulations, FCC PART 15, Subpart B, Unintentional Radiators, Digital Devices, Class A (i.e., Business use). These devices are designed to provide reasonable protection against harmful interference when the devices are operated in a commercial environment. They shall be installed and used in accordance with the instruction manual.

8 Self-Tests

FIPS 140-2 requires that the module performs power-up tests to ensure the integrity of the module and the correctness of the cryptographic functionality at start up. In addition, the module performs conditional test for NDRNG. If any self-test fails, the kernel panics and the module enters the error state. In error state, no data output or cryptographic operations are allowed. See section 9.2.4 for details to recover from the error state.

8.1 Power-Up Tests

The module performs power-up tests when the module is loaded into memory, without operator intervention. Power-up tests ensure that the module is not corrupted and that the cryptographic algorithms work as expected.

While the module is executing the power-up tests, services are not available, and input and output are inhibited. The module will not return the control to the calling application until the power-up tests are completed successfully.

8.1.1 Integrity Tests

The module verifies its integrity through the following mechanisms:

- All kernel object (*.ko) files are signed with a 4096-bit RSA private key and SHA-512.
 Before these kernel objects are loaded into memory, the module performs RSA
 signature verification by using the RSA public key from the X.509 certificates that are
 compiled into the module's binary. If the signature cannot be verified, the kernel
 panics to indicate that the test fails and the module enters the error state.
- The integrity of the static kernel binary (/boot/vmlinuz-5.4.0-1021-aws-fips file) is ensured with the HMAC-SHA-512 value stored in the .hmac file (/boot/.vmlinuz-5.4.0-1021-aws-fips.hmac file) that was computed at build time. At run time, the module invokes the sha512hmac utility to calculate the HMAC value of the static kernel binary file, and then compares it with the pre-stored one. If the two HMAC values do not match, the kernel panics to indicate that the test fails and the module enters the error state.
- The Integrity of the sha512hmac utility (i.e. /usr/bin/sha512hmac) is ensured with the HMAC-SHA-512 value stored in the .hmac file (i.e. /usr/bin/.sha512hmac.hmac) that was computed at build time. At run time, the utility itself calculates the HMAC value of the utility, and then compares it with the pre-stored one. If the two HMAC values do not match, the kernel panics to indicate that the test fails and the module enters the error state.

Both the RSA signature verification and HMAC-SHA-512 algorithms are approved algorithms implemented in the module.

8.1.2 Cryptographic Algorithm Tests

The module performs self-tests on all FIPS-Approved cryptographic algorithms supported in the Approved mode of operation, using the Known Answer Tests (KAT) shown in the following table:

Algorithm	Power-Up Tests
AES	KAT of AES in ECB mode with 128, 192 and 256 bit keys, encryption
	KAT of AES in ECB mode with 128, 192 and 256 bit keys, decryption
	KAT of AES in CBC mode with 128, 192 and 256 bit keys, encryption
	KAT of AES in CBC mode with 128, 192 and 256 bit keys, decryption
	KAT of AES in CTR mode with 128, 192 and 256 bit keys, encryption
	KAT of AES in CTR mode with 128, 192 and 256 bit keys, decryption
	KAT of AES in GCM mode with 128, 192 and 256 bit keys, encryption
	KAT of AES in GCM mode with 128, 192 and 256 bit keys, decryption
	KAT of AES in CCM mode with 128 bit key, encryption
	KAT of AES in CCM mode with 128 bit key, decryption
	KAT of AES in XTS mode with 128 and 256 bit keys, encryption
	KAT of AES in XTS mode with 128 and 256 bit keys, decryption KAT of AES in CMAS was described 128 and 256 bit keys.
	KAT of AES in CMAC mode with 128 and 256 bit keys
Triple DES	KAT of 3-key Triple-DES in ECB mode, encryption
	KAT of 3-key Triple-DES in ECB mode, decryption
	KAT of 3-key Triple-DES in CBC mode, encryption
	KAT of 3-key Triple-DES in CBC mode, decryption
	KAT of 3-key Triple-DES in CTR mode, encryption KAT of 3-key Triple-DES in CTR mode, do anything
	KAT of 3 key Triple DES in CTR mode, decryption KAT of 3 key Triple DES in CMAC mode.
CHC	KAT of 3-key Triple-DES in CMAC mode KAT of Supplies Supplie
SHS	• KAT of SHA-1, SHA-224, SHA-256, SHA-384 and SHA-512
SHA3	• KAT of SHA3-224, SHA3-256, SHA3-384, SHA3-512
HMAC	KAT of HMAC-SHA-1
	KAT of HMAC-SHA-224 KAT CHMAC SHA 256
	KAT of HMAC-SHA-256 KAT of HMAC SHA 204
	KAT of HMAC-SHA-384 KAT of HMAC SHA 513
	KAT of HMAC-SHA-512KAT of HMAC-SHA3-224
	KAT of HMAC-SHA3-224 KAT of HMAC-SHA3-256
	KAT of HMAC-SHA3-384
	KAT of HMAC-SHA3-504 KAT of HMAC-SHA3-512
DRBG	KAT of Hash DRBG with SHA-256, with and without PR
	KAT of HMAC DRBG with SHA-256, with and without PR
	KAT of CTR_DRBG with AES-128, AES-192, AES-256, without PR
	KAT of CTR_DRBG with AES-128 with PR
RSA	KAT of RSA signature verification is covered by the integrity tests which is allowed by [FIPS140-2_IG] IG 9.3
	KAT of RSA signature generation with PKCS#1v1.5 and SHA-256

Table 12- Self-Tests

For the KAT, the module calculates the result and compares it with the known value. If the answer does not match the known answer, the KAT is failed and the module enters the Error state.

The KATs cover the different cryptographic implementations available in the operating environment. The following implementations are being self-tested during boot:

- aes-generic⁵, aes-asm⁶, aes-aesni⁷
- des3 ede-generic, des3 ede-asm
- sha1-generic, sha1-avx⁸, sha1-avx2⁹, sha1-ssse3
- sha224-avx, sha224-avx2, sha224-ssse3
- sha256-generic, sha256-avx, sha256-avx2, sha256-ssse3
- sha384-generic, sha384-avx, sha384-avx2, sha384-ssse3
- sha512-generic, sha512-avx, sha512avx2, sha512-ssse3
- sha3-224-generic, sha3-256-generic, sha3-384-generic, sha3-512-generic
- hmac(sha3-224-generic), hmac(sha3-256-generic), hmac(sha3-384-generic), hmac(sha3-512-generic)
- hmac(sha1-generic), hmac(sha1-avx2)
- hmac(sha224-avx2)
- hmac(sha256-generic), hmac(sha256-avx2)
- hmac(sha384-avx2)
- hmac(sha512-generic), hmac(sha512-avx2)
- rsa-generic
- ghash-generic, ghash-clmulni¹⁰

⁵ generic = C implementation

⁶ asm = assembly implementation

⁷ aesni = AES-NI implementation

⁸ avx = Advanced Vector eXtention for Intel processor

⁹ avx2 = Advanced Vector eXtension 2 for Intel processor

¹⁰ clmulni = AES-NI implementation of GHASH

 drbg_pr_ctr_aes128, drbg_pr_ctr_aes192, drbg_pr_ctr_aes256, drbg_nopr_hmac_sha256, drbg_nopr_sha256, drbg_pr_ctr_aes128, drbg_hmac_sha256, drbg_pr_sha256

8.2 On-Demand Self-Tests

On-Demand self-tests can be invoked by power cycling the module or rebooting the operating system. During the execution of the on-demand self-tests, services are not available and no data output or input is possible.

8.3 Conditional Tests

The module performs the Continuous Random Number Generator Test (CRNGT) shown in the following table:

Algorithm	Conditional Test
NDRNG	• CRNGT

Table 13 - Conditional Tests

9 Guidance

9.1 Crypto Officer Guidance

The binaries of the module are contained in the Debian packages for delivery. The Crypto Officer shall follow this Security Policy to configure the operational environment and install the module to be operated as a FIPS 140-2 validated module.

The following Debian packages are used to install the FIPS validated module:

Processor Architecture	Debian packages
x86_64	fips-initramfs-generic_0.0.16+generic1_amd64.deb ¹¹ linux-image-5.4.0-1021-aws-fips_5.4.0-1021.21+fips2_amd64.deb linux-modules-5.4.0-1021-aws-fips_5.4.0-1021.21+fips2_amd64.deb linux-modules-extra-5.4.0-1021-aws-fips_5.4.0-1021.21+fips2_amd64.deb linux-image-hmac-5.4.0-1021-aws-fips_5.4.0-1021.21+fips2_amd64.deb

Table 14 - Debian packages

9.1.1 Module Installation

The Crypto Officer can install the Debian packages containing the module listed in Table 14 using a normal packaging tool such as Advanced Package Tool (APT). All the Debian packages are associated with hashes for integrity check. The integrity of the Debian package is automatically verified by the packaging tool during the installation of the module. The Crypto Officer shall not install the Debian package if the integrity of the Debian package fails.

To download the FIPS validated version of the module, please email "sales@canonical.com" or contact a Canonical representative, https://www.ubuntu.com/contact-us.

9.1.2 Operating Environment Configuration

To configure the operating environment to support FIPS, the following shall be performed with root privileges:

- (1) Add fips=1 to the kernel command line.
 - For x86_64 systems, create the file /etc/default/grub.d/99-fips.cfg with the content: GRUB_CMDLINE_LINUX_DEFAULT="\$GRUB_CMDLINE_LINUX_DEFAULT fips=1".
- (2) If /boot resides on a separate partition, the kernel parameter bootdev=UUID=<UUID of partition> must also be appended in the aforementioned grub or zipl.conf file. Please see the following **Note** for more details.
- (3) Update the boot loader.
 - For x86 64 systems, execute the update-grub command.
- (4) Execute the reboot command to reboot the system with the new settings.

 $^{^{11}}$ Any fips-initramfs-generic package with version $\geq 0.0.16$ is acceptable

The operating environment is now configured to support FIPS operation. The Crypto Officer should check the existence of the file, $/proc/sys/crypto/fips_enabled$, and that it contains "1". If the file does not exist or does not contain "1", the operating environment is not configured to support FIPS and the module will not operate as a FIPS validated module properly.

Note: If /boot resides on a separate partition, the kernel parameter bootdev=UUID=<UUID of partition> must be supplied. The partition can be identified with the df /boot command. For example:

```
$ df /boot
Filesystem 1K-blocks Used Available Use% Mounted on
/dev/sdb2 241965 127948 101525 56% /boot
```

The UUID of the /boot partition can be found by using the grep /boot /etc/fstab command. For example:

```
$ grep /boot /etc/fstab
# /boot was on /dev/sdb2 during installation

UUID=cec0abe7-14a6-4e72-83ba-b912468bbb38 /boot ext2 defaults 0
2
```

Then, the UUID shall be added in the /etc/default/grub. For example:

```
GRUB_CMDLINE_LINUX_DEFAULT="quiet bootdev=UUID=cec0abe7-14a6-4e72-83ba-b912468bb38 fips=1"
```

9.2 User Guidance

For detailed description of the Linux Kernel Crypto API, please refer to the user documentation [KC API Architecture].

In order to run in FIPS mode, the module must be operated using the FIPS Approved services, with their corresponding FIPS Approved and FIPS allowed cryptographic algorithms provided in this Security Policy (see section 3.2 Services). In addition, key sizes must comply with [SP800-131A].

9.2.1 AES-GCM IV

In case the module's power is lost and then restored, the key used for the AES-GCM encryption or decryption shall be redistributed.

The module generates the IV internally randomly, which is compliant with provision 2) of IG A.5.

When a GCM IV is used for decryption, the responsibility for the IV generation lies with the party that performs the AES-GCM encryption. The module merely receives the GCM IV and performs the operation. It is not responsible for generating the IV.

9.2.2 **AES-XTS**

As specified in [SP800-38E], the AES algorithm in XTS mode was designed for the cryptographic protection of data on storage devices. Thus, it can only be used for the disk

encryption functionality offered by dm-crypt (i.e. the hard disk encryption schema). For dm-crypt, the length of a single data unit encrypted with the XTS-AES is at most 65536 bytes (64KB of data), which does not exceed 2²⁰ AES blocks (16MB of data).

To meet the requirement stated in [FIPS140-2_IG] IG A.9, the module implements a check to ensure that the two AES keys used in XTS-AES algorithm are not identical.

Note: AES-XTS shall be used with 128 and 256-bit keys only. AES-XTS with 192-bit keys is not an Approved service.

9.2.3 Triple-DES encryption

Data encryption using the same three-key Triple-DES key shall not exceed 2¹⁶ Triple-DES 64-bit blocks (2GB of data), in accordance to [SP800-67] and [FIPS140-2 IG] IG A.13.

9.2.4 Handling FIPS Related Errors

When the module fails any self-test, it will panic the kernel and the operating system will not load. Errors occurred during the self-tests transition the module into the error state. The only way to recover from this error state is to reboot the system. If the failure persists, the module must be reinstalled by the Crypto Officer following the instructions as specified in section 9.1.

The kernel dumps self-test success and failure messages into the kernel message ring buffer. The user can use **dmesg** to read the contents of the kernel ring buffer. The format of the ring buffer (dmesg) output for self-test status is:

```
alg: self-tests for %s (%s) passed
```

Typical messages are similar to "alg: self-tests for xts(aes) (xts(aes- $x86_64$)) passed" for each algorithm/sub-algorithm type.

10 Mitigation of Other Attacks

The module does not implement mitigation of other attacks.

Appendix A. Glossary and Abbreviations

AES Advanced Encryption Standard

AES-NI Advanced Encryption Standard New Instructions

API Application Program Interface

APT Advanced Package Tool

CAVP Cryptographic Algorithm Validation Program

CBC Cipher Block Chaining

CCM Counter with Cipher Block Chaining-Message Authentication Code

CLMUL Carry-less Multiplication

CMAC Cipher-based Message Authentication Code
CMVP Cryptographic Module Validation Program
CRNGT Continuous Random Number Generator Test

CSP Critical Security Parameter

CTR Counter Mode

DES Data Encryption Standard

DF Derivation Function

DSA Digital Signature Algorithm

DRBG Deterministic Random Bit Generator

ECB Electronic Code Book

EMI/EMC Electromagnetic Interference/Electromagnetic Compatibility

FCC Federal Communications Commission

FIPS Federal Information Processing Standards Publication

GCM Galois Counter Mode

GPC General Purpose Computer

HMAC Hash Message Authentication Code

IG Implementation Guidance

KAT Known Answer Test

KDF Key Derivation Function

LPAR Logical Partitions

MAC Message Authentication Code

NIST National Institute of Science and Technology
NDRNG Non-Deterministic Random Number Generator

PAA Processor Algorithm Acceleration

PAI Processor Algorithm Implementation

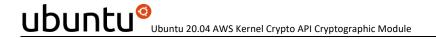
PCT Pair-wise Consistency Test

PR Prediction Resistance

RSA Rivest, Shamir, Addleman SHA Secure Hash Algorithm SHS Secure Hash Standard

SSSE3 Supplemental Streaming SIMD Extensions 3

XTS XEX-based Tweaked-codebook mode with ciphertext Stealing



Appendix B. References

FIPS140-2 FIPS PUB 140-2 - Security Requirements For Cryptographic Modules

May 2001

http://csrc.nist.gov/publications/fips/fips140-2/fips1402.pdf

FIPS140-2 IG Implementation Guidance for FIPS PUB 140-2 and the Cryptographic

Module Validation Program

December 3, 2019

http://csrc.nist.gov/groups/STM/cmvp/documents/fips140-2/FIPS1402IG.pdf

FIPS180-4 **Secure Hash Standard (SHS)**

March 2012

http://nvlpubs.nist.gov/nistpubs/FIPS/NIST.FIPS.180-4.pdf

FIPS186-4 **Digital Signature Standard (DSS)**

July 2013

http://nvlpubs.nist.gov/nistpubs/FIPS/NIST.FIPS.186-4.pdf

FIPS197 Advanced Encryption Standard

November 2001

http://csrc.nist.gov/publications/fips/fips197/fips-197.pdf

FIPS198-1 The Keyed Hash Message Authentication Code (HMAC)

July 2008

http://csrc.nist.gov/publications/fips/fips198-1/FIPS-198-1 final.pdf

KC API Kernel Crypto API Architecture

Architecture 2016

http://www.chronox.de/crypto-API/crypto/architecture.html

PKCS#1 Public Key Cryptography Standards (PKCS) #1: RSA Cryptography

Specifications Version 2.1

February 2003

http://www.ietf.org/rfc/rfc3447.txt

RFC4106 The Use of Galois/Counter Mode (GCM) in IPsec Encapsulating

Security Payload (ESP)

June 2005

https://tools.ietf.org/html/rfc4106

RFC6071 IP Security (IPsec) and Internet Key Exchange (IKE) Document

Roadmap February 2011

https://tools.ietf.org/html/rfc6071

RFC7296 Internet Key Exchange Protocol Version 2 (IKEv2)

October 2014

https://tools.ietf.org/html/rfc7296

SP800-38A NIST Special Publication 800-38A - Recommendation for Block Cipher Modes of Operation Methods and Techniques December 2001 http://csrc.nist.gov/publications/nistpubs/800-38a/sp800-38a.pdf SP800-38B NIST Special Publication 800-38B - Recommendation for Block Cipher Modes of Operation: The CMAC Mode for Authentication May 2005 http://csrc.nist.gov/publications/nistpubs/800-38B/SP 800-38B.pdf SP800-38C NIST Special Publication 800-38C - Recommendation for Block Cipher Modes of Operation: the CCM Mode for Authentication and Confidentiality May 2004 http://nvlpubs.nist.gov/nistpubs/Legacy/SP/nistspecialpublication800-38c.pdf SP800-38D NIST Special Publication 800-38D - Recommendation for Block Cipher Modes of Operation: Galois/Counter Mode (GCM) and GMAC November 2007 http://csrc.nist.gov/publications/nistpubs/800-38D/SP-800-38D.pdf SP800-38E NIST Special Publication 800-38E - Recommendation for Block Cipher Modes of Operation: The XTS AES Mode for Confidentiality on **Storage Devices** January 2010 http://csrc.nist.gov/publications/nistpubs/800-38E/nist-sp-800-38E.pdf SP800-38F NIST Special Publication 800-38F - Recommendation for Block Cipher Modes of Operation: Methods for Key Wrapping December 2012 http://nvlpubs.nist.gov/nistpubs/SpecialPublications/NIST.SP.800-38F.pdf SP800-67 NIST Special Publication 800-67 Revision 1 - Recommendation for the Triple Data Encryption Algorithm (TDEA) Block Cipher January 2012 http://csrc.nist.gov/publications/nistpubs/800-67-Rev1/SP-800-67-Rev1.pdf NIST Special Publication 800-90A - Revision 1 - Recommendation for SP800-90A Random Number Generation Using Deterministic Random Bit Generators June 2015 http://nvlpubs.nist.gov/nistpubs/SpecialPublications/NIST.SP.800-90Ar1.pdf SP800-131A NIST Special Publication 800-131A Revision 1- Transitions: Recommendation for Transitioning the Use of Cryptographic Algorithms and Key Lengths November 2015 http://nvlpubs.nist.gov/nistpubs/SpecialPublications/NIST.SP.800-131Ar1.pdf