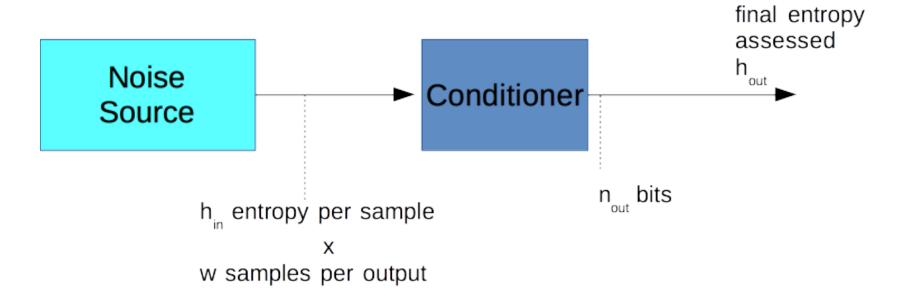
Conditioning in 90B

John Kelsey, NIST, May 2016

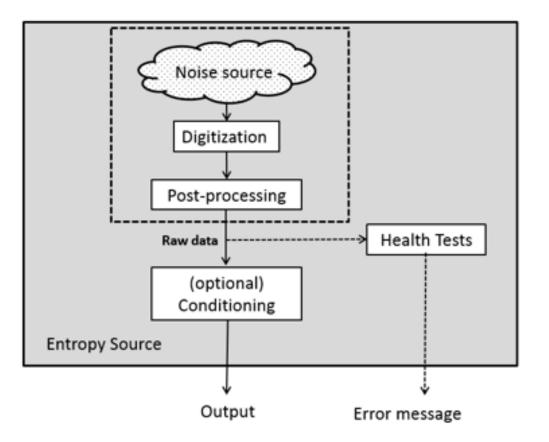


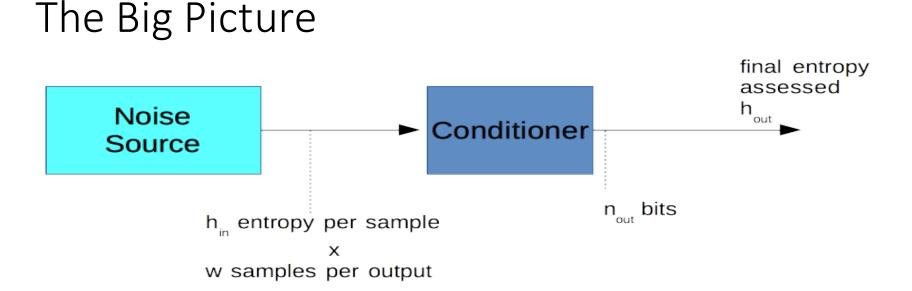
Overview

- What is Conditioning?
- Vetted and Non-Vetted Functions
- Entropy Arithmetic
- Open Issues

Conditioning

- Optional—not all entropy sources have it.
- Improve statistics of outputs
- Typically increase entropy/output.
- Some conditioners can allow the source to produce fullentropy outputs.





- The noise source provides samples with h_{in} bits of entropy/sample
- We use w samples for each conditioner output
- How much entropy do we get per output (that is what's h_{out})?

Figuring out h_{out} is the whole point of this presentation.

How Do You Choose a Conditioning Function?

Designers can choose their own conditioning function.

- This can go wrong...
- ...so we estimate entropy of conditioned outputs.
- NEVER allowed to claim full entropy

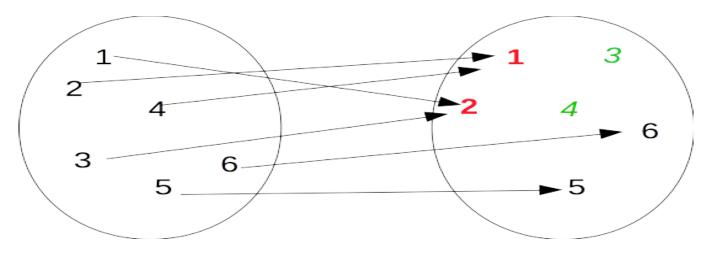
90B specifies six "vetted" conditioning functions.

- Cryptographic mechanisms based on well-understood primitives
- Large input and output size, large internal width
- CAN claim full entropy under some circumstances

The Vetted Functions

- HMAC using any approved hash function.
- CMAC using AES.
- CBC-MAC using AES.
- Any approved hash function.
- Hash_df as described in 90A.
- Block_cipher_df as described in 90A.
- Note: These are all wide (128 or more bits wide), cryptographically strong functions.

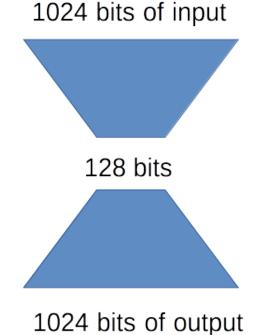
Internal Collisions



- Suppose we have a random function F() over n bits.
- If we feed it 2ⁿ different inputs, do we expect n bits of entropy out?
- NO! Because of *internal collisions*.
 - Some pairs of inputs map to the same output
 - Some outputs have no inputs mapping to them
- Internal collisions have a big impact on how we do entropy accounting!

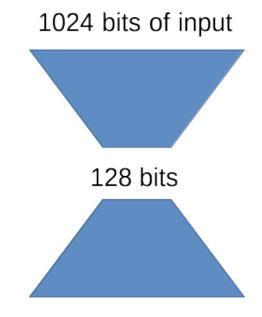
Internal Width of a Function

- Imagine function that:
 - Takes a 1024 bit input
 - Maps it down to a 128-bit internal state
 - Generates a new 1024-bit output from that state
- It's obvious that this function can't get more than 128 bits of entropy into its output.
- This is the idea behind internal width (q) of a function
- I this case, = 128
- is the "narrow pipe" through which all entropy must pass.




Relevance of Internal Width

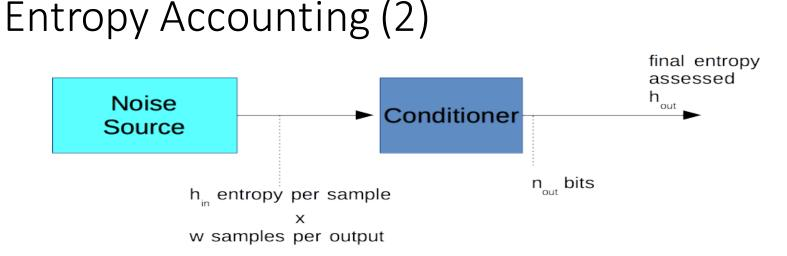
- No matter how much entropy goes into the input of this function, no more than 128 bits can ever come out...
- ...because the output is entirely function of those 128 bits of internal state.
- Our formulas for entropy accounting consider the **minimum** of output and internal width.
- Internal collisions apply just as much to internal width as to output size.



1024 bits of output

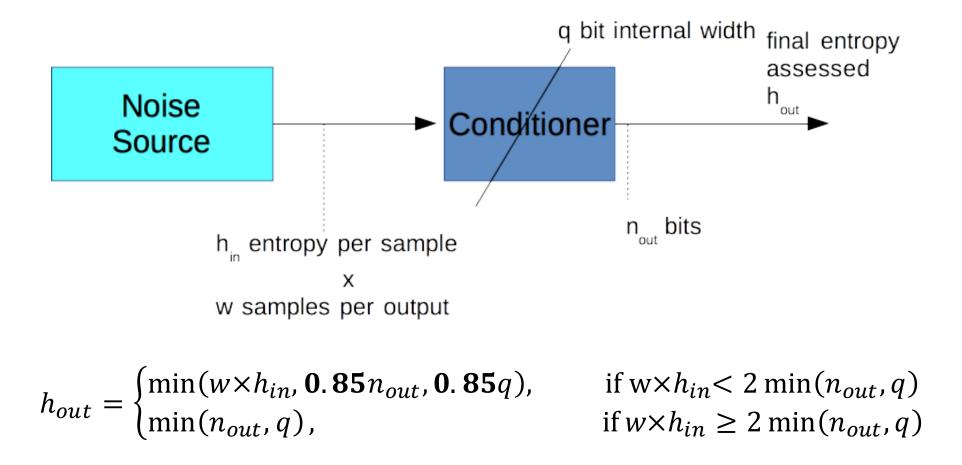


- How do we determine how much entropy we should assess for the output of the conditioner?
 - That is, how do we compute h_{out}?
- That's what entropy accounting is all about!



- Conditioned outputs can't possibly have *more* entropy than their inputs.
 - That is, $h_{out} < h_{in} * w$
- They *can* have less:
 - Internal collisions, bad choice of conditioning function
- We use a couple of fairly simple equations to more-or-less capture this

Entropy Accounting with Vetted Functions



Entropy Accounting with Vetted Functions (2)

- Variables:
 - h_{in} = entropy/sample from noise source
 - w = noise source samples per conditioned output
 - q = internal width of conditioning function
 - n_{out} = output size of conditioning function in bits
 - h_{out} = entropy per conditioned output (what we are trying to find)

$$h_{out} = \begin{cases} \min(w \times h_{in}, \mathbf{0}, \mathbf{85}n_{out}, \mathbf{0}, \mathbf{85}q), & \text{if } w \times h_{in} < 2\min(n_{out}, q) \\ \min(n_{out}, q), & \text{if } w \times h_{in} \ge 2\min(n_{out}, q) \end{cases}$$

Why Does This Make Sense?

$$h_{out} = \begin{cases} \min(\mathbf{w} \times \mathbf{h}_{in}, 0.85n_{out}, 0.85q), \\ \min(n_{out}, q), \end{cases}$$

if $w \times h_{in} < 2 \min(n_{out}, q)$ if $w \times h_{in} \ge 2 \min(n_{out}, q)$

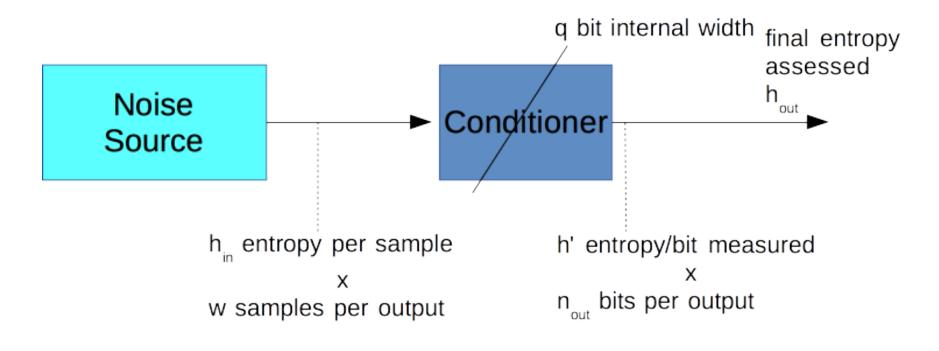
• We never get more entropy out that was put in:

- h_{out} can never be greater than $w \times h_{in}$
- As we get closer to full entropy, we lose a little to internal collisions:
 - Until $w \times h_{in} \ge 2 \min(n_{out}, q)$ we get only **0**. **85** n_{out} entropy assessed.
- Put twice as much entropy in as we take out in bits to get full entropy:
 - $h_{out} = \min(n_{out}, q)$, if $w \times h_{in} \ge 2\min(n_{out}, q)$

Non-Vetted Conditioning Functions

- The designer can choose any conditioning function he likes.
- I this case, we must also test the conditioned outputs to make sure the function hasn't catastrophically thrown away entropy.
- Collect 1,000,000 sequential conditioned outputs.
- Use the entropy estimation methods (without restart tests) used for the noise source on the conditioned outputs.
- Let h' = the estimate from the conditioned outputs per bit.
- Note: designer must specify q in documentation; labs will verify that by inspection.

Entropy Accounting with Non-Vetted Functions



 $h_{out} = \min(w \times h_{in}, 0.85n_{out}, 0.85q, h' \times n_{out}).$

Entropy Accounting with Non-Vetted Functions

- Variables:
 - h_{in} = entropy/sample from noise source
 - w = noise source samples per conditioned output
 - q = internal width of conditioning function
 - n_{out} = output size of conditioning function in bits
 - h' = measured entropy/bit of conditioned outputs
 - h_{out} = entropy per conditioned output (what we are trying to find)

$$h_{out} = \min(w \times h_{in}, 0.85n_{out}, 0.85q, h' \times n_{out}).$$

Why Does This Make Sense?

 $h_{out} = \min(\mathbf{w} \times \mathbf{h}_{in}, 0.85n_{out}, 0.85q, \mathbf{h'} \times n_{out}).$

- We never get more entropy out that was put in:
 - h_{out} can never be greater than $w \times h_{in}$
- As we get closer to full entropy, we lose a little to internal collisions:
 - Until $w \times h_{in} \ge 2 \min(n_{out}, q)$ we get only **0**. **85** n_{out} entropy assessed.
- We can't claim more entropy than we saw when evaluating the conditioned outputs!

Note: There is no way to claim full entropy when using a non-vetted function.

What's With the **0.85**?

- Internal collisions mean that when h_{in} = n_{out} we do not get full entropy out.
- For smaller functions, this effect is more important (and more variable!)
- Choosing a single constant gives a pretty reasonable, conservative approximation to the reality

So, How Well Does This Describe Reality?

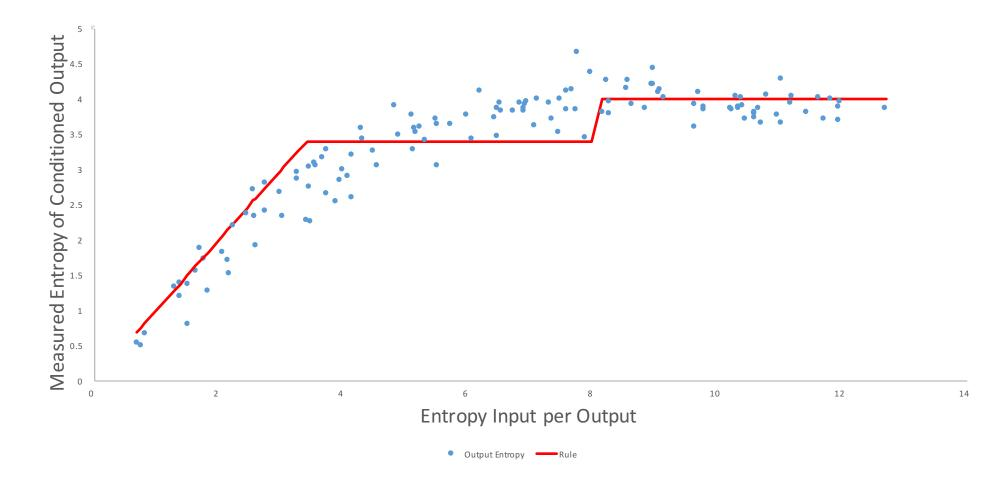
- I ran several large simulations to test how well the formulas worked in practice, using small enough cases to be manageable.
- Conditioning function = SHA1-based MAC.
- Sources: simulated iid sources: near-uniform, uniform, and normal
- Entropy/output was measured using MostCommon predictor
 - Note: this can get overestimates and underestimates by chance
 - Experimental values are expected to cluster around correct values

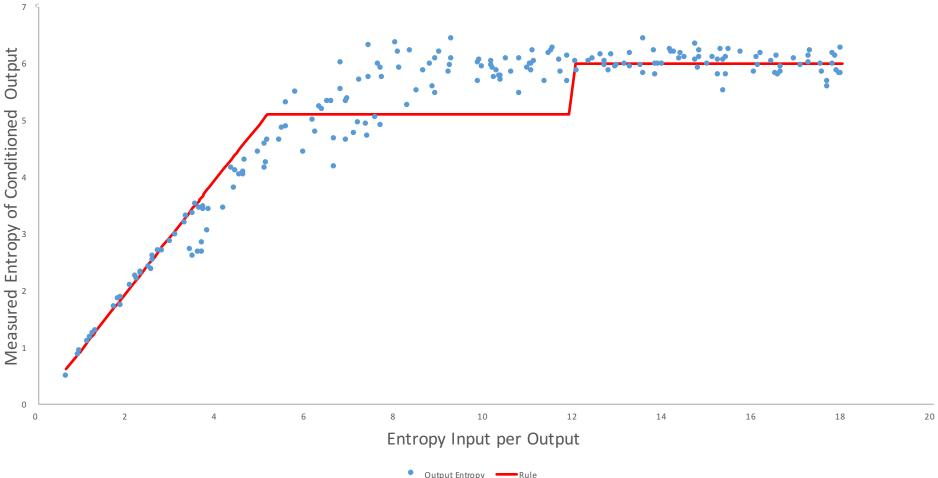
Reading the Charts

• The entropy accounting rule for vetted functions appears as a red line on all these charts.

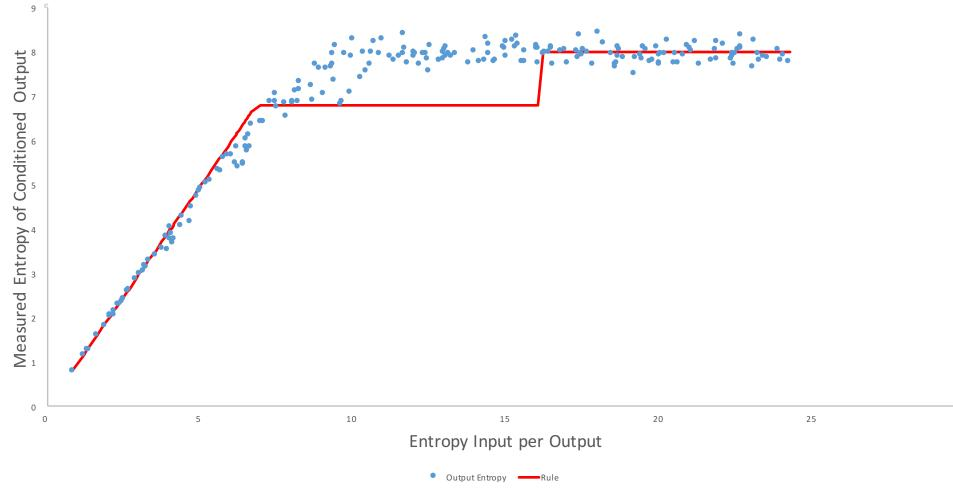
• Each dot is the result of one experiment:

- New conditioning function
- New simulated source (near-uniform, uniform, normal)
- Generate 100,000 conditioned outputs
- Measure entropy/output with the MostCommon predictor
- AXES:
 - Horizontal axis is entropy input per conditioned output
 - Vertical axis is measured entropy per conditioned output

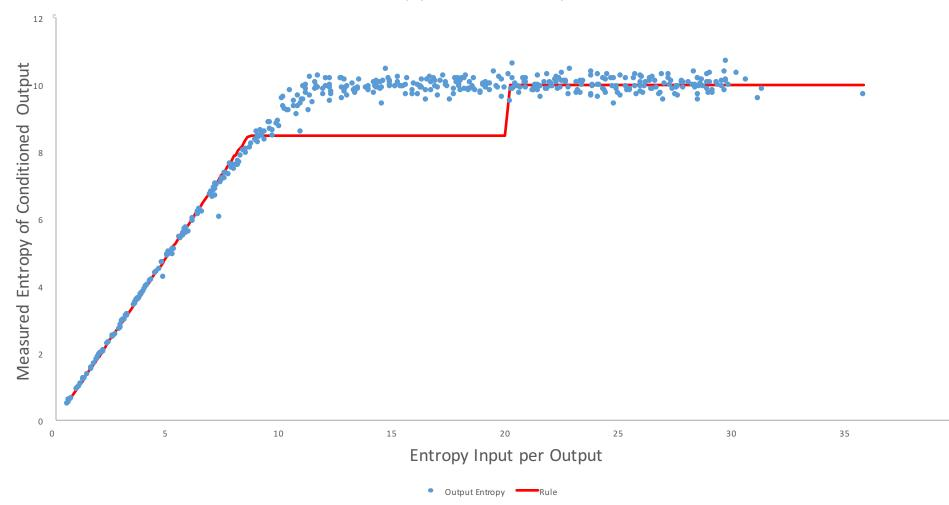




• Output Entropy ——Rule

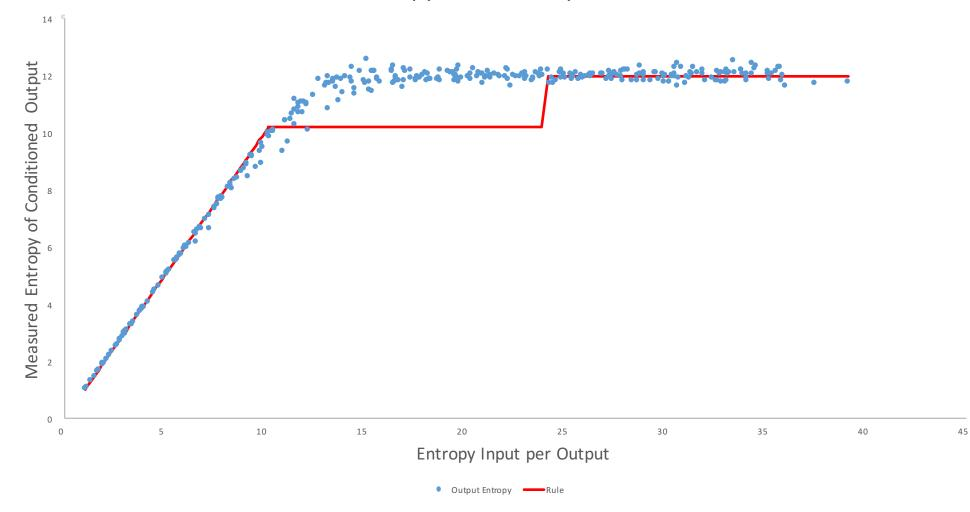


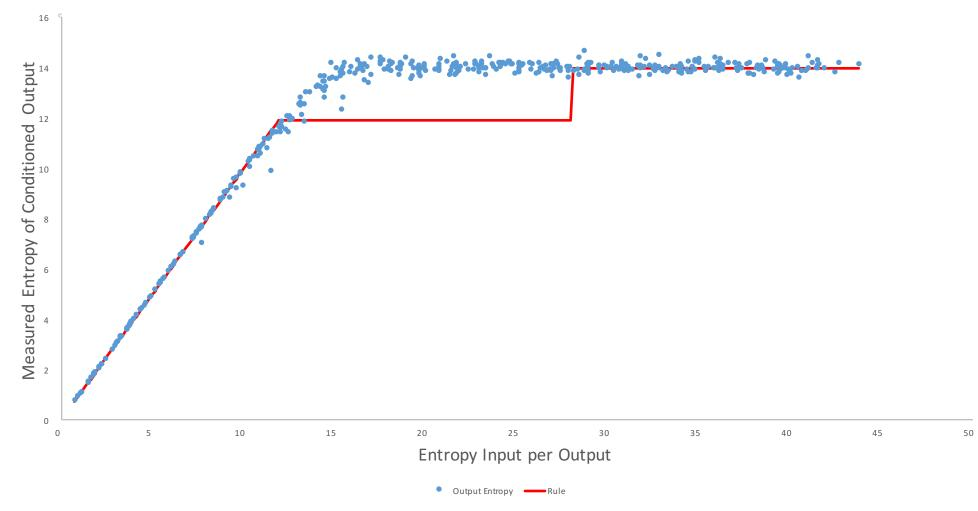
30



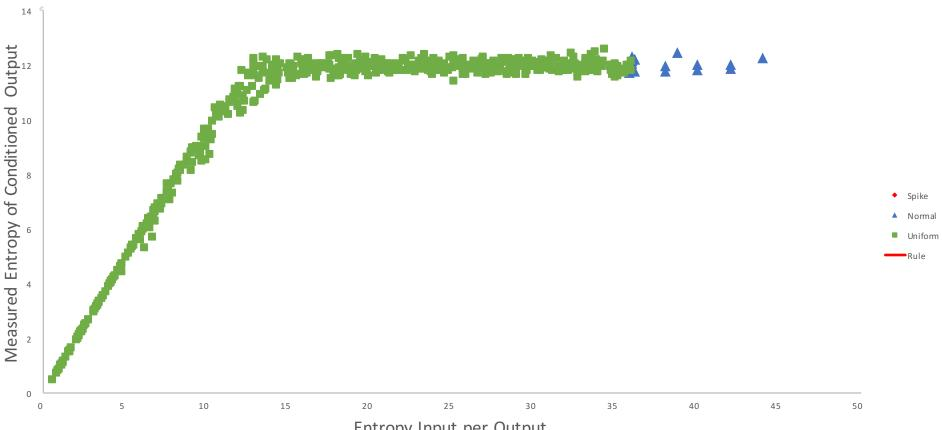
40

10-Bit Conditioner; Entropy Measured by MostCommon Predictor



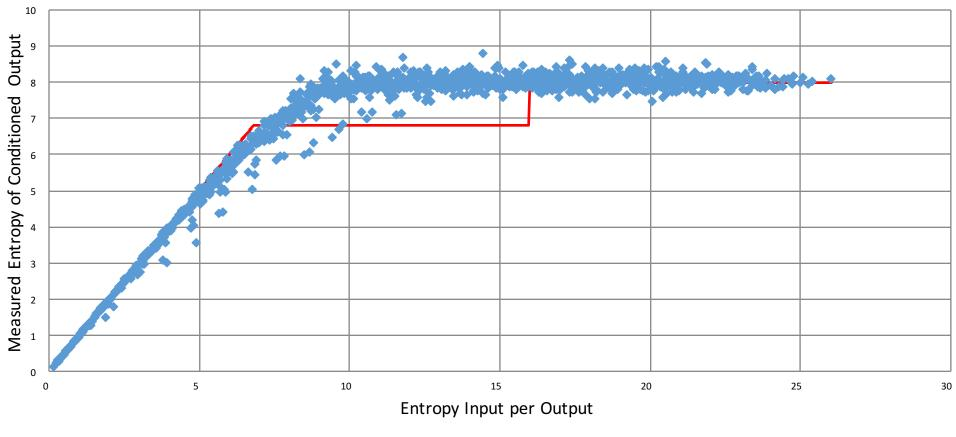


14-Bit Conditioner; Entropy Measured by MostCommon Predictor



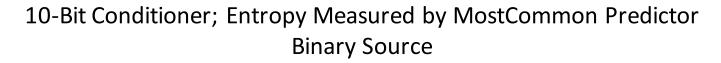
12-Bit Conditioner; Entropy Measured by MostCommon Predictor Multiple Source Types

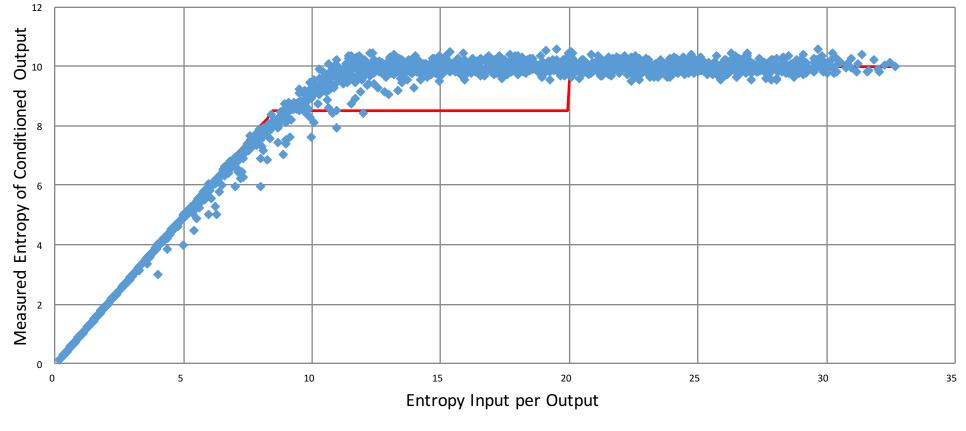
Entropy Input per Output



8-Bit Conditioner; Entropy Measured by MostCommon Predictor Binary Source

Output Entropy ——Rule





Output Entropy
Rule

Summary of Empirical Data

- We tested the entropy accounting formulas in practice for small cases
- General result: the formulas work pretty well at giving a reasonable, if somewhat conservative, estimate of entropy from conditioner
- Results are noisier for smaller conditioner sizes, but seem to become smoother and better behaved even as we get to 12- and 14-bit conditioner sizes.

Wrapup

- Conditioners are an optional component of an entropy source, intended to increase entropy/output.
- We allow vetted and non-vetted conditioners
- Entropy accounting is a little tricky for conditioners.
- We have run some simulations to verify that our entropy accounting gives reasonable answers for small (tractable) cases.

Open Questions

- The choice of 0.85 as a constant was pretty arbitrary. Should we choose another value?
- Should we make the entropy accounting equation more complicated (and thus more accurate?)
- Should we allow full-entropy from non-vetted functions?
- If so, how should we test the outputs?
 - Maybe iid tests and require a result that's "close enough" to full entropy?
 - Note that iid estimate won't estimate full entropy--it makes a conservative (99% confidence interval) estimate.