Hughes Network Systems, LLC

Hughes Crypto Kernel Firmware Version: 3.1.0.4

FIPS 140-2 Non-Proprietary Security Policy

FIPS Security Level: I Document Version: 0.5



Prepared for:



Hughes Network Systems, LLC

11717 Exploration Lane, Germantown, MD 20876 United States of America

Phone: +1 (301) 428-5500 http://www.hughesnet.com Prepared by:



Corsec Security, Inc.

10340 Democracy Lane, Suite 201 Fairfax, VA 22030 United States of America

> Phone: +1 (703) 267-6050 http://www.corsec.com

Table of Contents

ı		DODUCTION	•
ı	INI L	PURPOSE	
	1.2	REFERENCES	
	1.3	DOCUMENT ORGANIZATION	
2		GHES CRYPTO KERNEL	
2	2.1	OVERVIEW	
	2.1	Module Specification	
	2.2	Module Interfaces	
	2.4	ROLES AND SERVICES	
	۷. ۱	2.4.1 Crypto-Officer Role	
		2.4.2 User Role	
	2.5	Physical Security	
	2.6	OPERATIONAL ENVIRONMENT	
	2.7	CRYPTOGRAPHIC KEY MANAGEMENT	
	2.8	SELF-TESTS	13
		2.8.1 Power-Up Self-Tests	13
		2.8.2 Conditional Self-Tests	
		2.8.3 Critical Functions Self-Tests	
	2.9	MITIGATION OF OTHER ATTACKS	13
3	SEC	URE OPERATION	I 4
	3.1	SECURE MANAGEMENT	14
		3.1.1 Initialization	14
		3.1.2 Management	
		3.1.3 Zeroization	
	3.2	User Guidance	14
4	ACF	RONYMS	16
T	<u>able</u>	e of Figures	
Eic	une I	HUGHES HX SYSTEM TYPICAL DEPLOYMENT	4
		HX280 MESH/STAR BROADBAND ROUTER	
		- HUGHES CRYPTO KERNEL CRYPTOGRAPHIC BOUNDARY	
		- Hughes Custom Hardware Block Diagram	
<u>Li</u>	st o	of Tables	
т	n = 1	SECURITY LEVEL PER SIDS LAG 2 SECTION	-
		SECURITY LEVEL PER FIPS 140-2 SECTION	
		CRYPTO-OFFICER SERVICES	
		USER SERVICES	
		FIPS-APPROVED ALGORITHM IMPLEMENTATIONS	
		LIST OF CRYPTOGRAPHIC KEYS, CRYPTOGRAPHIC KEY COMPONENTS, AND CSPS	
		ACPONISMS	16



Introduction

I.I Purpose

This is a non-proprietary Cryptographic Module Security Policy for the Hughes Crypto Kernel (Firmware version: 3.1.0.4) from Hughes Network Systems, LLC. This Security Policy describes how the Hughes Crypto Kernel meets the security requirements of Federal Information Processing Standards (FIPS) Publication 140-2, which details the U.S. and Canadian Government requirements for cryptographic modules. More information about the FIPS 140-2 standard and validation program is available on the National Institute of Standards and Technology (NIST) and the Communications Security Establishment Canada (CSEC) Cryptographic Module Validation Program (CMVP) website at http://csrc.nist.gov/groups/STM/cmvp.

This document also describes how to run the module in a secure FIPS-Approved mode of operation. This policy was prepared as part of the Level 1 FIPS 140-2 validation of the module. The Hughes Crypto Kernel is referred to in this document as the HCK, the crypto-module, or the module.

1.2 References

This document deals only with operations and capabilities of the module in the technical terms of a FIPS 140-2 cryptographic module security policy. More information is available on the module from the following sources:

- Hughes corporate website (http://www.hughesnet.com) contains information on the full line of products from Hughes.
- The CMVP website (http://csrc.nist.gov/groups/STM/cmvp/documents/140-1/140val-all.htm) contains contact information for individuals to answer technical or sales-related questions for the module.

1.3 Document Organization

The Security Policy document is one document in a FIPS 140-2 Submission Package. In addition to this document, the Submission Package contains:

- Vendor Evidence document
- Finite State Model document
- Other supporting documentation as additional references

This Security Policy and the other validation submission documentation were produced by Corsec Security, Inc. under contract to Hughes. With the exception of this Non-Proprietary Security Policy, the FIPS 140-2 Submission Package is proprietary to Hughes and is releasable only under appropriate non-disclosure agreements. For access to these documents, please contact Hughes.

Hughes Crypto Kernel Page 3 of 18



2.1 Overview

Geostationary satellite coverage available from Hughes Network Systems, LLC provides the capability to deliver broadband internet service to anywhere around the world. Optimized for broadband IP¹ services, Hughes systems support a wide variety of applications, from high-speed Internet/intranet access, to video conferencing, to voice over IP (VoIP), and adhere to industry standards for voice, video, and serial data protocols. The Hughes HX system is a broadband satellite system, designed and optimized for carrier-grade IP broadband networking and specialized for applications such as mobility and mesh networking. The system includes an economical gateway earth station and high performance remote terminals.

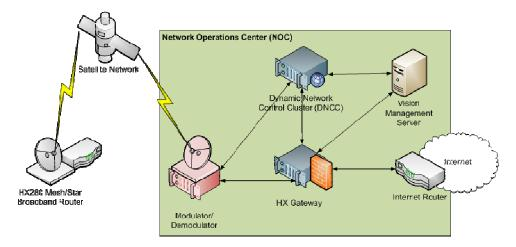


Figure I - Hughes HX System Typical Deployment

The HX system provides secure communication with the global IPoS² standard over an IPSec³ protocol, using an array including several specialized HX components. The design of the HX system includes the centralization of cryptographic functionality into a common cryptographic engine called the Hughes Crypto Kernel (HCK). The HCK is used by the following components of the HX systems for internal secure communications:

- HX Gateway: The core component of an HX System deployment is the HX Gateway which acts
 as the system master and includes the network management and dynamic bandwidth assignment
 manager. HX Gateways, also called the IP Gateways (IPGWs), are intended to be deployed in a
 Network Operations Center (NOC) where uplinks to the satellite and Internet infrastructure are
 available.
- HX280: The HX280 is a high-performance satellite router that enables carrier-grade broadband IP services with enhanced security and on-the-move (OTM) capabilities. The HX280 (Figure 2) is one of several models of broadband satellite routers within the HX System family.

Hughes Crypto Kernel Page 4 of 18

¹ IP – Internet Protocol

² IPoS – IP over Satellite

³ IPSec – IP Security



Figure 2 - HX280 Mesh/Star Broadband Router

HX280 routers are intended to be deployed in the field, acting as the local access points to the satellite communication system and, ultimately, the network infrastructure in a NOC.

• Dynamic Network Control Cluster (DNCC): The DNCC is a high-performance appliance that performs dynamic bandwidth allocation for communications between the HX280s and other HX System appliances. DNCCs are intended to be deployed in the NOC, providing signaling data to the deployed HX280s and the HX Gateway.

The HCK provides the following basic functionalities:

- Creation of dynamically-generated shared session keys using Internet Key Exchange (IKE)
- Establishment and teardown of IPSec tunnels between two or more hosts
- Advanced Encryption Standard (AES) 128- or 256-bit encryption on all data transfer within an IPsec tunnel
- Message authentication and integrity using Keyed-Hash Message Authentication Code (HMAC) with SHA⁴-256

The module provides cryptographic and secure communication services for other applications developed by Hughes as described above. In this document, those applications will be collectively referred as a host application. The Hughes Crypto Kernel is validated at the following FIPS 140-2 Section levels:

Table I - Security Level Per FIPS 140-2 Section

Section	Section Title	Level
I	Cryptographic Module Specification	I
2	Cryptographic Module Ports and Interfaces	I
3	Roles, Services, and Authentication	I
4	Finite State Model	I
5	Physical Security	I
6	Operational Environment	N/A
7	Cryptographic Key Management	I
8	EMI/EMC ⁵	I
9	Self-tests	I
10	Design Assurance	I
11	Mitigation of Other Attacks	N/A

⁴ SHA – Secure Hashing Algorithm

Hughes Crypto Kernel Page **5** of 18

⁵ EMI/EMC – Electromagnetic Interference / Electromagnetic Compatibility

Section	Section Title	Level
14	Cryptographic Module Security Policy	I

2.2 Module Specification

The Hughes Crypto Kernel is a firmware module with a multi-chip standalone embodiment. The overall security level of the module is 1. The physical cryptographic boundary of the Hughes Crypto Kernel is the appliance upon which it runs; however, the module is in the form of a shared library. The HCK has been evaluated and tested for use a custom-built Hughes appliance running VxWorks 5.4 OS.

The HCK comprises a single library file named "libhck.a". The library has separate constituent parts that include: IKE, IPSec, and Common Crypto Interface (CCI) components. The IKE and IPSec components implement a set of protocols developed by the IETF⁶ to support secure exchange of packets at the IP layer. The CCI component provides cryptographic functionalities, such as encryption and decryption, random number generation, hashing, and MACs⁷. The logical cryptographic boundary of the module is shown in Figure 3 and indicated with a teal-colored dotted line.

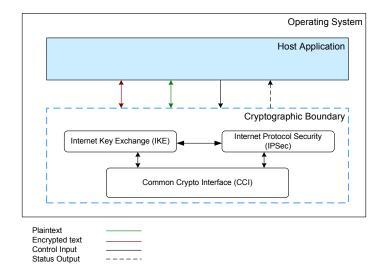


Figure 3 - Hughes Crypto Kernel Cryptographic Boundary

Libhck.a runs on a VxWorks operating system on a custom-built Hughes appliance. Figure 4 shows the block diagram of the appliance.

Hughes Crypto Kernel Page 6 of 18

⁶ IETF – Internet Engineering Task Force

⁷ MAC – Message Authentication Code

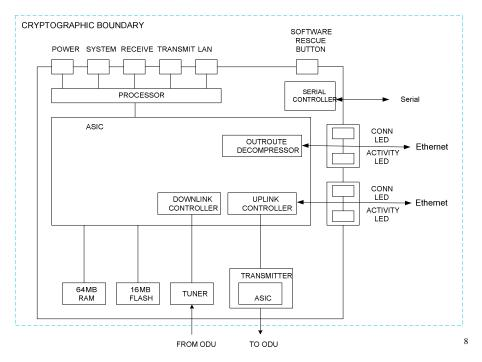


Figure 4 - Hughes Custom Hardware Block Diagram

2.3 Module Interfaces

The HCK implements distinct module interfaces in its firmware design. Physically, the module ports and interfaces considered to be those of the appliance that the firmware runs upon. However, the firmware communicates through an Application Programming Interface (API), which allows a host application to access the shared library. Both the APIs and the physical ports in interfaces can be categorized into following logical interfaces defined by FIPS 140-2:

- Data Input Interface
- Data Output Interface
- Control Input Interface
- Status Output Interface

These logical interfaces (as defined by FIPS 140-2) map to the platform's physical interfaces, as described in Table 2. All of these physical interfaces are separated into the logical interfaces required by FIPS 140-2 as described in the following table:

_

Hughes Crypto Kernel Page **7** of 18

⁸ ODU – Out-Door Unit

Table 2 - FIPS 140-2 Logical Interface Mappings

FIPS 140-2 Logical Interface	Physical Port/Interface	Hughes Crypto Kernel Port/Interface
Data Input Interface	Ethernet port, Satellite IN port, IOMHz IN port, serial port	Arguments for a function that takes the data to be used or processed by the module
Data Output Interface	Ethernet port, Satellite OUT port, I0MHz OUT port, serial port	Arguments for a function that specify where the result of the function is stored
Control Input Interface	Ethernet port, Satellite IN port, Rescue button port, power switch	Function arguments used to control the operation of the module
Status Output Interface	Ethernet port, Satellite OUT port, LEDs	Return values for function calls or function argument in 'hck_module_status_t' data structure
Power Interface	Power interface, 48V DC ⁹ power supply	Not Applicable

2.4 Roles and Services

There are two roles in the module (as required by FIPS 140-2) that operators may assume: a Crypto-Officer role and a User role.

2.4.1 Crypto-Officer Role

The Crypto-Officer (CO) role is responsible for initializing the module, zeroizing keys and CSPs¹⁰, perform self-tests, and monitoring status. Descriptions of the services available to the Crypto-Officer role are provided in the table below. Please note that the keys and CSPs listed in the table indicate the type of access required using the following notation:

- R Read access: The CSP may be read.
- W Write access: The CSP may be established, generated, modified, or zeroized.
- X Execute access: The CSP may be used within an Approved or Allowed security function or authentication mechanism.

Table 3 - Crypto-Officer Services

Service	Description	CSP and Type of Access
hck_init	Validates input parameters before performing power-on self-tests; Initializes configuration	Integrity Test Key – X PRNG seed key – W PRNG seed – W
hck_zeroize_csp		IKE Key Agreement key – W IPSec Traffic key – W IPSec MAC key – W

⁹ DC – Direct Current

Hughes Crypto Kernel Page 8 of 18

¹⁰ CSP – Critical Security Parameter

Service	Description	CSP and Type of Access
hck_shutdown	Shuts down all crypto functionality	None
hck_do_self_tests	Performs power-on self-tests	Integrity Test Key – X
hck_get_status	Retrieves the crypto-module status	None
hck_get_name_ver	Retrieves the module name and version number	None
hck_get_version	Retrieves the module's major and minor version numbers	None
hck_get_fips_mode	Determines whether or not FIPS mode has been enabled	None
hck_print_status	Prints module status variables and statistics to a display or log file	None
hck_update_parms	Sets configuration parameters based on module's current mode of operation	PRNG seed key – W PRNG seed – W

2.4.2 User Role

The User role establishes IKE/IPSec sessions and utilizes secure communication functionality provided by the module. Descriptions of the services available to the User role are provided in the table below. Type of access (R, W, or X) is defined in section 2.4.1 of this document.

Table 4 - User Services

Service	Description	CSP and Type of Access
hck_process_ike_event	Ensures that the crypto-module is active and validates input parameters before processing a received IKE packet or provides a timer event to the IKE state machine	Preshared key – R, W, X IPSec Traffic key – W IPSec MAC key – W IKE Key Agreement key – W PRNG seed key – W, X PRNG seed – W, X
hck_process_tx_pkt	Ensures that the crypto-module is active and validates input parameters before processing IPSec transmission packet	IPSec Traffic key – X IPSec MAC key – X PRNG seed key – W, X PRNG seed – W, X
hck_process_rx_pkt	Ensures that the crypto-module is active and validates input parameters before processing IPSec received packet	IPSec Traffic key – X IPSec MAC key – X PRNG seed key – W, X PRNG seed – W, X
hck_send_ike_msg	Ensures that the crypto-module is active and validates input parameters before invoking IKE transmit function	IKE Key Agreement key – R
HMAC_CTX_init	Initializes HMAC context	None

Hughes Crypto Kernel Page **9** of 18

2.5 Physical Security

Since this is a firmware module, the module relies on the target platform (a purpose-built Hughes appliance) to provide the mechanisms necessary to meet FIPS 140-2 physical security requirements. All components of the target platform are made of production-grade materials, and all integrated circuits are coated with commercial standard passivation.

The FIPS 140-2 test platform has been tested for and meets applicable Federal Communications Commission (FCC) Electromagnetic Interference and Electromagnetic Compatibility requirements for business use as defined in Subpart B of FCC Part 15.

2.6 Operational Environment

On a Hughes custom appliance, VxWorks 5.4 is a non-modifiable OS. Hence, the operational environment requirements do not apply to the firmware module.

2.7 Cryptographic Key Management

The module implements the FIPS-Approved algorithms listed in Table 5 below.

 Algorithm
 Certificate Number

 AES CBC¹¹ (128-, 256-bit key)
 1453

 SHA-1, SHA-256
 1316

 HMAC SHA-1, HMAC-SHA-256
 853

 DSA (Signature Verification, 1024-bit)
 463

 ANSI¹² X9.31 PRNG¹³ (AES-128)
 796

Table 5 - FIPS-Approved Algorithm Implementations

Additionally, the module utilizes the following non-FIPS-Approved algorithm implementations:

- MD5¹⁴ used in the IKE/IPSec protocol
- Diffie-Hellman key agreement (caveat: 1024-bit Diffie-Hellman key agreement protocol provides 80 bits of encryption strength)

Humb Eryp Massage Digest 5

¹¹ CBC- Cipher Block Chaining

¹² ANSI – American National Standard Institute

¹³ PRNG – Pseudo Random Number Generator

The module supports the critical security parameters (CSPs) listed below in Table 6.

Table 6 - List of Cryptographic Keys, Cryptographic Key Components, and CSPs

Кеу Туре	Generation / Input	Output	Storage	Zeroization	Use
Preshared key	Generated externally, enters the module in plaintext	Never exits the module	Resides in plaintext on volatile memory	Reboot or session termination	Generation of the IPSec Traffic key and Internal IKE authentication
Diffie-Hellman public key	Generated internally	Exits the module in plaintext	Plaintext in volatile memory	Reboot or session termination	Generation of IKE Key Agreement key
Diffie-Hellman private key	Generated internally	Never exits the module	Plaintext in volatile memory	Reboot or session termination	Generation of IKE Key Agreement key
IKE Key Agreement key	Generated during IKE negotiation	Never exits the module	Plaintext in volatile memory	Reboot, session termination, or by calling to 'hck_zeroize_csp' function	Exchanging shared secret during IKE
IPSec Traffic key	Generated during IKE negotiation	Never exits the module	Plaintext in volatile memory	Reboot, session termination, or by calling to 'hck_zeroize_csp' function	Encryption or decryption of IPSec ESP packets
IPSec MAC key	Generated during IKE negotiation	Never exits the module	Plaintext in volatile memory	Reboot, session termination, or by calling to 'hck_zeroize_csp' function	Authentication of IPSec ESP packets
PRNG seed	Generated externally, enters the module via application software	Never exits the module	Plaintext in volatile memory	Reboot, session termination	Random number generation

Кеу Туре	Generation / Input	Output	Storage	Zeroization	Use
PRNG seed key	Generated externally, enters the module via application software		Plaintext in volatile memory	Reboot, session termination	Random number generation
Integrity Test Key	Generated externally, hard-coded in module		Hard-coded	N/A	Verification of module integrity

2.8 Self-Tests

The HCK performs a set of self-tests upon power-up and conditionally as required in FIPS 140-2.

2.8.1 Power-Up Self-Tests

Power-up self tests are executed automatically when the module is loaded into memory space. If any one of the self-tests fails, the module enters an error state and prevents all cryptographic data processing and functionality. The Hughes Crypto Kernel performs the following power-up self-tests:

- Firmware integrity test using a DSA public key
- Known Answer Tests (KATs)
 - o AES 128-, 256-bit key CBC mode KAT (encryption and decryption)
 - SHA-1 and SHA-256 KATs
 - HMAC-SHA-1 and HMAC SHA-256 KATs
 - o ANSI X9.31 PRNG KAT

2.8.2 Conditional Self-Tests

The module performs a Continuous RNG Test (CRNGT) for the Approved PRNG to ensure that the 128-bit random result is not equivalent to the previous result.

2.8.3 Critical Functions Self-Tests

At the power-up, the module also tests for the following:

- Minimum available memory on the host device
- Operating system version

2.9 Mitigation of Other Attacks

This section is not applicable. The module does not claim to mitigate any additional attacks in its FIPS-Approved mode of operation.

Hughes Crypto Kernel Page 13 of 18



The Hughes Crypto Kernel meets Level 1 requirements for FIPS 140-2. The sections below describe how to place and keep the module in FIPS-Approved mode of operation. Section 3.1 below provides guidance to the Crypto-Officer for managing the module.

3.1 Secure Management

The Hughes Crypto Kernel is distributed by Hughes installed on a custom appliance as part of a single monolithic binary image containing the Hughes' HX system applications, and is <u>not</u> distributed as a separate binary. Thus, module operators are not required to perform any steps to ensure that the module is running in its FIPS-Approved mode of operation.

Host applications must first call the function hck_init() to load and initialize the module. This function call is the entry point to the module, and ensures that all necessary power-up self-tests are called. When properly initialized, the HCK will only operate in its defined FIPS-Approved mode of operation. Any use of the module without proper initialization will result in the module operating in a non-Approved manner.

The module implements a firmware integrity test that consists of a DSA signature computed over the image that comprises the module. During the power-up self-tests phase, the signature is verified over the stored HCK instance. If the stored signature is verified, then the test is passed. Otherwise, the test is failed and the module enters an error state where no cryptographic functionality is allowed.

3.1.1 Initialization

On a Hughes custom appliance, VxWorks 5.4 is a non-modifiable operating system, hence it does not require to be configured for single user mode. The module itself checks for the OS version on this platform at the startup.

3.1.2 Management

The Crypto-Officer should monitor the module's status regularly and make sure only the services listed in Table 3 and Table 4 are being used. If any irregular activity is noticed or the module is consistently reporting errors, then Hughes Network Systems customer support should be contacted.

3.1.3 Zeroization

The module does not persistently store any key or CSPs. All ephemeral keys used by the module are zeroized upon reboot, session termination, or if the Crypto-Officer calls the hck_zeroize_csp function.

3.2 User Guidance

Only the module's cryptographic functionalities are available to the User. Users are responsible to use only the services that are listed in Table 4. Although the User does not have any ability to modify the configuration of the module, they should report to the Crypto-Officer if any irregular activity is noticed.

Hughes Crypto Kernel Page 14 of 18

Hughes Crypto Kernel Page 15 of 18



Acronyms

This section lists acronyms used in the document in the following table.

Table 7 - Acronyms

Acronym	Definition		
AES	Advanced Encryption Standard		
ANSI	American National Standard Institute		
API	Application Programming Interface		
CBC Cipher Block Chaining			
CCI	Common Cryptographic Interface		
CMVP	Cryptographic Module Validation Program		
СО	Crypto-Officer		
CRNGT	Continuous Random Number Generator Test		
CSEC	Communications Security Establishment Canada		
CSP	Critical Security Parameter		
DC	Direct Current		
DNCC	Dynamic Network Control Cluster		
DSA	Digital Signature Algorithm		
EMC	Electromagnetic Compatibility		
EMI	Electromagnetic Interference		
FIPS Federal Information Processing Standard			
НСК	Hughes Crypto Kernel		
HMAC	(Keyed-) Hash Message Authentication Code		
IETF	Internet Engineering Task Force		
IKE	Internet Key Exchange		
IP	Internet Protocol		
IPGW	IP Gateway		
IPoS IP over Satellite			
IPsec IP Security			
KAT Known Answer Test			
LED Light Emitting Diode			
MAC	Message Authentication Code		
MD	Message Digest		
NIST	National Institute of Standards and Technology		
NOC	Network Operations Center		

Hughes Crypto Kernel Page 16 of 18

Acronym	Definition	
ODU	Out-Door Unit	
os	OS Operating System	
OTM On-The-Move		
PRNG Pseudo Random Number Generator		
RAM	RAM Random Access Memory	
SHA	SHA Secure Hash Algorithm	
VolP	Voice over IP	





10340 Democracy Lane, Suite 201 Fairfax, VA 22030 United States of America

> Phone: +1 (703) 267-6050 Email: <u>info@corsec.com</u> <u>http://www.corsec.com</u>