NETSCOUT.

NETSCOUT Systems Inc. NETSCOUT-FJA

Non-Proprietary FIPS 140-2 Cryptographic Module Security Policy

Version: 1.0.1 Date: 07/12/2021

NETSCOUT Systems, Inc. 310 Littleton Road Westford, MA 01886 USA http://www.netscout.com

1	Intro	oduction	4
	1.1	Logical and Physical Cryptographic Boundaries	6
	1.1.	1 Logical Cryptographic Boundary	6
	1.1.	2 Physical Boundary	6
	1.2	Modes of Operation	8
	1.3	Module Configuration	8
2	Cryp	ptographic Functionality	9
	2.1	Critical Security Parameters	14
	2.2	Public Keys	16
3	Role	es, Authentication and Services	16
	3.1	Assumption of Roles	16
	3.2	Services	16
4	Self	-tests	
5	Phy	sical Security Policy	21
6	Ope	erational Environment	21
	6.1	Use of External RNG	21
7	Miti	igation of Other Attacks Policy	21
8	Secu	urity Rules and Guidance	22
	8.1	Basic Enforcement	22
	8.2	Additional Enforcement with a Java SecurityManager	22
	8.3	Basic Guidance	22
	8.4	Enforcement and Guidance for GCM IVs	
	8.5	Enforcement and Guidance for use of the Approved PBKDF	23
9	Refe	erences and Definitions	23

List of Tables

Table 1 – Cryptographic Module Tested Environments	4
Table 2 – Security Level of Security Requirements	5
Table 3 – FIPS 140-2 Logical Interfaces	8
Table 4 – Available Java Permissions	8
Table 5 – Approved and CAVP Validated Cryptographic Functions	
Table 6 – Approved Cryptographic Functions Tested with Vendor Affirmation	
Table 7 – Non-Approved but Allowed Cryptographic Functions	
Table 8 – Non-Approved Cryptographic Functions for use in non-FIPS mode only	
Table 9 – Critical Security Parameters (CSPs)	
Table 10 – Public Keys	
Table 11 – Roles Description	16
Table 12 – Services	
Table 13 – CSP Access Rights within Services	
Table 14 – Power Up Self-tests	
Table 15 – Conditional Self-tests	
Table 16 – References	
Table 17 – Acronyms and Definitions	

List of Figures

Figure 1 – Block Diagram of the Software for the NETSCOUT-FJA	. 6
Figure 2 – Block Diagram of the Physical Components of a typical GPC	. 7

1 Introduction

This document defines the Security Policy for the NETSCOUT Systems Inc. cryptographic module (NETSCOUT-FJA), hereafter denoted as the Module. The Module is a cryptographic library and meets FIPS 140-2 overall Level 1 requirements. The SW version is 1.0.1.

The cryptographic module was tested on the following operational environment on the general purpose computer (GPC) platforms detailed in Table 1.

Operational Environments				
GPC Platform	CPU Family	<u>OS</u>	Java SE Runtime Environment	
NetScout PowerEdge R730	PowerEdge Intel Xeon Processor Linux 3.10 E5-2697 v3	Linux 3.10	Java SE Runtime Environment v8 (1.8.0), single-user mode	
NetScout PowerEdge R740	Intel Xeon Processor Silver 4110	Linux 3.10	Java SE Runtime Environment v8 (1.8.0), single-user mode	

Table 1 – Cryptographic Module Tested Environments

As per FIPS 140-2 Implementation Guidance G.5, the cryptographic module will remain compliant with the FIPS 140-2 validation when operating on any general purpose computer (GPC) provided that:

- 1) No source code has been modified.
- 2) The GPC uses the specified single-user platform, or another compatible single-user platform such as one of the Java SE Runtime Environments listed on any of the following:

HP-UX Linux Centos Linux Debian Linux Oracle RHC Linux Oracle UEK Linux SUSE Linux Ubuntu Mac OS X Microsoft Windows Microsoft Windows Server Microsoft Windows XP Photon OS Solaris

For the avoidance of doubt, it is hereby stated that the CMVP makes no statement as to the correct operation of the module or the security strengths of the generated keys when so ported if the specific operational environment is not listed on the validation certificate.

The Module is intended for use by US Federal agencies and other markets that require a FIPS 140-2 validated Cryptographic Library. The Module is a software-only embodiment; the cryptographic boundary is the Java Archive (JAR) file, *bc-fips-1.0.1.jar* (/*system/framework/stripycastle.jar* on the Android ports).

The FIPS 140-2 security levels for the Module are given in Table 2 as follows:

Security Requirement	Security Level
Cryptographic Module Specification	1
Cryptographic Module Ports and Interfaces	1
Roles, Services, and Authentication	1
Finite State Model	1
Physical Security	N/A
Operational Environment	1
Cryptographic Key Management	1
EMI/EMC	1
Self-Tests	1
Design Assurance	1
Mitigation of Other Attacks	1

Table 2 – Security Level of Security Requirements

1.1 Logical and Physical CryptographicBoundaries

1.1.1 Logical Cryptographic Boundary

The executable for the module is: *bc-fips-1.0.1.jar* (/*system/framework/stripycastle.jar* on the Android ports). This module is the only software component within the Logical Cryptographic Boundary and the only software component that carries out cryptographic functions covered by FIPS 140-2. Figure 1 shows the logical relationship of the cryptographic module to the other software and hardware components of the computer. The BC classes are executed on the Java Virtual Machine (JVM) using the classes of the Java Runtime Environment (JRE). The JVM is the interface to the computer's Operating System (OS) that is the interface to the various physical components of the computer.

The physical components of the computer are discussed further in Section 6. Abbreviations introduced in Figure 1 that describe physical components are: Central Processing Unit (CPU), Dynamic Random Access Memory (DRAM) and Input Output (I/O).

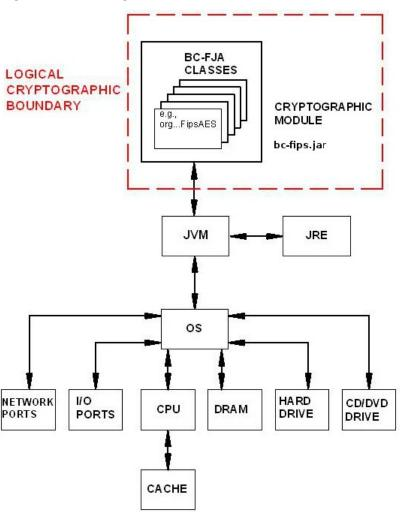


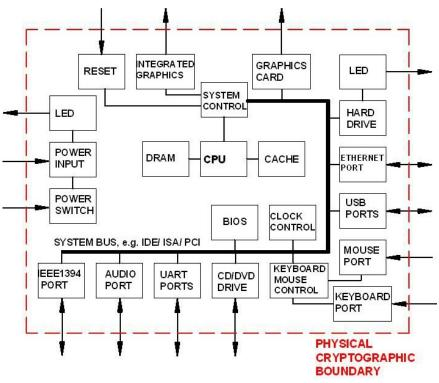
Figure 1 – Block Diagram of the Software for the NETSCOUT-FJA.


1.1.2 Physical Boundary

The module runs on a General Purpose Computer (GPC). The Physical Cryptographic Boundary for the module is the case of that computer. Figure 2 shows a block diagram of the physical components of a typical GPC and the ports or interfaces across the Physical Cryptographic Boundary. All the physical components are

standard electronic components: there are not any custom integrated circuits or components dedicated to FIPS 140-2 related functions.

Abbreviations introduced in Figure 2 are: Basic I/O System (BIOS), Integrated Device Electronics (IDE), Institute of Electrical and Electronic Engineers (IEEE), Instruction Set Architecture (ISA), Peripheral Component Interconnect (PCI), Universal Asynchronous Receiver/Transmitter (UART) and Universal Serial Bus (USB). Input or output ports are designated by arrows with single heads, while I/O ports are indicated by bidirectional arrows.





For FIPS 140-2 purposes, the module is defined as a "multi-chip standalone module", therefore, the module's physical ports or interfaces are defined as those for the hardware of the GPC. These physical ports are separated into the logical interfaces defined by FIPS 140-2, as shown in Table 3.

The module is a software module only, and, therefore, control of the physical ports is outside of the module's scope. The module does provide a set of logical interfaces which are mapped to the following FIPS 140-2 defined logical interfaces: data input, data output, control input, status output, and power. When the module performs self-tests, is in an error state, is generating keys, or performing zeroization, the module prevents all output on the logical data output interface as only the thread performing the operation has access to the data. The module is single-threaded, and in an error state, the module does not return any output data, only an error value.

The mapping of the FIPS 140-2 logical interfaces to the module is described in table 3.

Interface	Module Equivalent
Data Input	API input parameters – plaintext and/or ciphertext data.
Data Output API output parameters and return values – plaintext and/or of	
Control Input	API method calls – method calls, or input parameters, that specify commands and/or control data used to control the operation of the module.
Status Output	API output parameters and return/error codes that provide status information used to indicate the state of the module.
Power	Start up/Shutdown of a process containing the module.

Table 3 – FIPS 140-2 Logical Interfaces

1.2 Modes of Operation

There will be two modes of operation: Approved and Non-approved. The module will be in FIPS-approved mode when the appropriate factory is called. To verify that a module is in the Approved Mode of operation, the user can call a FIPS-approved mode status method (CryptoServicesRegisrar.isInApprovedOnlyMode()). If the module configured to allow approved and non-approved mode operation, а call is to CryptoServicesRegistrar.setApprovedMode(true) will switch the current thread of user control into approved mode.

In FIPS-approved mode, the module will not provide non-approved algorithms, therefore, exceptions will be called if the user tries to access non-approved algorithms in the Approved Mode.

1.3 Module Configuration

In default operation the module will start with both approved and non-approved mode enabled.

If the module detects that the system property *org.bouncycastle.fips.approved_only* is set to *true* the module will start in approved mode and non-approved mode functionality will not be available.

If the underlying JVM is running with a Java Security Manager installed the module will be running in approved mode with secret and private key export disabled.

Use of the module with a Java Security manager requires the setting of some basic permissions to allow the module HMAC-SHA-256 software integrity test to take place as well as to allow the module itself to examine secret and private keys. The basic permissions required for the module to operate correctly with a Java Security manager are indicated by a Y in the **Req** column of Table 4.

Permission	Settings	Req	Usage	
RuntimePermission	"getProtectionDomain"	Y	Allows checksum to be carried out on jar.	
RuntimePermission	"accessDeclaredMembers"	Y	Allows use of reflection API within the provider.	
PropertyPermission	"java.runtime.name", "read"	N	Only if configuration properties are used.	

Table 4 – Available Java Permissions

SecurityPermission	"putProviderProperty.BCFIPS"	N	Only if provider installed during execution.
CryptoServicesPermission	"unapprovedModeEnabled"	N	Only if unapproved mode algorithms required.
CryptoServicesPermission	"changeToApprovedModeEnabled"	N	Only if threads allowed to change modes.
CryptoServicesPermission	"exportSecretKey"	N	To allow export of secret keys only.
CryptoServicesPermission	"exportPrivateKey"	N	To allow export of private keys only.
CryptoServicesPermission	"exportKeys"	Y	Required to be applied for the module itself. Optional for any other codebase.
CryptoServicesPermission	"tlsNullDigestEnabled"	N	Only required for TLS digest calculations.
CryptoServicesPermission	"tlsPKCS15KeyWrapEnabled"	N	Only required if TLS is used with RSA encryption.
CryptoServicesPermission	"tlsAlgorithmsEnabled"	N	Enables both NullDigest and PKCS15KeyWrap.
CryptoServicesPermission	"defaultRandomConfig"	N	Allows setting of default SecureRandom.
CryptoServicesPermission	"threadLocalConfig"	Ν	Required to set a thread local property in the CryptoServicesRegistrar
CryptoServicesPermission	"globalConfig"	N	Required to set a global property in the CryptoServicesRegistrar.

2 Cryptographic Functionality

The Module implements the FIPS Approved and Non-Approved but Allowed cryptographic functions listed in Table 5 to Table 7, below.

Table 5 – Approved and CAVP Validated Cryptographic Functions

Algorithm	Description	Cert #
AES	[FIPS 197, SP 800-38A] Functions: Encryption, Decryption Modes: ECB, CBC, OFB, CFB8, CFB128, CTR Key sizes: 128, 192, 256 bits	4759
AES-CBC Ciphertext Stealing (CS)	[Addendum to SP 800-38A, Oct 2010] Functions: Encryption, Decryption Modes: CBC-CS1, CBC-CS2, CBC-CS3 Key sizes: 128, 192, 256 bits	Based on 4759
ССМ	[SP 800-38C] Functions: Generation, Authentication Key sizes: 128, 192, 256 bits	4759
CMAC	[SP 800-38B] Functions: Generation, Authentication Key sizes: AES with 128, 192, 256 bits and Triple-DES with 2-key ^{1,2} , 3-key	4759 (AES), 2529 (Triple- DES)
GCM/GMAC ³	[SP 800-38D] Functions: Generation, Authentication Key sizes: 128, 192, 256 bits	4759
DRBG	[SP 800-90A] Functions: Hash DRBG, HMAC DRBG, CTR DRBG Security Strengths: 112, 128, 192, and 256 bits	1636
DSA ⁴	[FIPS 186-4] Functions: PQG Generation, PQG Verification, Key Pair Generation, Signature Generation, Signature Verification Key sizes: 1024, 2048, 3072 bits (1024 only for SigVer)	1279
ECDSA	 [FIPS 186-4] Functions: Signature Generation Component, Public Key Generation, Signature Generation, Signature Verification, Public Key Validation Curves/Key sizes: P-192*, P-224, P-256, P-384, P-521, K-163*, K-233, K-283, K-409, K-571, B-163*, B-233, B-283, B-409, B-571 * Curves only used for Signature Verification and Public Key Validation 	1191, 1400 (CVL)

¹2²0 block limit is enforced by module

² In approved mode of operation, the use of 2-key Triple-DES to generate MACs for anything other than verification purposes is non-compliant.

³ GCM with an internally generated IV, see section 8.3 concerning external IVs. IV generation is compliant with IG A.5.

⁴DSA signature generation with SHA-1 is only for use with protocols.

Algorithm	Description	Cert #
HMAC	[FIPS 198-1] Functions: Generation, Authentication SHA sizes: SHA-1, SHA-224, SHA-256, SHA-384, SHA-512, SHA- 512/224, SHA-512/256	3170
KAS⁵	[SP 800-56A-rev2] Parameter sets/Key sizes: FB, FC, EB, EC, ED, EE	135
KAS Component	[SP 800-56A-rev2] Function: ECC-CDH Primitive Parameter sets/Key sizes: EB, EC, ED, EE	1399 (CVL)
KDF, Existing Application- Specific ⁶	[SP 800-135] Functions: TLS v1.0/1.1 KDF, TLS 1.2 KDF, SSH KDF, X9.63 KDF, IKEv2 KDF, SRTP KDF.	1398 (CVL)
KBKDF, using Pseudorandom Functions ⁷	[SP 800-108] Modes: Counter Mode, Feedback Mode, Double-Pipeline Iteration Mode Functions: CMAC-based KBKDF with AES, 2-key Triple-DES, 3-key Triple-DES or HMAC-based KBKDF with SHA-1, SHA-224, SHA-256, SHA-384, SHA-512	153
Key Wrapping Using Block Ciphers ⁸	[SP 800-38F] Modes: AES KW, KWP Key sizes: 128, 192, 256 bits (provides between 128 and 256 bits of strength) [SP 800-38F]	4759 (AES) 2529 (Triple-
	Mode: Triple-DES TKW Key size: 3-key (provides 112 bits of strength)	DES)
RSA	 [FIPS 186-4, FIPS 186-2, ANSI X9.31-1998 and PKCS #1 v2.1 (PSS and PKCS1.5)] Functions: Key Pair Generation, Signature Generation, Signature Verification, Component Test Key sizes: 2048, 3072 bits (1024, 1536, 4096 only for SigVer) 	2602, 1401 (CVL) 1402 (CVL)

⁵ Keys are not established directly into the module using the key agreement algorithms.

⁶These protocols have not been reviewed or tested by the CAVP and CMVP.

⁷ Note: CAVP testing is not provided for use of the PRFs SHA-512/224 and SHA-512/256. These must not be used in approved mode.

⁸ Keys are not established directly into the module using key unwrapping.

Algorithm	Description	Cert #
SHS	[FIPS 180-4],	3901
	Functions: Digital Signature Generation, Digital Signature Verification, non-Digital Signature Applications	
	SHA sizes: SHA-1, SHA-224, SHA-256, SHA-384, SHA-512, SHA- 512/224, SHA-512/256	
SHA-3, SHAKE	[FIPS 202]	38
	SHA3-224, SHA3-256, SHA3-384, SHA3-512, SHAKE128, SHAKE256	
Triple-DES (Triple-	[SP 800-67]	2529
DES)	Functions: Encryption, Decryption	
	Modes: TECB, TCBC, TCFB64, TCFB8, TOFB, CTR	
	Key sizes: 2-key (Decryption only) ⁹ , 3-key10	

Table 6 – Approved Cryptographic Functions Tested with Vendor Affirmation

Algorithm	Description	IG Ref.
CKG using output	[SP 800-133]	Vendor
from DRBG	Section 6.1 (Asymmetric from DRBG)	Affirmed IG
	Section 7.1 (Symmetric from DRBG)	G.13
	Using DRBG 1636	
KAS11 using SHA-	[SP 800-56A-rev2]	Vendor
512/224 or SHA-	Parameter sets/Key sizes: FB, FC, EB, EC, ED, EE ¹²	Affirmed IG A.3
512/256	Using CVL 1399	
KDF, Password-	[SP 800-132]	Vendor
Based	Options: PBKDF with Option 1a	Affirmed IG D.6
	Functions: HMAC-based KDF using SHA-1, SHA-224, SHA-256, SHA-384, SHA-512	
	Using HMAC 3170	
Key Wrapping ¹⁰	[SP 800-56B]	Vendor
Using RSA	RSA-KEMS-KWS with, and without, key confirmation.	Affirmed IG D.4
	Key sizes: 2048, 3072 bits	
Key Transport ¹⁰	[SP 800-56B]	Vendor
Using RSA	RSA-OAEP with, and without, key confirmation.	Affirmed IG D.4
	Key sizes: 2048, 3072 bits	

⁹2^20 block limit is enforced by the module, 2-key encryption is disabled.

¹⁰ 3-key Triple-DES encryption must not be used for more than 2^32 blocks for any given key.

¹¹Keys are not directly established into the module using key agreement or transport techniques.

¹² Note: HMAC SHA-512/224 must not be used with EE.

Algorithm	Description
Non-SP 800-56A- rev2 Compliant DH	[IG D.8] Diffie-Hellman 2048-bit key agreement primitive for use with system-level key establishment; not used by the module to establish keys within the module (CVL Cert #1398, key agreement; key establishment methodology provides 112 bits of encryption strength)
Non-SP 800-56B compliant RSA Key Transport	[IG D.9] RSA May be used by a calling application as part of a key encapsulation scheme. Key sizes: 2048 and 3072 bits
MD5 within TLS	[IG D.2]

Table 7 – Non-Approved but Allowed Cryptographic Functions

Table 8 – Non-Approved Cryptographic Functions for use in non-FIPS mode only.

AES (non-compliant ¹³)	KBKDF using SHA-512/224 or SHA-512/256
ARC4 (RC4)	(non-compliant)
Blowfish	MD5
Camellia	OpenSSL PBKDF (non-compliant)
CAST5	PKCS#12 PBKDF (non-compliant)
DES	PKCS#5 Scheme 1 PBKDF (non-compliant)
Diffie-Hellman KAS (non-compliant ¹⁴)	PRNG X9.31
DSA (non-compliant ¹⁵)	RC2
DSTU4145	RIPEMD128
ECDSA (non-compliant ¹⁶)	RIPEMD160
ElGamal	RIPEMD256
GOST28147	RIPEMD320
GOST3410-1994	RSA (non-compliant ¹⁷)
GOST3410-2001	RSA KTS (non-compliant ¹⁸)
L	

¹³ Support for additional modes of operation.

¹⁴ Support for additional key sizes and the establishment of keys of less than 112 bits of security strength.

¹⁵ Deterministic signature calculation, support for additional digests, and key sizes.

¹⁶ Deterministic signature calculation, support for additional digests, and key sizes.

¹⁷ Support for additional digests and signature formats, PKCS#1 1.5 key wrapping, support for additional key sizes.

¹⁸ Support for additional key sizes and the establishment of keys of less than 112 bits of security strength.

GOST3411	SCrypt
HMAC-GOST3411	SEED
HMAC-MD5	Serpent
HMAC-RIPEMD128	SipHash
HMAC-RIPEMD160	SHACAL-2
HMAC-RIPEMD256	TIGER
HMAC-RIPEMD320	Triple-DES (non-compliant ¹⁹)
HMAC-TIGER	Twofish
HMAC-WHIRLPOOL	WHIRLPOOL
IDEA	

2.1 Critical Security Parameters

All CSPs used by the Module are described in this section in Table 9. All usage of these CSPs by the Module (including all CSP lifecycle states) is described in the services detailed in Section 3.2.

CSP	Description / Usage
AES Encryption Key	[FIPS-197, SP 800-56C, SP 800-38D, Addendum to SP 800-38A] AES (128/192/256) encrypt key ²⁰
AES Decryption Key	[FIPS-197, SP 800-56C, SP 800-38D, Addendum to SP 800-38A] AES (128/192/256) decrypt key
AES Authentication Key	[FIPS-197] AES (128/192/256) CMAC/GMAC key
AES Wrapping Key	[SP 800-38F] AES (128/192/256) key wrapping key
DH Agreement key	[SP 800-56A-rev2] Diffie-Hellman (>= 2048) private key agreement key
DRBG(CTR AES)	V (128 bits) and AES key (128/192/256), entropy input (length dependent on security strength)
DRBG(CTR Triple-DES)	V (64 bits) and Triple-DES key (192), entropy input (length dependent on security strength)
DRBG(Hash)	V (440/888 bits) and C (440/888 bits), entropy input (length dependent on security strength)
DRBG(HMAC)	V (160/224/256/384/512 bits) and Key (160/224/256/384/512 bits), entropy input (length dependent on security strength)
DSA Signing Key	[FIPS 186-4] DSA (2048/3072) signature generation key

Table 9 – Critical Security Parameters (CSPs)

¹⁹ Support for additional modes of operation.

²⁰ The AES-GCM key and IV is generated randomly per IG A.5, and the Initialization Vector (IV) is a minimum of 96 bits. In the event module power is lost and restored, the consuming application must ensure that any of its AES-GCM keys used for encryption or decryption are re-distributed.

CSP	Description / Usage
EC Agreement Key	[SP 800-56A-rev2] EC (All NIST defined B, K, and P curves >= 224 bits) private key agreement key
EC Signing Key	[FIPS 186-4] ECDSA (All NIST defined B, K, and P curves >= 224 bits) signature generation key.
HMAC Authentication Key	[FIPS 198-1] Keyed-Hash key (SHA-1, SHA-2). Key size determined by security strength required (>= 112 bits)
IKEv2 Derivation Function Secret Value	[SP 800-135] Secret value used in construction of key for the specified IKEv2 PRF.
PBKDF Secret Value	[SP 800-132] Secret value used in construction of Keyed-Hash key for the specified PRF.
RSA Signing Key	[FIPS 186-4] RSA (>= 2048) signature generation key
RSA Key Transport Key	[SP 800-56B] RSA (>=2048) key transport (decryption) key
SP 800-56A-rev2 Concatenation Derivation Function	[SP 800-56A-rev2] Secret value used in construction of key for underlying PRF.
SP 800-108 KDF Secret Value	[SP 800-108] Secret value used in construction of key for the specified PRF.
SRTP Derivation Function Secret Value	[SP 800-135] Secret value used in construction of key for the specified SRTP PRF.
SSH Derivation Function Secret Value	[SP 800-135] Secret value used in construction of key for the specified SSH PRF.
TLS KDF Secret Value	[SP 800-135] Secret value used in construction of Keyed-Hash key for the specified TLS PRF.
Triple-DES Authentication Key	[SP 800-67] Triple-DES (128/192) CMAC key
Triple-DES Encryption Key	[SP 800-67] Triple-DES (192) encryption key
Triple-DES Decryption Key	[SP 800-67] Triple-DES (128/192) decryption key
Triple-DES Wrapping Key	[SP 800-38F] Triple-DES (192 bits) key wrapping/unwrapping key, (128 unwrapping only).
X9.63 KDF Secret Value	[SP 800-135] Secret value used in construction of Keyed-Hash key for the specified X9.63 PRF.

CSP	Description / Usage
DH Agreement Key	[SP 800-56A-rev2] Diffie-Hellman (>= 2048) public key agreement key
DSA Verification Key	[FIPS 186-4] DSA (1024/2048/3072) signature verification key
EC Agreement Key	[SP 800-56A-rev2] EC (All NIST defined B, K, and P curves) public key agreement key
EC Verification Key	[FIPS 186-4] ECDSA (All NIST defined B, K, and P curves) signature verification key
RSA Key Transport Key	[SP 800-56B] RSA (>=2048) key transport (encryption) key.
RSA Verification Key	[FIPS 186-4] RSA (>= 1024) signature verification key

Table 10 – Public Keys

3 Roles, Authentication and Services

3.1 Assumption of Roles

The module supports two distinct operator roles, User and Cryptographic Officer (CO). The cryptographic module implicitly maps the two roles to the services. A user is considered the owner of the thread that instantiates the module and, therefore, only one concurrent user is allowed.

Table 11 lists all operator roles supported by the module. The module does not support a maintenance role and/or bypass capability. The module does not support authentication.

Role ID	Role Description	Authentication Type
СО	Cryptographic Officer – Powers on and off the module.	N/A – Authentication not required for Level 1
User	User – The user of the complete API.	N/A – Authentication not required for Level 1

Table 11 – Roles Description

3.2 Services

All services implemented by the Module are listed in Table 12 below and Table 13 describes all usage of CSPs by the service.

Table 12 lists the services. The second column provides a description of each service and availability to the Cryptographic Officer and User, in columns 3 and 4, respectively.

Service	Description	со	U
Initialize Module and Run Self-Tests on Demand	The JRE will call the static constructor for self-tests on module initialization.	х	
Show Status	A user can call <i>FipsStatus.IsReady()</i> at any time to determine if the module is ready. CryptoServicesRegistrar. <i>IsInApprovedOnlyMode()</i> can be called to determine the FIPS mode of operation.		х
Zeroize / Power-off	The module uses the JVM garbage collector on thread termination.		Х
Data Encryption	Used to encrypt data.		Х
Data Decryption	Used to decrypt data.		Х
MAC Calculation	Used to calculate data integrity codes with CMAC.		Х
Signature Authentication	Used to generate signatures (DSA, ECDSA, RSA).		Х
Signature Verification	Used to verify digital signatures.		Х
DRBG (SP800-90A) output	Used for random number, IV and key generation.		Х
Message Hashing	Used to generate a SHA-1, SHA-2, or SHA-3 message digest, SHAKE output.		х
Keyed Message Hashing	Used to calculate data integrity codes with HMAC.		Х
TLS Key Derivation Function	(secret input) (outputs secret) Used to calculate a value suitable to be used for a master secret in TLS from a pre-master secret and additional input.		x
SP 800-108 KDF	(secret input) (outputs secret) Used to calculate a value suitable to be used for a secret key from an input secret and additional input.		х
SSH Derivation Function	(secret input) (outputs secret) Used to calculate a value suitable to be used for a secret key from an input secret and additional input.		х
X9.63 Derivation Function	(secret input) (outputs secret) Used to calculate a value suitable to be used for a secret key from an input secret and additional input.		х
SP 800-56A-rev2 Concatenation Derivation Function	(secret input) (outputs secret) Used to calculate a value suitable to be used for a secret key from an input secret and additional input.		x
IKEv2 Derivation Function	(secret input) (outputs secret) Used to calculate a value suitable to be used for a secret key from an input secret and additional input.		х
SRTP Derivation Function	(secret input) (outputs secret) Used to calculate a value suitable to be used for a secret key from an input secret and additional input.		х
PBKDF	(secret input) (outputs secret) Used to generate a key using an encoding of a password and an additional function such as a message hash.		x
Key Agreement Schemes	Used to calculate key agreement values (SP 800-56A, Diffie- Hellman).		х

Service	Description	со	U
Key Wrapping	Used to encrypt a key value. (RSA, AES, Triple-DES)		Х
Key Unwrapping	Used to decrypt a key value. (RSA, AES, Triple-DES)		Х
NDRNG Callback	Gathers entropy in a passive manner from a user-provided function		Х
Utility	Miscellaneous utility functions, does not access CSPs		Х

Note: The module services are the same in the approved and non-approved modes of operation. The only difference is the function(s) used (approved/allowed or non-approved/non-allowed).

Services in the module are accessed via the public APIs of the Jar file. The ability of a thread to invoke nonapproved services depends on whether it has been registered with the module as approved mode only. In approved only mode no non-approved services are accessible. In the presence of a Java SecurityManager approved mode services specific to a context, such as DSA and ECDSA for use in TLS, require specific permissions to be configured in the JVM configuration by the Cryptographic Officer or User.

In the absence of a Java SecurityManager specific services related to protocols such as TLS are available, however must only be used in relation to those protocols.

Table 13 defines the relationship between access to CSPs and the different module services. The modes of access shown in the table are defined as:

- G = Generate: The module generates the CSP.
- R = Read: The module reads the CSP. The read access is typically performed before the module uses the CSP.
- E = Execute: The module executes using the CSP.
- W = Write: The module writes the CSP. The write access is typically performed after a CSP is imported into the module, when the module generates a CSP, or when the module overwrites an existing CSP.
- Z = Zeroize: The module zeroizes the CSP.

		CSPs									
Service	AES Keys	DH Keys	DRBG Keys	DSA Keys	EC Agreement Key	ECDSA Key	HMAC Keys	KDF Secret Values	RSA Keys	Triple-DES Keys	
Initialize Module and Run Self-											
Tests on Demand											
Show Status											
Zeroize / Power-off	Z	Z	Z	Z	Z	Z	Z	Z	Z	Z	
Data Encryption	R									R	
Data Decryption	R									R	
MAC Calculation	R						R			R	

Table 13 – CSP Access Rights within Services

Public Material – May be reproduced only in its original entirety (without revision).

Copyright NETSCOUT Systems Inc. 2021 Version 1.0.1

	CSPs										
Service	AES Keys	DH Keys	DRBG Keys	DSA Keys	EC Agreement Key	ECDSA Key	HMAC Keys	KDF Secret Values	RSA Keys	Triple-DES Keys	
Signature Authentication				R		R			R		
Signature Verification				R		R			R		
DRBG (SP800-90A) output	G	G	G,R	G	G	G	G		G	G	
Message Hashing											
Keyed Message Hashing							R				
TLS Key Derivation Function								R			
SP 800-108 KDF								R			
SSH Derivation Function								R			
X9.63 Derivation Function								R			
SP 800-56A-rev2 Concatenation Derivation Function								R			
IKEv2 Derivation Function								R			
SRTP Derivation Function								R			
PBKDF							G,R				
Key Agreement Schemes	G	R			R		R		R	G	
Key Wrapping/Transport (RSA, AES, Triple-DES)	R						R		R	R	
Key Unwrapping (RSA, AES, Triple-DES)	R						R		R	R	
NDRNG Callback			G								
Utility											

4 Self-tests

Each time the module is powered up, it tests that the cryptographic algorithms still operate correctly and that sensitive data have not been damaged. Power-up self-tests are available on demand by power cycling the module.

On power-up or reset, the module performs the self-tests that are described in Table 14 below. All KATs must be completed successfully prior to any other use of cryptography by the Module. If one of the KATs fails, the module enters the Self-Test Failure error state. The module will output a detailed error message when *FipsStatus.isReady()* is called. The error state can only be cleared by reloading the module and calling *FipsStatus.isReady()* again to confirm successful completion of the KATs.

Table 14 – Power Up Self-tests

Test Target	Description
Software Integrity	HMAC-SHA256
AES	KATs: Encryption, Decryption
	Modes: ECB
	Key sizes: 128 bits
ССМ	KATs: Generation, Verification
	Key sizes: 128 bits
AES-CMAC	KATs: Generation, Verification
	Key sizes: AES with 128 bits
FFC KAS	KATs: Per IG 9.6 – Primitive "Z" Computation
	Parameter Sets/Key sizes: FB
DRBG	KATs: HASH_DRBG, HMAC_DRBG, CTR_DRBG
	Security Strengths: 256 bits
DSA	KAT: Signature Generation, Signature Verification
	Key sizes: 2048 bits
ECDSA	KAT: Signature Generation, Signature Verification
	Curves/Key sizes: P-256
GCM/GMAC	KATs: Generation, Verification
	Key sizes: 128 bits
HMAC	KATs: Generation, Verification
	SHA sizes: SHA-1, SHA-224, SHA-256, SHA-384, SHA-512, SHA-512/224, SHA-512/256
KAS	KATs: Per IG 9.6 – Primitive "Z" Computation
	Parameter Sets/Key sizes: FB
RSA	KATs: Signature Generation, Signature Verification
	Key sizes: 2048 bits
SHS	KATs: Output Verification
	SHA sizes: SHA-1, SHA-224, SHA-256, SHA-384, SHA-512, SHA-512/224, SHA-512/256,
	SHA3-224, SHA3-256, SHA3-384, SHA3-512
Triple-DES	KATs: Encryption, Decryption
	Mode: TECB
	Key sizes: 3-Key
Triple-DES-CMAC	KATs: Generation, Verification
	Key sizes: 3-Key
Extendable-Output	KATs: Output Verification
functions (XOF)	XOFs: SHAKE128, SHAKE256
Key Wrapping	KATs: SP 800-56B specific KATs per IG D.4
Using RSA	Key sizes: 2048 bits
Key Transport	KATs: SP 800-56B specific KATs per IG D.4
Using RSA	Key sizes: 2048 bits

Table 15 – Conditional Self-tests

Test Target	Description
NDRNG	NDRNG Continuous Test performed when a random value is requested from the NDRNG.
DH	DH Pairwise Consistency Test performed on every DH key pair generation.

Test Target	Description
DRBG	DRBG Continuous Test performed when a random value is requested from the DRBG.
DSA	DSA Pairwise Consistency Test performed on every DSA key pair generation.
ECDSA	ECDSA Pairwise Consistency Test performed on every EC key pair generation.
RSA	RSA Pairwise Consistency Test performed on every RSA key pair generation.
DRBG Health Checks	Performed conditionally on DRBG, per SP 800-90A Section 11.3. Required per IG C.1.
SP 800-56A Assurances	Performed conditionally per SP 800-56A Sections 5.5.2, 5.6.2, and/or 5.6.3. Required per IG 9.6.

5 Physical Security Policy

The module is a software-only module and does not have physical security mechanisms.

6 Operational Environment

The module operates in a modifiable operational environment under the FIPS 140-2 definitions.

The module runs on a GPC running one of the operating systems specified in the approved operational environment list. Each approved operating system manages processes and threads in a logically separated manner. The Module's user is considered the owner of the calling application that instantiates the Module within the process space of the Java Virtual Machine.

The module optionally uses the Java Security Manager and starts in FIPS-approved mode by default when used with the Java Security Manager. When the module is not used within the context of the Java Security Manager, it will start by default in the non-FIPS-approved mode.

6.1 Use of External RNG

The module makes use of the JVM's configured SecureRandom entropy source to provide entropy when required. The module will request entropy as appropriate to the security strength and seeding configuration for the DRBG that is using it. In approved mode the minimum amount of entropy that would be requested is 112 bits with a larger minimum being set if the security strength of the operation requires it. The module will wait until the *SecureRandom.generateSeed()* returns the requested amount of entropy, blocking if necessary.

7 Mitigation of Other Attacks Policy

- The Module implements basic protections to mitigate against timing-based attacks against its internal implementations. There are two countermeasures used.
- The first is Constant Time Comparisons, which protect the digest and integrity algorithms by strictly avoiding "fast fail" comparison of MACs, signatures, and digests so the time taken to compare a MAC, signature, or digest is constant regardless of whether the comparison passes or fails.
- The second is made up of Numeric Blinding and decryption/signing verification which both protect the RSA algorithm.
- Numeric Blinding prevents timing attacks against RSA decryption and signing by providing a random input into the operation which is subsequently eliminated when the result is produced. The random input makes it impossible for a third party observing the private key operation to attempt a timing attack on the operation as they do not have knowledge of the random input and consequently the time taken for the operation tells them nothing about the private value of the RSA key.

Decryption/signing verification is carried out by calculating a primitive encryption or signature verification operation after a corresponding decryption or signing operation before the result of the decryption or signing operation is returned. The purpose of this is to protect against Lenstra's CRT attack by verifying the correctness the private key calculations involved. Lenstra's CRT attack takes advantage of undetected errors in the use of RSA private keys with CRT values and, if exploitable, can be used to discover the private value of the RSA key.

8 Security Rules and Guidance

8.1 Basic Enforcement

The module design corresponds to the Module security rules. This section documents the security rules enforced by the cryptographic module to implement the security requirements of this FIPS 140-2 Level 1 module.

- 1. The module shall provide two distinct operator roles: User and Cryptographic Officer.
- 2. The module does not provide authentication.
- 3. The operator shall be capable of commanding the module to perform the power up self-tests by cycling power or resetting the module.
- 4. Power up self-tests do not require any operator action.
- 5. Data output shall be inhibited during key generation, self-tests, zeroization, and error states.
- 6. Status information does not contain CSPs or sensitive data that if misused could lead to a compromise of the module.
- 7. There are no restrictions on which keys or CSPs are zeroized by the zeroization service.
- 8. The module does not support concurrent operators.
- 9. The module does not have any external input/output devices used for entry/output of data.
- 10. The module does not enter or output plaintext CSPs from the module's physical boundary.
- 11. The module does not output intermediate keyvalues.

8.2 Additional Enforcement with a Java SecurityManager

In the presence of a Java SecurityManager approved mode services specific to a context, such as DSA and ECDSA for use in TLS, require specific policy permissions to be configured in the JVM configuration by the Cryptographic Officer or User. The SecurityManager can also be used to restrict the ability of particular code bases to examine CSPs. See section 8 for further advice on this.

In the absence of a Java SecurityManager specific services related to protocols such as TLS are available, however must only be used in relation to those protocols.

8.3 Basic Guidance

The jar file representing the module needs to be installed in a JVM's class path in a manner appropriate to its use in applications running on the JVM.

Functionality in the module is provided in two ways. At the lowest level there are distinct classes that provide access to the FIPS approved and non-FIPS approved services provided by the module. A more abstract level of access can also be gained through the use of strings providing operation names passed into the module's Java cryptography provider through the APIs described in the Java Cryptography Architecture (JCA) and the Java Cryptography Extension (JCE).

When the module is being used in FIPS approved-only mode, classes providing implementations of algorithms which are not FIPS approved, or allowed, are explicitly disabled.

8.4 Enforcement and Guidance for GCM IVs

IVs for GCM can be generated randomly, where an IV is not generated randomly the module supports the importing of GCM IVs.

In approved mode, when a GCM IV is generated randomly, the module enforces the use of an approved DRGB in line with Section 8.2.2 of SP 800-38D.

In approved mode, importing a GCM IV for encryption is non-conformant.

Per IG A.5, section 2.1 of this security policy also states that in the event module power is lost and restored the consuming application must ensure that any of its AES-GCM keys used for encryption or decryption are redistributed.

8.5 Enforcement and Guidance for use of the Approved PBKDF

In line with the requirements for SP 800-132, keys generated using the approved PBKDF must only be used for storage applications. Any other use of the approved PBKDF is non-conformant.

In approved mode the module enforces that any password used must encode to at least 14 bytes (112 bits) and that the salt is at least 16 bytes (128 bits) long. The iteration count associated with the PBKDF should be as large as practical.

As the module is a general purpose software module, it is not possible to anticipate all the levels of use for the PBKDF, however a user of the module should also note that a password should at least contain enough entropy to be unguessable and also contain enough entropy to reflect the security strength required for the key being generated. In the event a password encoding is simply based on ASCII a 14 byte password is unlikely to contain sufficient entropy for most purposes. Users are referred to Appendix A, "Security Considerations" of SP 800-132 for further information on password, salt, and iteration count selection.

9 References and Definitions

The following standards are referred to in this Security Policy.

Abbreviation	Full Specification Name
ANSI X9.31	X9.31-1998, Digital Signatures using Reversible Public Key Cryptography for the Financial Services Industry (rDSA), September 9, 1998
FIPS 140-2	Security Requirements for Cryptographic modules, May 25, 2001
FIPS 180-4	Secure Hash Standard (SHS)
FIPS 186-3	Digital Signature Standard (DSS)
FIPS 186-4	Digital Signature Standard (DSS)
FIPS 197	Advanced Encryption Standard
FIPS 198-1	The Keyed-Hash Message Authentication Code (HMAC)
FIPS 202	SHA-3 Standard: Permutation-Based Hash and Extendable-Output Functions
IG	Implementation Guidance for FIPS PUB 140-2 and the Cryptographic Module Validation Program

Table 16 – References

Abbreviation	Full Specification Name
PKCS#1 v2.1	RSA Cryptography Standard
PKCS#5	Password-Based Cryptography Standard
PKCS#12	Personal Information Exchange Syntax Standard Recommendation for the Triple Data Encryption Algorithm (TDEA) Block Cipher
SP 800-38A	Recommendation for Block Cipher Modes of Operation: Three Variants of Ciphertext Stealing for CBC Mode
SP 800-38B	Recommendation for Block Cipher Modes of Operation: The CMAC Mode for Authentication
SP 800-38C	Recommendation for Block Cipher Modes of Operation: The CCM Mode for Authentication and Confidentiality
SP 800-38D	Recommendation for Block Cipher Modes of Operation: Galois/Counter Mode (GCM) and GMAC
SP 800-38F	Recommendation for Block Cipher Modes of Operation: Methods for Key Wrapping
SP 800-56A	Recommendation for Pair-Wise Key Establishment Schemes Using Discrete Logarithm Cryptography
SP 800-56B	Recommendation for Pair-Wise Key Establishment Schemes Using Integer Factorization Cryptography
SP 800-56C	Recommendation for Key Derivation through Extraction-then-Expansion
SP 800-67	Recommendation for the Triple Data Encryption Algorithm (TDEA) Block Cipher
SP 800-89	Recommendation for Obtaining Assurances for Digital Signature Applications
SP 800-90A	Recommendation for Random Number Generation Using Deterministic Random Bit Generators
SP 800-108	Recommendation for Key Derivation Using Pseudorandom Functions
SP 800-132	Recommendation for Password-Based Key Derivation
SP 800-133	Recommendation for Cryptographic Key Generation
SP 800-135	Recommendation for Existing Application – Specific Key Derivation Functions

Table 17 – Acronyms and Definitions

Acronym	Definition
AES	Advanced Encryption Standard
API	Application Programming Interface
BC	Bouncy Castle
NETSCOUT-FJA	NETSCOUT FIPS Java API Module
СВС	Cipher-Block Chaining
ССМ	Counter with CBC-MAC
CDH	Computational Diffie-Hellman
CFB	Cipher Feedback Mode
СМАС	Cipher-based Message Authentication Code
СМУР	Crypto Module Validation Program
СО	Cryptographic Officer
CPU	Central Processing Unit

Acronym	Definition
CS	Ciphertext Stealing
CSP	Critical Security Parameter
CTR	Counter-mode
CVL	Component Validation List
DES	Data Encryption Standard
DH	Diffie-Hellman
DRAM	Dynamic Random Access Memory
DRBG	Deterministic Random Bit Generator
DSA	Digital Signature Authority
DSTU4145	Ukrainian DSTU-4145-2002 Elliptic Curve Scheme
EC	Elliptic Curve
ECB	Electronic Code Book
ECC	Elliptic Curve Cryptography
ECDSA	Elliptic Curve Digital Signature Authority
EMC	Electromagnetic Compatibility
EMI	Electromagnetic Interference
FIPS	Federal Information Processing Standards
GCM	Galois/Counter Mode
GMAC	Galois Message Authentication Code
GOST	Gosudarstvennyi Standard Soyuza SSR/Government Standard of the Union of Soviet Socialist Republics
GPC	General Purpose Computer
HMAC	key-Hashed Message Authentication Code
IG	See References
JAR	Java ARchive
JCA	Java Cryptography Architecture
JCE	Java Cryptography Extension
JDK	Java Development Kit
JRE	Java Runtime Environment
JVM	Java Virtual Machine
IV	Initialization Vector
KAS	Key Agreement Scheme
КАТ	Known Answer Test
KDF	Key Derivation Function
КW	Key Wrap
KWP	Key Wrap with Padding
MAC	Message Authentication Code

Acronym	Definition
MD5	Message Digest algorithm MD5
N/A	Non Applicable
NDRNG	Non Deterministic Random Number Generator
OCB	Offset Codebook Mode
OFB	Output Feedback
OS	Operating System
PBKDF	Password-Based Key Derivation Function
PKCS	Public Key Cryptography Standards
PQG	Diffie-Hellman Parameters P, Q and G
RC	Rivest Cipher, Ron's Code
RIPEMD	RACE Integrity Primitives Evaluation Message Digest
RSA	Rivest Shamir Adleman
SHA	Secure Hash Algorithm
тсвс	TDEA Cipher-Block Chaining
TCFB	TDEA Cipher Feedback Mode
TDEA	Triple Data Encryption Algorithm
TDES	Triple Data Encryption Standard
TECB	TDEA Electronic Codebook
TOFB	TDEA Output Feedback
TLS	Transport Layer Security
USB	Universal Serial Bus
XOF	Extendable-Output Function