

# **Microsoft Windows**

# **FIPS 140 Validation**

Microsoft Windows 10 (May 2019 Update, November 2019 Update, and May 2020 Update)

Windows Server (versions 1903, 1909, and 2004)

Non-Proprietary

# Security Policy Document

Version Number	1.3
Updated On	April 19, 2023

© 2023 Microsoft Corporation. All Rights Reserved Page 1 of 54 This Security Policy is non-proprietary and may be reproduced only in its original entirety (without revision).

The information contained in this document represents the current view of Microsoft Corporation on the issues discussed as of the date of publication. Because Microsoft must respond to changing market conditions, it should not be interpreted to be a commitment on the part of Microsoft, and Microsoft cannot guarantee the accuracy of any information presented after the date of publication.

This document is for informational purposes only. MICROSOFT MAKES NO WARRANTIES, EXPRESS OR IMPLIED, AS TO THE INFORMATION IN THIS DOCUMENT.

Complying with all applicable copyright laws is the responsibility of the user. This work is licensed under the Creative Commons Attribution-NoDerivs-NonCommercial License (which allows redistribution of the work). To view a copy of this license, visit <u>http://creativecommons.org/licenses/by-nd-nc/1.0/</u> or send a letter to Creative Commons, 559 Nathan Abbott Way, Stanford, California 94305, USA.

Microsoft may have patents, patent applications, trademarks, copyrights, or other intellectual property rights covering subject matter in this document. Except as expressly provided in any written license agreement from Microsoft, the furnishing of this document does not give you any license to these patents, trademarks, copyrights, or other intellectual property.

© 2023 Microsoft Corporation. All rights reserved.

Microsoft, Windows, the Windows logo, Windows Server, and BitLocker are either registered trademarks or trademarks of Microsoft Corporation in the United States and/or other countries.

The names of actual companies and products mentioned herein may be the trademarks of their respective owners.

#### **Version History**

Version	Date	Summary of changes
1.0	November 4, 2020	Draft sent to NIST CMVP
1.1	October 14, 2022	Updates in response to NIST comments
1.2	January 13, 2023	Updates in response to NIST comments
1.3	April 19, 2023	Updates in response to NIST comments

#### TABLE OF CONTENTS

<u>SECURI</u>	TY POLICY DOCUMENT	1
VERSION	N HISTORY	3
<u>1</u>	INTRODUCTION	8
1.1	LIST OF CRYPTOGRAPHIC MODULE BINARY EXECUTABLES	9
1.2	VALIDATED PLATFORMS	9
1.3	CONFIGURE WINDOWS TO USE FIPS-APPROVED CRYPTOGRAPHIC ALGORITHMS	15
<u>2</u>	CRYPTOGRAPHIC MODULE SPECIFICATION	15
2.1	Cryptographic Boundary	
2.2	FIPS 140-2 Approved Algorithms	
2.3	NON-APPROVED ALGORITHMS	-
2.4	FIPS 140-2 APPROVED ALGORITHMS FROM BOUNDED MODULES	
2.5	CRYPTOGRAPHIC BYPASS	
2.6	HARDWARE COMPONENTS OF THE CRYPTOGRAPHIC MODULE	21
<u>3</u>	CRYPTOGRAPHIC MODULE PORTS AND INTERFACES	21
<u>3</u> 3.1	CRYPTOGRAPHIC MODULE PORTS AND INTERFACES	
_		22
3.1	CNG PRIMITIVE FUNCTIONS	<b>22</b> 23
<b>3.1</b> 3.1.1	CNG Primitive Functions	<b>22</b> 23 23
<b>3.1</b> 3.1.1 3.1.1.1	CNG PRIMITIVE FUNCTIONS ALGORITHM PROVIDERS AND PROPERTIES BCryptOpenAlgorithmProvider	<b>22</b> 23 23 23
<b>3.1</b> 3.1.1 3.1.1.1 3.1.1.2	<b>CNG Primitive Functions</b> Algorithm Providers and Properties BCryptOpenAlgorithmProvider BCryptCloseAlgorithmProvider	<b>22</b> 23 23 23 23
<b>3.1</b> 3.1.1 3.1.1.1 3.1.1.2 3.1.1.3	CNG PRIMITIVE FUNCTIONS ALGORITHM PROVIDERS AND PROPERTIES BCryptOpenAlgorithmProvider BCryptCloseAlgorithmProvider BCryptSetProperty	<b>22</b> 23 23 23 23 24
<b>3.1</b> 3.1.1 3.1.1.1 3.1.1.2 3.1.1.3 3.1.1.4	CNG PRIMITIVE FUNCTIONS ALGORITHM PROVIDERS AND PROPERTIES BCryptOpenAlgorithmProvider BCryptCloseAlgorithmProvider BCryptSetProperty BCryptGetProperty	<b>22</b> 23 23 23 23 23 23 24 24
<b>3.1</b> 3.1.1 3.1.1.1 3.1.1.2 3.1.1.3 3.1.1.4 3.1.1.5	CNG PRIMITIVE FUNCTIONS	<b>22</b> 23 23 23 23 24 24 24
<b>3.1</b> 3.1.1 3.1.1.1 3.1.1.2 3.1.1.3 3.1.1.4 3.1.1.5 3.1.2	CNG PRIMITIVE FUNCTIONS	22 23 23 23 23 23 23 24 24 24 24 24
<b>3.1</b> 3.1.1 3.1.1.1 3.1.1.2 3.1.1.3 3.1.1.4 3.1.1.5 3.1.2 3.1.2.1	CNG PRIMITIVE FUNCTIONS	22 23 23 23 23 23 23 24 24 24 24 24 24 24
<b>3.1</b> 3.1.1 3.1.1.1 3.1.1.2 3.1.1.3 3.1.1.4 3.1.1.5 3.1.2 3.1.2.1 3.1.2.2	CNG PRIMITIVE FUNCTIONS	22 23 23 23 23 23 23 24 24 24 24 24 24 24 24 25
<b>3.1</b> 3.1.1 3.1.1.1 3.1.1.2 3.1.1.3 3.1.1.4 3.1.1.5 3.1.2. 3.1.2.1 3.1.2.2 3.1.2.3	CNG PRIMITIVE FUNCTIONS	22 23 23 23 23 23 23 24 24 24 24 24 24 24 24 24 25 25
<b>3.1</b> 3.1.1 3.1.1.1 3.1.1.2 3.1.1.3 3.1.1.4 3.1.1.5 3.1.2 3.1.2.1 3.1.2.2 3.1.2.3 3.1.2.4	CNG PRIMITIVE FUNCTIONS	22 23 23 23 23 23 23 24 24 24 24 24 24 24 24 25 25 25
<b>3.1</b> 3.1.1 3.1.1.1 3.1.1.2 3.1.1.3 3.1.1.4 3.1.1.5 3.1.2. 3.1.2.1 3.1.2.2 3.1.2.3 3.1.2.4 3.1.2.5	CNG PRIMITIVE FUNCTIONS ALGORITHM PROVIDERS AND PROPERTIES BCryptOpenAlgorithmProvider BCryptCloseAlgorithmProvider BCryptSetProperty BCryptGetProperty BCryptFreeBuffer RANDOM NUMBER GENERATION BCryptGenRandom SystemPrng EntropyRegisterSource EntropyUnregisterSource EntropyProvideData	22 23 23 23 23 23 23 24 24 24 24 24 24 24 24 25 25 25 25 25
<b>3.1</b> 3.1.1 3.1.1.1 3.1.1.2 3.1.1.3 3.1.1.4 3.1.1.5 3.1.2 3.1.2.1 3.1.2.2 3.1.2.3 3.1.2.4 3.1.2.5 3.1.2.6	CNG PRIMITIVE FUNCTIONS ALGORITHM PROVIDERS AND PROPERTIES BCryptOpenAlgorithmProvider BCryptCloseAlgorithmProvider BCryptSetProperty BCryptGetProperty BCryptGetProperty BCryptFreeBuffer RANDOM NUMBER GENERATION BCryptGenRandom SystemPrng EntropyRegisterSource EntropyUnregisterSource EntropyProvideData EntropyPoolTriggerReseedForlum	22 23 23 23 23 23 23 24 24 24 24 24 24 24 24 25 25 25 25 25 25 25 25 25

3.1.3.3	BCryptFinalizeKeyPair	26
3.1.3.4	BCryptDuplicateKey	26
3.1.3.5	BCryptDestroyKey	27
3.1.4	Key Entry and Output	27
3.1.4.1	BCryptImportKey	27
3.1.4.2	BCryptImportKeyPair	27
3.1.4.3	BCryptExportKey	27
3.1.5	ENCRYPTION AND DECRYPTION	28
3.1.5.1	BCryptEncrypt	28
3.1.5.2	BCryptDecrypt	28
3.1.6	HASHING AND MESSAGE AUTHENTICATION	28
3.1.6.1	BCryptCreateHash	28
3.1.6.2	BCryptHashData	29
3.1.6.3	BCryptDuplicateHash	29
3.1.6.4	BCryptFinishHash	29
3.1.6.5	BCryptDestroyHash	29
3.1.6.6	BCryptHash	30
3.1.6.7	BCryptCreateMultiHash	30
3.1.6.8	BCryptProcessMultiOperations	30
3.1.7	SIGNING AND VERIFICATION	31
3.1.7.1	BCryptSignHash	31
3.1.7.2	BCryptVerifySignature	31
3.1.8	SECRET AGREEMENT AND KEY DERIVATION	31
3.1.8.1	BCryptSecretAgreement	31
3.1.8.2	BCryptDeriveKey	32
3.1.8.3	BCryptDestroySecret	32
3.1.8.4	BCryptKeyDerivation	32
3.1.8.5	BCryptDeriveKeyPBKDF2	33
3.1.9	CRYPTOGRAPHIC TRANSITIONS	33
3.1.9.1	DH and ECDH	33
3.1.9.2	SHA-1	33
3.2	CONTROL INPUT INTERFACE	33
3.3	STATUS OUTPUT INTERFACE	33
3.4	DATA OUTPUT INTERFACE	34
3.5	DATA INPUT INTERFACE	34
3.6	NON-SECURITY RELEVANT CONFIGURATION INTERFACES	34
<u>4</u>	ROLES, SERVICES AND AUTHENTICATION	35
4.1	Roles	25
4.1 4.2	ROLES	
4.2	JEKVILES	55

This Security Policy is non-proprietary and may be reproduced only in its original entirety (without revision).

4.2.1	MAPPING OF SERVICES, ALGORITHMS, AND CRITICAL SECURITY PARAMETERS
4.2.2	MAPPING OF SERVICES, EXPORT FUNCTIONS, AND INVOCATIONS
4.2.3	NON-APPROVED SERVICES
4.3	AUTHENTICATION
<u>5</u>	FINITE STATE MODEL40
5.1	Specification
<u>6</u>	OPERATIONAL ENVIRONMENT41
6.1	SINGLE OPERATOR
6.2	CRYPTOGRAPHIC ISOLATION
6.3	INTEGRITY CHAIN OF TRUST41
<u>7</u>	CRYPTOGRAPHIC KEY MANAGEMENT43
7.1	Access Control Policy
7.2	Key Material45
7.3	Key Generation45
7.4	Key Establishment
7.4.1	NIST SP 800-132 Password Based Key Derivation Function (PBKDF)
7.4.2	NIST SP 800-38F AES Key Wrapping47
7.5	Key Entry and Output47
7.6	Key Storage
7.7	Key Archival47
7.8	Key Zeroization47
<u>8</u>	<u>SELF-TESTS</u>
8.1	Power-On Self-Tests
8.2	CONDITIONAL SELF-TESTS
<u>9</u>	DESIGN ASSURANCE
<u>10</u>	MITIGATION OF OTHER ATTACKS
<u>11</u>	SECURITY LEVELS

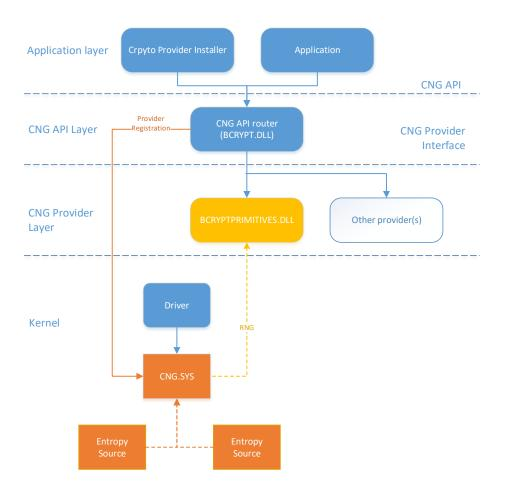
<u>12</u>	ADDITIONAL DETAILS	51
<u>13</u>	<u>APPENDIX A – HOW TO VERIFY WINDOWS VERSIONS AND DIGITAL SIGNATURES .</u>	52
13.1	How to Verify Windows Versions	52
13.2	How to Verify Windows Digital Signatures	52
<u>14</u>	APPENDIX B – REFERENCES	53

# **1** Introduction

Microsoft Kernel Mode Cryptographic Primitives Library is a kernel-mode cryptographic module that provides cryptographic services through the Microsoft CNG (Cryptography, Next Generation) API to Windows 10 kernel components.

Kernel Mode Cryptographic Primitives Library also provides cryptographic provider registration and configuration services to both user and kernel mode components. See <u>Non-Security Relevant</u> <u>Configuration Interfaces</u> for more information.

The relationship between Kernel Mode Cryptographic Primitives Library and other components is shown in the following diagram:



# **1.1 List of Cryptographic Module Binary Executables**

The Kernel Mode Cryptographic Primitives Library consists of the following binary. Each binary has a distinct implementation per build for each instruction set (x86, x64, ARM64).

• CNG.SYS

The Windows builds and instruction sets covered by this validation are:

- Windows 10 and Windows Server version 1903, build 10.0.18362
  - o **x86**
  - o x64
- Windows 10 and Windows Server version 1909, build 10.0.18363
  - o **x86**
  - o x64
- Windows 10 and Windows Server version 2004, build 10.0.19041
  - o **x86**
  - o x64
  - o ARM64

Tables 1-3 below present the matrix of hardware platforms, Windows builds, and Windows editions validated.

# **1.2 Validated Platforms**

The Windows editions covered by this validation are:

- Microsoft Windows 10 Home Edition (32-bit version)
- Microsoft Windows 10 Pro Edition (64-bit version)
- Microsoft Windows 10 Enterprise Edition (64-bit version)
- Microsoft Windows 10 Education Edition (64-bit version)
- Windows Server Core Standard
- Windows Server Core Datacenter

The Kernel Mode Cryptographic Primitives Library component listed in Section 1.1 was validated using the combination of computers and Windows operating system editions specified in the table below.

All the computers for Windows 10 and Windows Server listed in the table below are all 64-bit Intel architecture and implement the AES-NI instruction set but not the SHA Extensions. The exceptions are:

- Dell Inspiron 660s Intel Core i3 without AES-NI and SHA Extensions
- HP Slimline Desktop Intel Pentium with AES-NI and SHA Extensions
- Dell PowerEdge 7425 AMD EPYC 7251 with AES-NI and SHA Extensions
- Microsoft Surface Pro X Microsoft SQ1 with Arm Neon

#### Table 1 Validated Platforms for Windows 10 and Windows Server version 1903 1903

Computer	Windows 10 Home	Windows 10 Pro	Windows 10 Enterprise	Windows 10 Education	Windows Server Core	Windows Serve Core Datacenter
Microsoft Surface Go - Intel Pentium		V				
Microsoft Surface Book 2 - Intel Core i7		V	V			
Microsoft Surface Pro 6 - Intel Core i5		V	V			
Microsoft Surface Laptop 2 - Intel Core i5		V	V	v		
Microsoft Surface Studio 2 - Intel Core i7			V			
Microsoft Windows Server 2019 Hyper-V <sup>1</sup>					v	v
Microsoft Windows Server 2016 Hyper-V <sup>2</sup>					v	
Dell Latitude 12 Rugged Tablet - Intel Core i5		v				
Dell Latitude 5290 - Intel Core i7			V			
Dell PowerEdge R740 - Intel Xeon Gold						v
Dell PowerEdge R7425 - AMD EPYC 7251					v	
Dell Inspiron 660s [with x86 Windows] - Intel Core i3	٧					

<sup>&</sup>lt;sup>1</sup> Hardware Platform: Dell PowerEdge R740 Server - Intel Xeon Gold

<sup>&</sup>lt;sup>2</sup> Hardware Platform: Dell PowerEdge R7425 Server - AMD EPYC 7251

HP Slimline				
Desktop - Intel	V			
Pentium				
HP ZBook15 G5 -	- 1			
Intel Core i5	V			
HP EliteBook				
x360 830 G5 -		V		
Intel Core i5				
Samsung Galaxy				
Book 10.6" -	√			
Intel Core m3				
Samsung Galaxy				
Book 12" - Intel		V		
Core i5				
Panasonic				
Toughbook -	V			
Intel Core i5				

### Table 2 Validated Platforms for Windows 10 and Windows Server version 1909

Computer	Windows 10 Home	Windows 10 Pro	Windows 10 Enterprise	Windows 10 Education	Windows Server Core	Windows Server Core Datacenter
Microsoft Surface Go - Intel Pentium				v		
Microsoft Surface Go LTE - Intel Pentium			v			
Microsoft Surface Book 2 - Intel Core i7			v			
Microsoft Surface Pro LTE - Intel Core i5		v				
Microsoft Surface Pro 6 - Intel Core i5			v			
Microsoft Surface Laptop 2 - Intel Core i5		v				
Microsoft Surface Studio 2 - Intel Core i7		v				

Microsoft Windows Server 2019 Hyper-V <sup>3</sup>					v
Microsoft Windows Server 2016 Hyper-V <sup>4</sup>				V	
Dell Latitude 7200 2-in-1 - Intel Core i7		٧			
Dell Latitude 5300 2-in-1 - Intel Core i7			V		
Dell PowerEdge R740 - Intel Xeon Platinum					v
Dell PowerEdge R7425 - AMD EPYC 7251				V	
Dell Inspiron 660s [with x86 Windows] - Intel Core i3		V			
HP ProBook 650 G5 - Intel Core i7		٧			
HP EliteBook x360 830 G6 - Intel Core i7			v		
HP Slimline Desktop - Intel Pentium	v				
Panasonic Toughbook CF- 33 - Intel Core i5			v		
Samsung Galaxy Book 10.6" - Intel Core m3		٧			
Samsung Galaxy Book 12" - Intel Core i5			v		
Microsoft Surface Pro 7 - Intel Core m3		٧			

© 2023 Microsoft Corporation. All Rights Reserved

<sup>&</sup>lt;sup>3</sup> Hardware Platform: Dell PowerEdge R740 Server - Intel Xeon Platinum <sup>4</sup> Hardware Platform: Dell PowerEdge R7425 Server - AMD EPYC 7251

Microsoft				
Surface Laptop 3		v		
- Intel Core i5				

#### Table 3 Validated Platforms for Windows 10 and Windows Server version 2004

Computer	Windows 10 Home	Windows 10 Pro	Windows 10 Enterprise	Windows 10 Education	Windows Server Core	Windows Server Core Datacenter
Microsoft Surface Pro LTE - Intel Core i5		v				
Microsoft Surface Pro 7 - Intel Core i3			v			
Microsoft Surface Pro 6 - Intel Core i7			v			
Microsoft Surface Pro X with ARM64 Windows) - Microsoft SQ1			٧			
Microsoft Surface Go - Intel Pentium				٧		
Microsoft Surface Go LTE - Intel Core i7		v				
Microsoft Surface Go 2 - Intel Core m3		V				
Microsoft Surface Go 2 LTE - Intel Pentium			v			
Microsoft Surface Laptop 2 - Intel Core i5		V				
Microsoft Surface Laptop 3 - Intel Core i5		v				
Microsoft Surface Book 2 - Intel Core i7			v			

Microsoft Surface Studio 2 - Intel Core i7		٧			
Microsoft Windows Server 2019 Hyper-V⁵				v	v
Microsoft Windows Server 2016 Hyper-V <sup>6</sup>				v	
Dell Latitude 7200 2-in-1 - Intel Core i7		٧			
Dell Latitude 5300 2-in-1 - Intel Core i7			v		
Dell PowerEdge R640 - Intel Xeon Gold					v
Dell PowerEdge R740 - Intel Xeon Platinum					v
Dell Inspiron 660s [with x86 Windows] - Intel Core i3		V			
Dynabook TECRA-X50-F - Intel Core i7		٧			
HP Slimline Desktop - Intel Pentium	v				
HP ZBook 15G6 - Intel Core i7		V			
HP EliteBook x360 830 G6 - Intel Core i7			v		
HP ProBook 650 G5 - Intel Core i7		٧			
Panasonic Toughbook FZ- 55 - Intel Core i5			V		

© 2023 Microsoft Corporation. All Rights Reserved

<sup>&</sup>lt;sup>5</sup> Hardware Platform: Dell Precision 5810 - Intel Xeon E5

<sup>&</sup>lt;sup>6</sup> Hardware Platform: Dell PowerEdge R740 - Intel Xeon Platinum

Dell PowerEdge				
R7515 - AMD			V	
EPYC 7702P				

# **1.3 Configure Windows to use FIPS-Approved Cryptographic Algorithms**

Use the FIPS Local/Group Security Policy setting or a Mobile Device Management (MDM) to enable FIPS-Approved mode for Kernel Mode Cryptographic Primitives Library.

The Windows operating system provides a group (or local) security policy setting, "System cryptography: Use FIPS compliant algorithms for encryption, hashing, and signing".

Consult the MDM documentation for information on how to enable FIPS-Approved mode. The <u>Policy</u> <u>CSP - Cryptography</u> includes the setting **AllowFipsAlgorithmPolicy**.

Changes to the Approved mode security policy setting do not take effect until the computer has been rebooted.

# 2 Cryptographic Module Specification

Kernel Mode Cryptographic Primitives Library is a multi-chip standalone module that operates in FIPS-Approved mode during normal operation of the computer and Windows operating system and when Windows is configured to use FIPS-approved cryptographic algorithms as described in <u>Configure</u> Windows to use FIPS-Approved Cryptographic Algorithms.

In addition to configuring Windows to use FIPS-Approved Cryptographic Algorithms, third-party applications and drivers installed on the Windows platform must not use any of the <u>non-approved</u> <u>algorithms</u> implemented by this module. Windows will not operate in an Approved mode when the operators chooses to use a non-Approved algorithm or service.

The following configurations and modes of operation will cause Kernel Mode Cryptographic Primitives Library to operate in a non-approved mode of operation:

- Boot Windows in Debug mode
- Boot Windows with Driver Signing disabled
- Windows enters the ACPI S4 power state

#### 2.1 Cryptographic Boundary

The software cryptographic boundary for Kernel Mode Cryptographic Primitives Library is defined as the binary CNG.SYS.

Page 16 of 54

# 2.2 FIPS 140-2 Approved Algorithms

Kernel Mode Cryptographic Primitives Library implements the following FIPS-140-2 Approved algorithms:<sup>7</sup>

Algorithm	Windows 10 and Windows Server version 1903	Windows 10 and Windows Server version 1909	Windows 10 and Windows Server version 2004
FIPS 180-4 SHS SHA-1, SHA-256, SHA-384, and SHA-512	#C785	#C1363	#C1897
FIPS PUB 198-1 HMAC-SHA-1 <sup>8</sup> , HMAC-SHA-256, HMAC-SHA-384, and HMAC-SHA-512	#C785	#C1363	#C1897
FIPS 197 AES-128, AES-192, and AES-256 in ECB, CBC, CFB8, CFB128, and CTR modes	#C785	#C1363	#C1897
NIST SP 800-38B and SP 800-38C AES-128, AES-192, and AES-256 in CCM and CMAC modes	#C785	#C1363	#C1897
NIST SP 800-38D AES-128, AES- 192, and AES-256 GCM decryption and GMAC	#C785	#C1363	#C1897
NIST SP 800-38E XTS-AES XTS- 128 and XTS-256 <sup>9</sup>	#C785	#C1363	#C1897
FIPS 186-4 RSA PKCS#1 (v1.5) and RSASSA-PSS digital signature generation and verification with 1024 <sup>10</sup> , 2048, and 3072 moduli; supporting SHA-1 <sup>11</sup> , SHA-256, SHA-384, and SHA-512	#C785	#C1363	#C1897
FIPS 186-4 RSA key-pair generation with 2048 and 3072 moduli	#C785	#C1363	#C1897
FIPS 186-4 ECDSA key pair generation and verification, signature generation and verification with the following NIST curves: P-256, P-384, P-521	#C785	#C1363	#C1897

#### Table 4

© 2023 Microsoft Corporation. All Rights Reserved

This Security Policy is non-proprietary and may be reproduced only in its original entirety (without revision).

<sup>&</sup>lt;sup>7</sup> This module may not use some of the capabilities described in each CAVP certificate.

<sup>&</sup>lt;sup>8</sup> For HMAC, only key sizes that are >= 112 bits in length are used by the module in FIPS mode.

<sup>&</sup>lt;sup>9</sup> AES XTS must be used only to protect data at rest and the caller needs to ensure that the length of data encrypted does not exceed 2<sup>20</sup> AES blocks.

<sup>&</sup>lt;sup>10</sup> 1024-bit modulus is only acceptable for legacy signature verification.

<sup>&</sup>lt;sup>11</sup> SHA-1 is only acceptable for legacy signature verification.

FIPS 186-4 DSA Key Generation, PQG Generation and Verification with 2048-bit moduli <sup>12</sup>	#C785	#C1363	#C1897
KAS – SP 800-56A Diffie-Hellman Key Agreement; Finite Field Cryptography (FFC) with parameter FB (p=2048, q=224) and FC (p=2048, q=256); key establishment methodology provides 112 bits of encryption strength	#C785	#C1363	#C1897
KAS – SP 800-56A EC Diffie- Hellman Key Agreement; Elliptic Curve Cryptography (ECC) with parameter EC (P-256 w/ SHA- 256), ED (P-384 w/ SHA-384), and EE (P-521 w/ SHA-512); key establishment methodology provides between 128 and 256- bits of encryption strength	#C785	#C1363	#C1897
NIST SP 800-56B RSADP (CVL) mod 2048	#C785	#C1363	#C1897
NIST SP 800-90A AES-256 counter mode DRBG	#C785	#C1363	#C1897
NIST SP 800-67r1 Triple-DES (2 key legacy-use decryption <sup>13</sup> and 3 key encryption/decryption) in ECB, CBC, CFB8 and CFB64 modes	#C785	#C1363	#C1897
NIST SP 800-108 Key Derivation Function (KBKDF) CMAC-AES (128, 192, 256), HMAC (SHA1, SHA-256, SHA-384, SHA-512)	#C800	#C1365	#C1949
NIST SP 800-38F AES Key Wrapping (KW) (128, 192, and 256), KTS (key establishment methodology provides between 128 and 256 bits of encryption strength)	#C800	#C1365	#C1949

<sup>&</sup>lt;sup>12</sup> DSA Primitives are only used as part of KAS-FFC.

<sup>&</sup>lt;sup>13</sup> Two-key Triple-DES Decryption is only allowed for Legacy-usage (as per SP 800-131A). The use of two-key Triple-DES Encryption is disallowed. The caller is responsible for following the 2^16 guidelines in all uses.

NIST SP 800-135 IKEv1, IKEv2, TLS 1.0/1.1, and TLS 1.2 KDF primitive (CVL) <sup>14</sup>	#C785	#C1363	#C1897
NIST SP 800-132 KDF (also known as PBKDF) with HMAC (SHA-1, SHA-256, SHA-384, SHA- 512) as the pseudo-random function	Vendor Affirmed	Vendor Affirmed	Vendor Affirmed
NIST SP 800-133 (Sections 5.1, 5.2, 6.1, and 6.2) Cryptographic Key Generation	Vendor Affirmed	Vendor Affirmed	Vendor Affirmed

# 2.3 Non-Approved Algorithms

Kernel Mode Cryptographic Primitives Library implements the following non-approved algorithms:

- Non-compliant ANSI X9.63 and X9.42 key derivation.
- A non-determinic random number generator (NDRNG) that is a not a FIPS Approved algorithm but is allowed by FIPS 140. The NDRNG provides entropy input to the DRBG.
- SHA-1 hash, which is disallowed for use in digital signature generation. It can be used for legacy digital signature verification. Its use is Acceptable for non-digital signature generation applications.
- Non-compliant RSA 1024-bit digital signature generation, which is disallowed.
- Non-compliant NIST SP 800-56A Key Agreement using Finite Field Cryptography (FFC) with parameter FA (p=1024, q=160). The key establishment methodology provides 80 bits of encryption strength instead of the Approved 112 bits of encryption strength listed above.
- Non-compliant HMAC-SHA1. If HMAC-SHA1 is used, key sizes less than 112 bits (14 bytes) are not allowed for usage in HMAC generation, as per SP 800-131A.
- MD5 no security claimed. Allowed for use with TLS and EAP-TLS per FIPS 140-2 IG 1.23, example scenario 2a.
- RC2, RC4, MD2, MD4 (disallowed in FIPS mode)
- 2-Key Triple-DES encryption, which is disallowed for use except for self-tests as of the end of 2015.
- DES in ECB, CBC, CFB8 and CFB64 modes (disallowed in FIPS mode)
- Legacy CAPI KDF (proprietary; disallowed in FIPS mode)
- HKDF (disallowed in FIPS mode)
- Non-compliant RSA encrypt/decrypt (disallowed in FIPS mode)
- Non-compliant IEEE 1619-2007 XTS-AES, XTS-128 and XTS-256
- Non-compliant NIST SP 800-38D AES-128, AES-192, and AES-256 GCM encryption

<sup>&</sup>lt;sup>14</sup> This cryptographic module supports the TLS, IKEv1, and IKEv2 protocols with SP 800-135 rev 1 KDF primitives, however, the protocols have not been reviewed or tested by the NIST CAVP and CMVP.

 Non-compliant ECDH, with the following curves that are allowed in FIPS mode as per FIPS 140-2 IG A.2

IG A.2 Curve	Security Strength (bits)	Allowed in FIPS mode
Curve25519	128	Yes
brainpoolP160r1	80	No
brainpoolP192r1	96	No
brainpoolP192t1	96	No
brainpoolP224r1	112	Yes
brainpoolP224t1	112	Yes
brainpoolP256r1	128	Yes
brainpoolP256t1	128	Yes
brainpoolP320r1	160	Yes
brainpoolP320t1	160	Yes
brainpoolP384r1	192	Yes
brainpoolP384t1	192	Yes
brainpoolP512r1	256	Yes
brainpoolP512t1	256	Yes
ec192wapi	96	No
nistP192	96	No
nistP224	112	Yes
numsP256t1	128	Yes
numsP384t1	192	Yes
numsP512t1	256	Yes
secP160k1	80	No
secP160r1	80	No
secP160r2	80	No
secP192k1	96	No
secP192r1	96	No
secP224k1	112	Yes
secP224r1	112	Yes
secP256k1	128	Yes
secP256r1	128	Yes
secP384r1	192	Yes
secP521r1	256	Yes
wtls12	112	Yes
wtls7	80	No
wtls9	80	No
x962P192v1	96	No
x962P192v2	96	No
x962P192v3	96	No
x962P239v1	120	Yes
x962P239v2	120	Yes
x962P239v3	120	Yes
x962P256v1	128	Yes
AJ021 230V1	120	103

## 2.4 FIPS 140-2 Approved Algorithms from Bounded Modules

A bounded module is a FIPS 140 module which provides cryptographic functionality that is relied on by a downstream module. As described in the <u>Integrity Chain of Trust</u> section, this module depends on the following modules and algorithms:

The Windows OS Loader module for Windows 10 version 1903 (module certificate #4339) provides

- CAVP certificates #C795 (Windows 10 and Windows Server) for FIPS 186-4 RSA PKCS#1 (v1.5) digital signature verification with 2048 moduli; supporting SHA-256
- CAVP certificates #C785 (Windows 10 and Windows Server) for FIPS 180-4 SHS SHA-256

The Windows OS Loader module for Windows 10 version 1909 (module certificate <u>#4339</u>) provides

- CAVP certificates #C1367 (Windows 10 and Windows Server) for FIPS 186-4 RSA PKCS#1 (v1.5) digital signature verification with 2048 moduli; supporting SHA-256
- CAVP certificates #C1363 (Windows 10 and Windows Server) for FIPS 180-4 SHS SHA-256

The Windows OS Loader module for Windows 10 version 2004 (module certificate <u>#4339</u>) provides

- CAVP certificates #C1947 (Windows 10 and Windows Server) for FIPS 186-4 RSA PKCS#1 (v1.5) digital signature verification with 2048 moduli; supporting SHA-256
- CAVP certificates #C1897 (Windows 10 and Windows Server) for FIPS 180-4 SHS SHA-256

Windows Resume decrypts and restores the encrypted memory state during a boot from hibernation, which acts to preserve the module's integrity (established by the Windows OS Loader) across hibernations. The Windows Resume module for Windows 10 version 1903 (module certificate #4348) provides

• CAVP certificates #C785 (Windows 10 and Windows Server) for NIST SP 800-38E AES XTS 128 and 256, and for FIPS 197 AES CBC 128 and 256

The Windows Resume module for Windows 10 version 1909 (module certificate #4348) provides

• CAVP certificates #C1363 (Windows 10 and Windows Server) for NIST SP 800-38E AES XTS 128 and 256, and for FIPS 197 AES CBC 128 and 256

The Windows Resume module for Windows 10 version 2004 (module certificate #4348) provides

CAVP certificates #C1897 (Windows 10 and Windows Server) for NIST SP 800-38E AES XTS 128 and 256, and for FIPS 197 AES CBC 128 and 256

TCB Launcher verifies the integrity of Code Integrity if Secure Launch is enabled. The TCB Launcher module for Windows 10 version 1909 (module certificate <u>#4457</u>) provides:

• CAVP certificates #C 1367 (Windows 10 and Windows Server) for FIPS 186-4 RSA PKCS#1 (v1.5) digital signature verification with 2048 moduli; supporting SHA-256

• CAVP certificates #C 1363 (Windows 10 and Windows Server) for FIPS 180-4 SHS SHA-256

The TCB Launcher module for Windows 10 version 2004 (module certificate <u>#4457</u>) provides:

- CAVP certificates #C1947 (Windows 10 and Windows Server) for FIPS 186-4 RSA PKCS#1 (v1.5) digital signature verification with 2048 moduli; supporting SHA-256
- CAVP certificates #C1897 (Windows 10 and Windows Server) for FIPS 180-4 SHS SHA-256

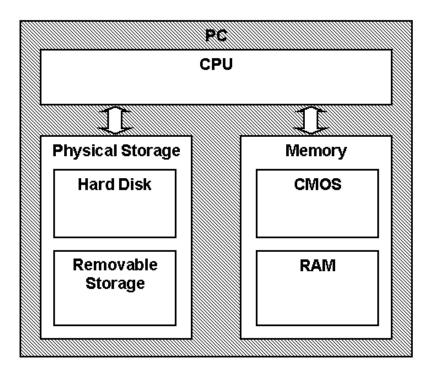
Note that the validated platforms listed in section 1.2 include processors that support AES-NI. This module does not implement AES, but the bounded modules may implement AES and, therefore, use AES-NI.

# 2.5 Cryptographic Bypass

Cryptographic bypass is not supported by Kernel Mode Cryptographic Primitives Library.

# 2.6 Hardware Components of the Cryptographic Module

The physical boundary of the module is the physical boundary of the computer that contains the module. The following diagram illustrates the hardware components of the Kernel Mode Cryptographic Primitives Library module:



# 3 Cryptographic Module Ports and Interfaces

The Kernel Mode Cryptographic Primitives Library module implements a set of algorithm providers for the Cryptography Next Generation (CNG) framework in Windows. Each provider in this module

represents a single cryptographic algorithm or a set of closely related cryptographic algorithms. These algorithm providers are invoked through the CNG algorithm primitive functions, which are sometimes collectively referred to as the CNG API. For a full list of these algorithm providers, see <a href="https://msdn.microsoft.com/en-us/library/aa375534.aspx">https://msdn.microsoft.com/en-us/library/aa375534.aspx</a>

The Kernel Mode Cryptographic Primitives Library module is accessed through one of the following logical interfaces:

- 1. Kernel applications requiring cryptographic services use the BCrypt APIs detailed in <u>Services</u>.
- **2.** Entropy sources supply random bits to the random number generator through the entropy interfaces.

# 3.1 CNG Primitive Functions

The following security-relevant functions are exported by Kernel Mode Cryptographic Primitives Library:

- BCryptCloseAlgorithmProvider
- BCryptCreateHash
- BCryptCreateMultiHash
- BCryptDecrypt
- BCryptDeriveKey
- BCryptDeriveKeyPBKDF2
- BCryptDestroyHash
- BCryptDestroyKey
- BCryptDestroySecret
- BCryptDuplicateHash
- BCryptDuplicateKey
- BCryptEncrypt
- BCryptExportKey
- BCryptFinalizeKeyPair
- BCryptFinishHash
- BCryptFreeBuffer
- BCryptGenerateKeyPair
- BCryptGenerateSymmetricKey
- BCryptGenRandom
- BCryptGetProperty
- BCryptHash
- BCryptHashData
- BCryptImportKey
- BCryptImportKeyPair
- BCryptKeyDerivation
- BCryptOpenAlgorithmProvider
- BCryptProcessMultiOperations
- BCryptSecretAgreement
- BCryptSetProperty
- BCryptSignHash

© 2023 Microsoft Corporation. All Rights Reserved Page 22 of 54 This Security Policy is non-proprietary and may be reproduced only in its original entirety (without revision).

- BCryptVerifySignature
- SystemPrng
- EntropyPoolTriggerReseedForlum
- EntropyProvideData
- EntropyRegisterSource
- EntropyUnregisterSource

All of these functions are used in the approved mode. Furthermore, these are the only approved functions that this module can perform.

Kernel Mode Cryptographic Primitives Library has additional export functions described in <u>Non-Security</u> <u>Relevant Configuration Interfaces</u>.

#### 3.1.1 Algorithm Providers and Properties

#### 3.1.1.1 BCryptOpenAlgorithmProvider

NTSTATUS WINAPI BCryptOpenAlgorithmProvider( BCRYPT\_ALG\_HANDLE \*phAlgorithm, LPCWSTR pszAlgId, LPCWSTR pszImplementation, ULONG dwFlags);

The BCryptOpenAlgorithmProvider() function has four parameters: algorithm handle output to the opened algorithm provider, desired algorithm ID input, an optional specific provider name input, and optional flags. This function loads and initializes a CNG provider for a given algorithm, and returns a handle to the opened algorithm provider on success.

Unless the calling function specifies the name of the provider, the default provider is used.

The calling function must pass the BCRYPT\_ALG\_HANDLE\_HMAC\_FLAG flag in order to use an HMAC function with a hash algorithm.

#### 3.1.1.2 BCryptCloseAlgorithmProvider

NTSTATUS WINAPI BCryptCloseAlgorithmProvider(

BCRYPT\_ALG\_HANDLE hAlgorithm,

#### ULONG dwFlags);

This function closes an algorithm provider handle opened by a call to BCryptOpenAlgorithmProvider() function.

#### 3.1.1.3 BCryptSetProperty

NTSTATUS WINAPI BCryptSetProperty( BCRYPT\_HANDLE hObject, LPCWSTR pszProperty, PUCHAR pbInput,

> ULONG cbInput, ULONG dwFlags);

The BCryptSetProperty() function sets the value of a named property for a CNG object. The CNG object is a handle, the property name is a NULL terminated string, and the value of the property is a length-specified byte string.

#### 3.1.1.4 BCryptGetProperty

NTSTATUS WINAPI BCryptGetProperty(

BCRYPT\_HANDLE hObject, LPCWSTR pszProperty, PUCHAR pbOutput, ULONG cbOutput, ULONG \*pcbResult, ULONG dwFlags);

The BCryptGetProperty() function retrieves the value of a named property for a CNG object. The CNG object is a handle, the property name is a NULL terminated string, and the value of the property is a length-specified byte string.

#### 3.1.1.5 BCryptFreeBuffer

VOID WINAPI BCryptFreeBuffer(

PVOID pvBuffer);

Some of the CNG functions allocate memory on caller's behalf. The BCryptFreeBuffer() function frees memory that was allocated by such a CNG function.

#### 3.1.2 Random Number Generation

#### 3.1.2.1 BCryptGenRandom

NTSTATUS WINAPI BCryptGenRandom(

BCRYPT\_ALG\_HANDLE hAlgorithm, PUCHAR pbBuffer, ULONG cbBuffer, ULONG dwFlags);

The BCryptGenRandom() function fills a buffer with random bytes. The random number generation algorithm is:

• BCRYPT\_RNG\_ALGORITHM. This is the AES-256 counter mode based random generator as defined in SP 800-90A.

This function is a wrapper for SystemPrng.

#### 3.1.2.2 SystemPrng

BOOL SystemPrng( unsigned char \*pbRandomData, size\_t cbRandomData ); The SystemPrng() function fills a buffer with random bytes generated from output of NIST SP 800-90A AES-256 counter mode based DRBG seeded from the Windows entropy pool. The Windows entropy pool is populated from the following sources:

- An initial entropy value provided by the Windows OS Loader at boot time.
- The values of the high-resolution CPU cycle counter at times when hardware interrupts are received.
- Random values gathered from the Trusted Platform Module (TPM), if one is available on the system.
- Random values gathered by calling the RDRAND CPU instruction, if supported by the CPU.

The Windows DRBG infrastructure located in cng.sys continues to gather entropy from these sources during normal operation, and the DRBG cascade is periodically reseeded with new entropy.

#### 3.1.2.3 EntropyRegisterSource

NTSTATUS EntropyRegisterSource(

ENTROPY\_SOURCE\_HANDLE \* phEntropySource,

ENTROPY\_SOURCE\_TYPE entropySourceType,

PCWSTR entropySourceName );

This function is used to obtain a handle that can be used to contribute randomness to the Windows entropy pool. The handle is returned in the phEntropySource parameter. For this function, entropySource must be set to ENTROPY\_SOURCE\_TYPE\_HIGH\_PUSH, and entropySourceName must be a Unicode string describing the entropy source.

#### 3.1.2.4 EntropyUnregisterSource

NTSTATUS EntropyRegisterSource( ENTROPY\_SOURCE\_HANDLE hEntropySource); This function is used to destroy a handle created with EntropyRegisterSource().

#### 3.1.2.5 EntropyProvideData

NTSTATUS EntropyProvideData(

ENTROPY\_SOURCE\_HANDLEhEntropySource,PCBYTEpbData,SIZE\_TcbData,ULONGentropyEstimateInMilliBits );

This function is used to contribute entropy to the Windows entropy pool. hEntropySource must be a handle returned by an earlier call to EntropyRegisterSource. The caller provides cbData bytes in the buffer pointed to by pbData, as well as an estimate (in the entropyEstimateInMilliBits parameter) of how many millibits of entropy are contained in these bytes.

#### 3.1.2.6 EntropyPoolTriggerReseedForIum

VOID EntropyPoolTriggerReseedForlum(BOOLEAN fPerformCallbacks);

This function will trigger a kernel DRBG reseed for the cng.sys inside the IUM (Isolated User Mode) environment. If called inside the IUM environment, it triggers a reseed from one or more of the entropy pools of the system. If called inside the normal world (non-IUM) environment, this function does nothing.

#### 3.1.3 Key and Key-Pair Generation

#### 3.1.3.1 BCryptGenerateSymmetricKey

```
NTSTATUS WINAPI BCryptGenerateSymmetricKey(
BCRYPT_ALG_HANDLE hAlgorithm,
BCRYPT_KEY_HANDLE *phKey,
PUCHAR pbKeyObject,
ULONG cbKeyObject,
PUCHAR pbSecret,
ULONG cbSecret,
ULONG dwFlags);
```

The BCryptGenerateSymmetricKey() function generates a symmetric key object directly from a DRBG for use with a symmetric encryption algorithm or key derivation algorithm from a supplied key value. The calling application must specify a handle to the algorithm provider created with the BCryptOpenAlgorithmProvider() function. The algorithm specified when the provider was created must support symmetric key encryption or key derivation.

#### 3.1.3.2 BCryptGenerateKeyPair

NTSTATUS WINAPI BCryptGenerateKeyPair(

BCRYPT\_ALG\_HANDLE hAlgorithm,

BCRYPT\_KEY\_HANDLE \*phKey,

ULONG dwLength,

ULONG dwFlags);

The BCryptGenerateKeyPair() function creates an empty public/private key pair. After creating a key using this function, call the BCryptSetProperty() function to set its properties. The key pair can be used only after BCryptFinalizeKeyPair() function is called.

#### 3.1.3.3 BCryptFinalizeKeyPair

NTSTATUS WINAPI BCryptFinalizeKeyPair(

BCRYPT\_KEY\_HANDLE hKey,

ULONG dwFlags);

The BCryptFinalizeKeyPair() function completes a public/private key pair import or generation directly from the output of a DRBG. The key pair cannot be used until this function has been called. After this function has been called, the BCryptSetProperty() function can no longer be used for this key.

#### 3.1.3.4 BCryptDuplicateKey

NTSTATUS WINAPI BCryptDuplicateKey( BCRYPT\_KEY\_HANDLE hKey, BCRYPT\_KEY\_HANDLE \*phNewKey, PUCHAR pbKeyObject, ULONG cbKeyObject, ULONG dwFlags);

The BCryptDuplicateKey() function creates a duplicate of a symmetric key.

#### 3.1.3.5 BCryptDestroyKey

NTSTATUS WINAPI BCryptDestroyKey( BCRYPT\_KEY\_HANDLE hKey); The BCryptDestroyKey() function destroys the specified key.

#### 3.1.4 Key Entry and Output

#### 3.1.4.1 BCryptImportKey

NTSTATUS WINAPI BCryptImportKey( BCRYPT\_ALG\_HANDLE hAlgorithm, BCRYPT\_KEY\_HANDLE hImportKey, LPCWSTR pszBlobType, BCRYPT\_KEY\_HANDLE \*phKey, PUCHAR\_pbKeyObject, ULONG\_cbKeyObject, PUCHAR\_pbInput, ULONG\_cbInput, ULONG\_cbInput, ULONG\_dwFlags); The BCryptImportKey() function imports a symmetric key from a key blob.

#### 3.1.4.2 BCryptImportKeyPair

NTSTATUS WINAPI BCryptImportKeyPair( BCRYPT\_ALG\_HANDLE hAlgorithm, BCRYPT\_KEY\_HANDLE hImportKey, LPCWSTR pszBlobType, BCRYPT\_KEY\_HANDLE \*phKey, PUCHAR pbInput, ULONG cbInput, ULONG dwFlags);

The BCryptImportKeyPair() function is used to import a public/private key pair from a key blob.

#### 3.1.4.3 BCryptExportKey

NTSTATUS WINAPI BCryptExportKey( BCRYPT\_KEY\_HANDLE hKey, BCRYPT\_KEY\_HANDLE hExportKey, LPCWSTR pszBlobType, PUCHAR pbOutput, ULONG cbOutput, ULONG \*pcbResult, ULONG dwFlags);

The BCryptExportKey() function exports a key to a memory blob that can be persisted for later use.

#### 3.1.5 Encryption and Decryption

#### 3.1.5.1 BCryptEncrypt

NTSTATUS WINAPI BCryptEncrypt( BCRYPT\_KEY\_HANDLE hKey, PUCHAR pbInput, ULONG cbInput, VOID \*pPaddingInfo, PUCHAR pbIV, ULONG cbIV, PUCHAR pbOutput, ULONG cbOutput, ULONG \*pcbResult, ULONG dwFlags);

The BCryptEncrypt() function encrypts a block of data of given length.

#### 3.1.5.2 BCryptDecrypt

NTSTATUS WINAPI BCryptDecrypt( BCRYPT\_KEY\_HANDLE hKey, PUCHAR pbInput, ULONG cbInput, VOID \*pPaddingInfo, PUCHAR pbIV, ULONG cbIV, PUCHAR pbOutput, ULONG cbOutput, ULONG \*pcbResult, ULONG dwFlags);

The BCryptDecrypt() function decrypts a block of data of given length.

#### 3.1.6 Hashing and Message Authentication

#### 3.1.6.1 BCryptCreateHash

NTSTATUS WINAPI BCryptCreateHash( BCRYPT\_ALG\_HANDLE hAlgorithm, BCRYPT\_HASH\_HANDLE \*phHash, PUCHAR pbHashObject, ULONG cbHashObject, PUCHAR pbSecret, ULONG cbSecret, ULONG dwFlags);

The BCryptCreateHash() function creates a hash object with an optional key. The optional key is used for HMAC, AES GMAC and AES CMAC.

#### 3.1.6.2 BCryptHashData

NTSTATUS WINAPI BCryptHashData(

BCRYPT\_HASH\_HANDLE hHash,

PUCHAR pbInput,

ULONG cbInput,

ULONG dwFlags);

The BCryptHashData() function performs a one way hash on a data buffer. Call the BCryptFinishHash() function to finalize the hashing operation to get the hash result.

#### 3.1.6.3 BCryptDuplicateHash

NTSTATUS WINAPI BCryptDuplicateHash(

BCRYPT\_HASH\_HANDLE hHash, BCRYPT\_HASH\_HANDLE \*phNewHash, PUCHAR pbHashObject, ULONG cbHashObject, ULONG dwFlags);

The BCryptDuplicateHash()function duplicates an existing hash object. The duplicate hash object contains all state and data that was hashed to the point of duplication.

#### 3.1.6.4 BCryptFinishHash

NTSTATUS WINAPI BCryptFinishHash(

BCRYPT\_HASH\_HANDLE hHash,

PUCHAR pbOutput,

ULONG cbOutput,

ULONG dwFlags);

The BCryptFinishHash() function retrieves the hash value for the data accumulated from prior calls to BCryptHashData() function.

#### 3.1.6.5 BCryptDestroyHash

NTSTATUS WINAPI BCryptDestroyHash( BCRYPT\_HASH\_HANDLE hHash); The BCryptDestroyHash() function destroys a hash object.

#### 3.1.6.6 BCryptHash

NTSTATUS WINAPI BCryptHash(

BCRYPT\_ALG\_HANDLE hAlgorithm, PUCHAR pbSecret, ULONG cbSecret, PUCHAR pbInput, ULONG cbInput, PUCHAR pbOutput, ULONG cbOutput);

The function BCryptHash() performs a single hash computation. This is a convenience function that wraps calls to the BCryptCreateHash(), BCryptHashData(), BCryptFinishHash(), and BCryptDestroyHash() functions.

#### 3.1.6.7 BCryptCreateMultiHash

NTSTATUS WINAPI BCryptCreateMultiHash( BCRYPT\_ALG\_HANDLE hAlgorithm, BCRYPT\_HASH\_HANDLE \*phHash, ULONG nHashes, PUCHAR pbHashObject, ULONG cbHashObject, PUCHAR pbSecret, ULONG cbSecret, ULONG dwFlags);

BCryptCreateMultiHash() is a function that creates a new MultiHash object that is used in parallel hashing to improve performance. The MultiHash object is equivalent to an array of normal (reusable) hash objects.

# 3.1.6.8 BCryptProcessMultiOperations

NTSTATUS WINAPI BCryptProcessMultiOperations( BCRYPT\_HANDLE hObject, BCRYPT\_MULTI\_OPERATION\_TYPE operationType, PVOID pOperations, ULONG cbOperations, ULONG dwFlags );

The BCryptProcessMultiOperations() function is used to perform multiple operations on a single multiobject handle such as a MultiHash object handle. If any of the operations fail, then the function will return an error.

Each element of the operations array specifies an operation to be performed on/with the hObject.

For hash operations, there are two operation types:

• Hash data

• Finalize hash

These correspond directly to BCryptHashData() and BCryptFinishHash(). Each operation specifies an index of the hash object inside the hObject MultiHash object that this operation applies to. Operations are executed in any order or even in parallel, with the sole restriction that the set of operations that specify the same index are all executed in-order.

### 3.1.7 Signing and Verification

#### 3.1.7.1 BCryptSignHash

NTSTATUS WINAPI BCryptSignHash(

BCRYPT\_KEY\_HANDLE hKey,

VOID \*pPaddingInfo, PUCHAR pbInput, ULONG cbInput, PUCHAR pbOutput, ULONG cbOutput, ULONG \*pcbResult, ULONG dwFlags);

The BCryptSignHash() function creates a signature of a hash value.

Note: this function accepts SHA-1 hashes, which according to NIST SP 800-131A is *disallowed* for digital signature generation. SHA-1 is currently *legacy-use* for digital signature verification.

#### 3.1.7.2 BCryptVerifySignature

NTSTATUS WINAPI BCryptVerifySignature(

BCRYPT\_KEY\_HANDLE hKey, VOID \*pPaddingInfo, PUCHAR pbHash, ULONG cbHash, PUCHAR pbSignature, ULONG cbSignature, ULONG dwFlags);

The BCryptVerifySignature() function verifies that the specified signature matches the specified hash. Note: this function accepts SHA-1 hashes, which according to NIST SP 800-131A is *disallowed* for digital signature generation. SHA-1 is currently *legacy-use* for digital signature verification.

# 3.1.8 Secret Agreement and Key Derivation

#### 3.1.8.1 BCryptSecretAgreement

NTSTATUS WINAPI BCryptSecretAgreement(

BCRYPT\_KEY\_HANDLE hPrivKey, BCRYPT\_KEY\_HANDLE hPubKey, BCRYPT\_SECRET\_HANDLE \*phAgreedSecret, ULONG dwFlags); The BCryptSecretAgreement() function creates a secret agreement value from a private and a public key. This function is used with Diffie-Hellman (DH) and Elliptic Curve Diffie-Hellman (ECDH) algorithms.

#### 3.1.8.2 BCryptDeriveKey

NTSTATUS WINAPI BCryptDeriveKey(

BCRYPT\_SECRET\_HANDLE hSharedSecret,LPCWSTRpwszKDF,BCryptBufferDesc\*pParameterList,PUCHAR pbDerivedKey,ULONGCbDerivedKey,ULONGULONG\*pcbResult,ULONGdwFlags);

The BCryptDeriveKey() function derives a key from a secret agreement value.

Note: When supporting a key agreement scheme that requires a nonce, BCryptDeriveKey uses whichever nonce is supplied by the caller in the BCryptBufferDesc. Examples of the nonce types are found in Section 5.4 of <u>http://nvlpubs.nist.gov/nistpubs/SpecialPublications/NIST.SP.800-56Ar2.pdf</u>

When using a nonce, a random nonce should be used. And then if the random nonce is used, the entropy (amount of randomness) of the nonce and the security strength of the DRBG has to be at least one half of the minimum required bit length of the subgroup order.

For example:

for KAS FFC, entropy of nonce must be 112 bits for FB, 128 bits for FC.

for KAS ECC, entropy of the nonce must be 128 bits for EC, 192 for ED, 256 for EE.

#### 3.1.8.3 BCryptDestroySecret

NTSTATUS WINAPI BCryptDestroySecret(

BCRYPT\_SECRET\_HANDLE hSecret);

The BCryptDestroySecret() function destroys a secret agreement handle that was created by using the BCryptSecretAgreement() function.

#### 3.1.8.4 BCryptKeyDerivation

NTSTATUS WINAPI BCryptKeyDerivation(

\_In\_ BCRYPT\_KEY\_HANDLE hKey,

\_In\_opt\_ BCryptBufferDesc \*pParameterList,

\_Out\_writes\_bytes\_to\_(cbDerivedKey, \*pcbResult) PUCHAR pbDerivedKey,

- \_In\_ ULONG cbDerivedKey,
- \_Out\_ ULONG \*pcbResult,
- \_In\_ ULONG dwFlags);

The BCryptKeyDerivation() function executes a Key Derivation Function (KDF) on a key generated with BCryptGenerateSymmetricKey() function. It differs from the BCryptDeriveKey() function in that it does not require a secret agreement step to create a shared secret.

#### 3.1.8.5 BCryptDeriveKeyPBKDF2

NTSTATUS WINAPI BCryptDeriveKeyPBKDF2( BCRYPT\_ALG\_HANDLE hPrf, PUCHAR pbPassword, ULONG cbPassword, PUCHAR pbSalt, ULONG cbSalt, ULONGLONG clterations, PUCHAR pbDerivedKey, ULONG cbDerivedKey, ULONG dwFlags);

The BCryptDeriveKeyPBKDF2() function derives a key from a hash value by using the password based key derivation function as defined by SP 800-132 PBKDF and IETF RFC 2898 (specified as PBKDF2).

#### 3.1.9 Cryptographic Transitions

#### 3.1.9.1 DH and ECDH

Through the year 2010, implementations of DH and ECDH were allowed to have an acceptable bit strength of at least 80 bits of security (for DH at least 1024 bits and for ECDH at least 160 bits). From 2011 through 2013, 80 bits of security strength was considered deprecated, and was disallowed starting January 1, 2014. As of that date, only security strength of at least 112 bits is acceptable. ECDH uses curve sizes of at least 256 bits (that means it has at least 128 bits of security strength), so that is acceptable. However, DH has a range of 1024 to 4096 and that changed to 2048 to 4096 after 2013.

#### 3.1.9.2 SHA-1

From 2011 through 2013, SHA-1 could be used in a deprecated mode for use in digital signature generation. As of Jan. 1, 2014, SHA-1 is no longer allowed for digital signature generation, and it is allowed for legacy use only for digital signature verification.

# 3.2 Control Input Interface

The Control Input Interface are the functions in <u>Algorithm Providers and Properties</u>. Options for control operations are passed as input parameters to these functions.

#### 3.3 Status Output Interface

The Status Output Interface for Kernel Mode Cryptographic Primitives Library is the return value from each export function in the Kernel Mode Cryptographic Primitives Library.

## 3.4 Data Output Interface

The Data Output Interface for Kernel Mode Cryptographic Primitives Library consists of the Kernel Mode Cryptographic Primitives Library export functions except for the Control Input Interfaces. Data is returned to the function's caller via output parameters.

# 3.5 Data Input Interface

The Data Input Interface for Kernel Mode Cryptographic Primitives Library consists of the Kernel Mode Cryptographic Primitives Library export functions except for the Control Input Interfaces. Data and options are passed to the interface as input parameters to the export functions. Data Input is kept separate from Control Input by passing Data Input in separate parameters from Control Input.

# 3.6 Non-Security Relevant Configuration Interfaces

The following interfaces are not cryptographic functions and are used to configure cryptographic providers on the system. Please see <u>https://msdn.microsoft.com</u> for details.

Function Name	Description
BCryptEnumAlgorithms	Enumerates the algorithms for a given set of operations.
BCryptEnumProviders	Returns a list of CNG providers for a given algorithm.
BCryptRegisterConfigChangeNotify	This is deprecated beginning with Windows 10.
BCryptResolveProviders	Resolves queries against the set of providers currently registered on the local system and the configuration information specified in the machine and domain configuration tables, returning an ordered list of references to one or more providers matching the specified criteria.
BCryptAddContextFunctionProvider	Adds a cryptographic function provider to the list of providers that are supported by an existing CNG context.
BCryptRegisterProvider	Registers a CNG provider.
BCryptUnregisterProvider	Unregisters a CNG provider.
BCryptUnregisterConfigChangeNotify	Removes a CNG configuration change event handler. This API differs slightly between User-Mode and Kernel- Mode.
BCryptGetFipsAlgorithmMode CngGetFipsAlgorithmMode	Determines whether Kernel Mode Cryptographic Primitives Library is operating in FIPS mode. Some applications use the value returned by this API to alter their own behavior, such as blocking the use of some SSL versions.
EntropyRegisterCallback	Registers the callback function that will be called in a worker thread after every reseed that the system performs. The callback is merely informational.
BCryptQueryProviderRegistration	Retrieves information about a CNG provider.
BCryptEnumRegisteredProviders	Retrieves information about the registered providers.
BCryptCreateContext	Creates a new CNG configuration context.

© 2023 Microsoft Corporation. All Rights Reserved Page 34 of 54 This Security Policy is non-proprietary and may be reproduced only in its original entirety (without revision).

BCryptDeleteContext	Deletes an existing CNG configuration context.	
BCryptEnumContexts	Obtains the identifiers of the contexts in the specified	
	configuration table.	
BCryptConfigureContext	Sets the configuration information for an existing CNG	
	context.	
BCryptQueryContextConfiguration	Retrieves the current configuration for the specified	
	CNG context.	
BCryptAddContextFunction	Adds a cryptographic function to the list of functions	
	that are supported by an existing CNG context.	
BCryptRemoveContextFunction	Removes a cryptographic function from the list of	
	functions that are supported by an existing CNG	
	context.	
BCryptEnumContextFunctions	Obtains the cryptographic functions for a context in the	
	specified configuration table.	
BCryptConfigureContextFunction	Sets the configuration information for the cryptographic	
	function of an existing CNG context.	
BCryptQueryContextFunctionConfiguration	Obtains the cryptographic function configuration	
	information for an existing CNG context.	
BCryptEnumContextFunctionProviders	Obtains the providers for the cryptographic functions	
	for a context in the specified configuration table.	
BCryptSetContextFunctionProperty	Sets the value of a named property or a cryptographic	
	function in an existing CNG context.	
BCryptQueryContextFunctionProperty	Obtains the value of a named property for a	
	cryptographic function in an existing CNG context.	
BCryptSetAuditingInterface	Sets the auditing interface.	

# 4 Roles, Services and Authentication

# 4.1 Roles

Kernel Mode Cryptographic Primitives Library is a kernel-mode driver that does not interact with the user through any service therefore the module's functions are fully automatic and not configurable. FIPS 140 validations define formal "User" and "Cryptographic Officer" roles. Both roles can use any of this module's services.

# 4.2 Services

Kernel Mode Cryptographic Primitives Library services are:

- 1. Algorithm Providers and Properties This module provides interfaces to register algorithm providers
- 2. Random Number Generation
- 3. Key and Key-Pair Generation
- 4. Key Entry and Output

- 5. Encryption and Decryption
- 6. Hashing and Message Authentication
- 7. Signing and Verification
- 8. Secret Agreement and Key Derivation
- 9. Show Status
- 10. **Self-Tests** The module provides a power-up self-tests service that is automatically executed when the module is loaded into memory. See <u>Self-Tests</u>.
- 11. Zeroizing Cryptographic Material See Cryptographic Key Management

#### 4.2.1 Mapping of Services, Algorithms, and Critical Security Parameters

The following table maps the services to their corresponding algorithms and critical security parameters (CSPs).

Service	Algorithms	CSPs
Algorithm Providers and Properties	None	None
Random Number Generation	AES-256 CTR DRBG NDRNG (allowed, used to provide entropy to DRBG)	AES-CTR DRBG Seed AES-CTR DRBG Entropy Input AES-CTR DRBG V AES-CTR DRBG Key
Key and Key-Pair Generation	RSA, DH, ECDH, ECDSA, RC2, RC4, DES, Triple-DES, AES, and HMAC (RC2, RC4, and DES cannot be used in FIPS mode.)	Symmetric Keys Asymmetric Public Keys Asymmetric Private Keys
Key Entry and Output	SP 800-38F AES Key Wrapping (128, 192, and 256)	Symmetric Keys Asymmetric Public Keys Asymmetric Private Keys
Encryption and Decryption	<ul> <li>Triple-DES with 2 key (encryption disallowed) and 3 key in ECB, CBC, CFB8 and CFB64 modes;</li> <li>AES-128, AES-192, and AES- 256 in ECB, CBC, CFB8, CFB128, and CTR modes;</li> <li>AES-128, AES-192, and AES- 256 in CCM, CMAC, and GMAC modes;</li> <li>AES-128, AES-192, and AES- 256 GCM decryption;</li> <li>NIST SP XTS-AES XTS-128 and XTS-256;</li> <li>SP 800-56B RSADP mod 2048</li> <li>(IEEE 1619-2007 XTS-AES, AES GCM encryption, RC2,</li> </ul>	Symmetric Keys Asymmetric Public Keys Asymmetric Private Keys

#### Table 5

[	RC4, RSA, and DES, which are			
	disallowed in FIPS mode)			
Hashing and Message Authentication	<ul> <li>FIPS 180-4 SHS SHA-1, SHA-256, SHA-384, and SHA-512;</li> <li>FIPS 180-4 SHA-1, SHA-256, SHA-384, SHA-512 HMAC;</li> <li>AES-128, AES-192, and AES-256 in CCM, CMAC, and GMAC;</li> <li>MD5 and HMAC-MD5 (allowed in TLS and EAP-TLS);</li> <li>MD2 and MD4 (disallowed in FIPS mode)</li> </ul>	Symmetric Keys (for HMAC, AES CCM, AES CMAC, and AES GMAC)		
Signing and Verification	<ul> <li>FIPS 186-4 RSA (RSASSA- PKCS1-v1_5 and RSASSA-PSS) digital signature generation and verification with 2048 and 3072 modulus; supporting SHA-1<sup>15</sup>, SHA-256, SHA-384, and SHA-512</li> <li>FIPS 186-4 ECDSA with the following NIST curves: P-256, P-384, P-521</li> </ul>	Asymmetric Public Keys Asymmetric RSA Private Keys Asymmetric ECDSA Public Keys Asymmetric ECDSA Private keys		
Secret Agreement and Key	• KAS – SP 800-56A Diffie-	DH Private and Public Values		
Derivation	<ul> <li>Hellman Key Agreement;</li> <li>Finite Field Cryptography</li> <li>(FFC)</li> <li>KAS – SP 800-56A EC Diffie-</li> </ul>	ECDH Private and Public Values		
	Hellman Key Agreement with the following NIST curves: P- 256, P-384, P-521 and the	IKEv1 and IKEv2 DH shared secrets		
	<ul> <li>FIPS non-Approved curves listed in <u>Non-Approved</u> <u>Algorithms</u></li> <li>SP 800-108 Key Derivation Function (KDF) CMAC-AES (128, 192, 256), HMAC (SHA1, SHA-256, SHA-384, SHA-512)</li> <li>SP 800-132 PBKDF</li> <li>SP 800-135 IKEv1 and IKEv2 KDF primitives</li> <li>Legacy CAPI KDF (cannot be used in FIPS mode)</li> </ul>	TLS Pre-Master Secret		

<sup>&</sup>lt;sup>15</sup> SHA-1 is only acceptable for legacy signature verification.

	<ul> <li>HKDF (cannot be used in FIPS mode)</li> </ul>	
Show Status	None	None
Self-Tests	See Section 8 Self-Tests for the list of algorithms	None
Zeroizing Cryptographic Material	None	None

#### 4.2.2 Mapping of Services, Export Functions, and Invocations

The following table maps the services to their corresponding export functions and invocations.

Service	Export Functions	Invocations
Algorithm Providers and	BCryptOpenAlgorithmProvider	This service is executed
Properties	BCryptCloseAlgorithmProvider	whenever one of these
	BCryptSetProperty	exported functions is called.
	BCryptGetProperty	
	BCryptFreeBuffer	
Random Number Generation	BcryptGenRandom	This service is executed
	SystemPrng	whenever one of these
	EntropyRegisterSource	exported functions is called.
	EntropyUnregisterSource	
	EntropyProvideData	
	EntropyPoolTriggerReseedForlum	
Key and Key-Pair Generation	BCryptGenerateSymmetricKey	This service is executed
	BCryptGenerateKeyPair	whenever one of these
	BCryptFinalizeKeyPair	exported functions is called.
	BCryptDuplicateKey	
	BCryptDestroyKey	
Key Entry and Output	BCryptImportKey	This service is executed
	BCryptImportKeyPair	whenever one of these
	BCryptExportKey	exported functions is called.
Encryption and Decryption	BCryptEncrypt	This service is executed
	BCryptDecrypt	whenever one of these
		exported functions is called.
Hashing and Message	BCryptCreateHash	This service is executed
Authentication	BCryptHashData	whenever one of these
	BCryptDuplicateHash	exported functions is called.
	BCryptFinishHash	
	BCryptDestroyHash	
	BCryptHash	
	BCryptCreateMultiHash	
	BCryptProcessMultiOperations	
Signing and Verification	BCryptSignHash	This service is executed
_	BCryptVerifySignature	whenever one of these
		exported functions is called.

#### Table 6

© 2023 Microsoft Corporation. All Rights Reserved Page 38 of 54 This Security Policy is non-proprietary and may be reproduced only in its original entirety (without revision).

Secret Agreement and Key	BCryptSecretAgreement	This service is executed
Derivation	BCryptDeriveKey	whenever one of these
	BCryptDestroySecret	exported functions is called.
	BCryptKeyDerivation	
	BCryptDeriveKeyPBKDF2	
Show Status	All Exported Functions	This service is executed upon
		completion of an exported
		function.
Self-Tests	DriverEntry	This service is executed upon
		startup of this module.
Zeroizing Cryptographic Material	BCryptDestroyKey	This service is executed
	BCryptDestroySecret	whenever one of these
		exported functions is called.

#### 4.2.3 Non-Approved Services

The following table lists other non-security relevant or non-approved APIs exported from the crypto module.

#### Table 7

Function Name	Description
BCryptDeriveKeyCapi	Derives a key from a hash value. This function is provided as a helper function to assist in migrating from legacy Cryptography API (CAPI) to CNG.
BCRYPT_KDF_HKDF	Derives a key from a hash value. This function is provided to support potential enhancements to Windows.
SslDecryptPacket	Supports Secure Sockets Layer (SSL) protocol
SslEncryptPacket	functionality. These functions are non-approved.
SslExportKey	
SslFreeObject	
SslImportKey	
SslLookupCipherLengths	
SslLookupCipherSuiteInfo	
SslOpenProvider	
SslIncrementProviderReferenceCount	
SslDecrementProviderReferenceCount	

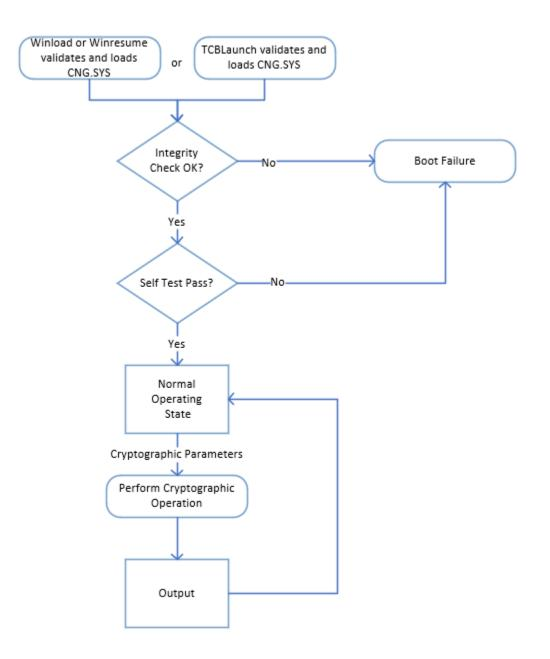
#### 4.3 Authentication

The module does not provide authentication. Roles are implicitly assumed based on the services that are executed.

# 5 Finite State Model

### 5.1 Specification

The following diagram shows the finite state model for Kernel Mode Cryptographic Primitives Library:



# 6 Operational Environment

The operational environment for Kernel Mode Cryptographic Primitives Library is the Windows 10 operating system running on a supported hardware platform.

#### 6.1 Single Operator

The for Kernel Mode Cryptographic Primitives Library is loaded into kernel memory as part of the boot process and before the logon component is initialized. The "single operator" for the module is the Windows Kernel.

### 6.2 Cryptographic Isolation

In the Windows operating system, all kernel-mode modules, including CNG.SYS, are loaded into the Windows Kernel (ntoskrnl.exe) which executes as a single process. The Windows operating system environment enforces process isolation from user-mode processes including memory and CPU scheduling between the kernel and user-mode processes.

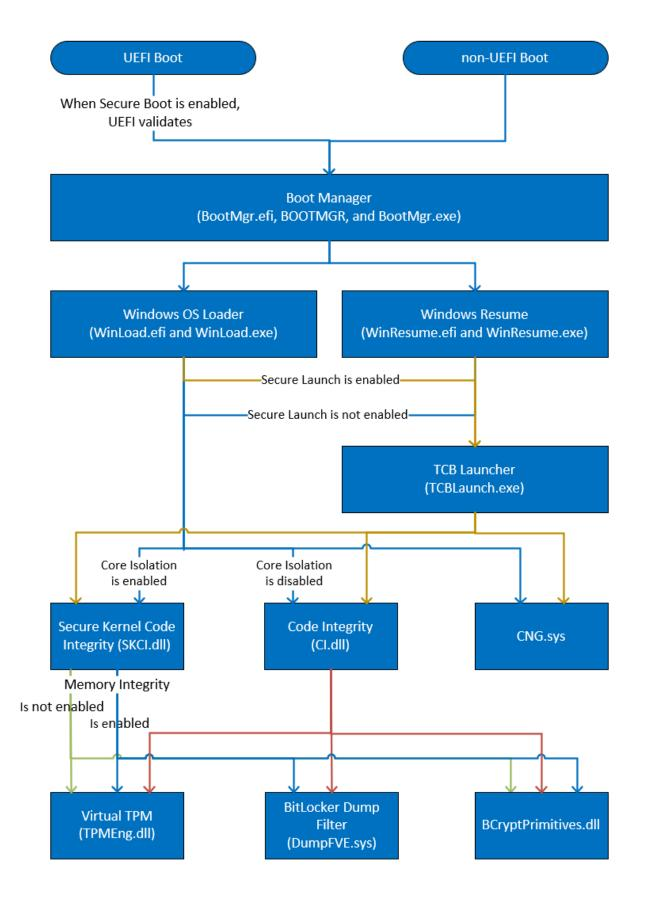
## 6.3 Integrity Chain of Trust

Windows uses several mechanisms to provide integrity verification depending on the stage in the boot sequence and also on the hardware and configuration. The following diagram describes the Integrity Chain of trust for each supported configuration for the following versions:

- Windows 10 and Windows Server version 1909 build 10.0.18363
- Windows 10 and Windows Server version 2004 build 10.0.19041

For the supported configurations of the following Windows version, TCB Launcher is excluded, but the remainder of the Integrity Chain of Trust diagram applies.

Windows 10 and Windows Server version 1903 build 10.0.18362



© 2023 Microsoft Corporation. All Rights Reserved

Page 42 of 54

This Security Policy is non-proprietary and may be reproduced only in its original entirety (without revision).

Note that TCB Launcher was not tested for Windows 10 and Windows Server version 1903 (build 10.0.18362). The scope of this validation only includes TCB Launcher in the Integrity Chain of Trust for the applicable tested configurations for Windows 10 and Windows Server version 1909 (build 10.0.18363) and Windows 10 and Windows Server version 2004 (build 10.0.19041).

The integrity of the Kernel Mode Cryptographic Primitives Library module is checked by the Windows OS Loader, Windows Resume, or TCB Launcher before it is loaded into ntoskrnl.exe.

Windows binaries include a SHA-256 hash of the binary signed with the 2048 bit Microsoft RSA codesigning key (i.e., the key associated with the Microsoft code-signing certificate). The integrity check uses the public key component of the Microsoft code signing certificate to verify the signed hash of the binary.

#### **Cryptographic Key Management** 7

The Kernel Mode Cryptographic Primitives Library crypto module uses the following critical security parameters (CSPs) for FIPS Approved security functions:

Security Relevant Data Item	Description
Symmetric encryption/decryption keys	Keys used for AES or Triple-DES encryption/decryption. Key sizes for AES are 128, 192, and 256 bits, and key sizes for Triple-DES are 192 and 128 bits.
HMAC keys	Keys used for HMAC-SHA1, HMAC-SHA256, HMAC- SHA384, and HMAC-SHA512
Asymmetric ECDSA Public Keys	Keys used for the verification of ECDSA digital signatures. Curve sizes are P-256, P-384, and P-521.
Asymmetric ECDSA Private Keys	Keys used for the calculation of ECDSA digital signatures. Curve sizes are P-256, P-384, and P-521.
Asymmetric RSA Public Keys	Keys used for the verification of RSA digital signatures. Key sizes are 2048 and 3072 bits. These keys can be produced using RSA Key Generation.
Asymmetric RSA Private Keys	Keys used for the calculation of RSA digital signatures. Key sizes are 2048 and 3072 bits. These keys can be produced using RSA Key Generation.
AES-CTR DRBG Entropy Input	A secret value that is at least 256 bits and maintained internal to the module that provides the entropy material for AES-CTR DRBG output <sup>16</sup>

#### Table 8

© 2023 Microsoft Corporation. All Rights Reserved

Page 43 of 54 This Security Policy is non-proprietary and may be reproduced only in its original entirety (without revision).

<sup>&</sup>lt;sup>16</sup> Microsoft Common Criteria Windows Security Target, Page 29.

AES-CTR DRBG Seed	A 384 bit secret value maintained internal to the module that provides the seed material for AES- CTR DRBG output <sup>17</sup>
AES-CTR DRBG V	A 128 bit secret value maintained internal to the module that provides the entropy material for AES-CTR DRBG output <sup>18</sup>
AES-CTR DRBG Key	A 256 bit secret value maintained internal to the module that provides the entropy material for AES-CTR DRBG output <sup>19</sup>
DH Private and Public values	Private and public values used for Diffie-Hellman key establishment. Key sizes are 2048 to 4096 bits.
ECDH Private and Public values	Private and public values used for EC Diffie- Hellman key establishment. Curve sizes are P-256, P-384, and P-521 and the ones listed in section 2.3.
IKEv1 and IKEv2 DH shared secrets	Diffie-Hellman shared secret lengths are 2048 (SHA 256), 256 (SHA 256 ), and 384 (SHA 384 ).
TLS pre-master secret	Shared secret input into TLS KDF. Key size can be 256, 384, or 2048 bits.

### 7.1 Access Control Policy

The Kernel Mode Cryptographic Primitives Library crypto module allows controlled access to the security relevant data items contained within it. The following table defines the access that a service has to each. The permissions are categorized as a set of four separate permissions: read (r), write (w), execute (x), delete (d). If no permission is listed, the service has no access to the item.

#### Table 9

Kernel Mode Cryptographic Primitives Library crypto module Service Access Policy	Symmetric encryption/decryption keys	H MAC keys	Asymmetric ECDSA Public keys	Asymmetric ECDSA Private keys	Asymmetric RSA Public Keys	Asymmetric RSA Private Keys	DH Public and Private values	ECDH Public and Private values	AES-CTR DRBG Seed, AES-CTR DRBG Entropy Input, AES-CTR DRBG V, & AES- CTR DRBG key	IKEv1 & IKEv2 DH Shared Secret	TLS Pre-Master Secret
Algorithm Providers and Properties											
Random Number Generation									х		

<sup>&</sup>lt;sup>17</sup> <u>Recommendation for Random Number Generation Using Deterministic Random Bit Generators</u>, NIST SP 800-90A Revision 1, page 49.

<sup>19</sup> Ibid.

<sup>&</sup>lt;sup>18</sup> Ibid.

<sup>© 2023</sup> Microsoft Corporation. All Rights Reserved

Key and Key-Pair Generation	wd	w d	х								
Key Entry and Output	rw										
Encryption and Decryption	х										
Hashing and Message Authentication		wx									
Signing and Verification			х	х	х	х			х		
Secret Agreement and Key Derivation							х	х	х	x	х
Show Status											
Self-Tests											
Zeroizing Cryptographic Material	wd	w d	wd	wd	wd						

### 7.2 Key Material

When Kernel Mode Cryptographic Primitives Library is loaded in the Windows 10 operating system kernel, no keys exist within it. A kernel module is responsible for importing keys into Kernel Mode Cryptographic Primitives Library or using Kernel Mode Cryptographic Primitives Library's functions to generate keys.

### 7.3 Key Generation

Kernel Mode Cryptographic Primitives Library can create and use keys for the following algorithms: RSA, DH, ECDH, ECDSA, RC2, RC4, DES, Triple-DES, AES, and HMAC. However, RC2, RC4, and DES are disallowed in FIPS mode.

Random keys can be generated by calling the BCryptGenerateSymmetricKey() and BCryptGenerateKeyPair() functions. Random data generated by the BCryptGenRandom() function is provided to BCryptGenerateSymmetricKey() function to generate symmetric keys. DES, Triple-DES, AES, RSA, ECDSA, DH, and ECDH keys and key-pairs are generated following the techniques given in SP 800-56Ar2 (Section 5.8.1).

Keys generated while not operating in the FIPS mode of operation cannot be used in FIPS mode, and vice versa.

### 7.4 Key Establishment

In its Approved mode of operation, the Kernel Mode Cryptographic Primitives Library supports approved Diffie-Hellman key agreement (DH), Elliptic Curve Diffie-Hellman key agreement (ECDH), manual methods to establish keys, and the following Approved key derivation functions (KDFs) to derive key material from a specified secret value or password.

- BCRYPT\_KDF\_SP80056A\_CONCAT. This KDF supports the Concatenation KDF as specified in SP 800-56A (Section 5.8.1).
- BCRYPT\_SP80056A\_CONCAT\_ALGORITHM. This KDF supports the Concatenation KDF as specified in SP 800-56Ar2 (Section 5.8.1).
- BCRYPT\_KDF\_HASH. This KDF supports FIPS approved SP800-56A (Section 5.8) key derivation.
- BCRYPT\_KDF\_HMAC. This KDF supports the IPsec IKEv1 key derivation that is non-Approved but is an allowed legacy implementation in FIPS mode when used to establish keys for IKEv1 as per scenario 4 of IG D.8.
- BCRYPT\_SP800108\_CTR\_HMAC\_ALGORITHM. This KDF supports the counter-mode variant of the KDF specified in SP 800-108 (Section 5.1) with HMAC as the underlying PRF.
- BCRYPT\_PBKDF2\_ALGORITHM. This KDF supports the Password Based Key Derivation Function specified in SP 800-132 (Section 5.3).

The following non-Approved key establishment methods are supported by the module, but disallowed in FIPS mode.

• RSA key transport

The following non-Approved KDFs are supported by the module, but disallowed in FIPS mode.

- BCRYPT\_KDF\_HASH. This KDF implements X9.63 and X9.42 key derivation.
- Industry standard KDF, HKDF (CNG flag BCRYPT\_KDF\_HKDF), and the legacy proprietary CryptDerive Key KDF, (BCRYPT\_CAPI\_KDF\_ALGORITHM, described at <u>https://learn.microsoft.com/en-us/windows/win32/api/wincrypt/nf-wincrypt-cryptderivekey.</u>

#### 7.4.1 NIST SP 800-132 Password Based Key Derivation Function (PBKDF)

There are two options presented in NIST SP 800-132, pages 8 – 10, that are used to derive the Data Protection Key (DPK) from the Master Key. With the Kernel Mode Cryptographic Primitives Library, it is up to the caller to select the option to generate/protect the DPK. For example, DPAPI uses option 2a. Kernel Mode Cryptographic Primitives Library provides all the building blocks for the caller to select the desired option.

The Kernel Mode Cryptographic Primitives Library supports the following HMAC hash functions as parameters for PBKDF:

- SHA-1 HMAC
- SHA-256 HMAC
- SHA-384 HMAC
- SHA-512 HMAC

Keys derived from passwords, as described in SP 800-132, may only be used for storage applications. In order to run in a FIPS Approved manner, strong passwords must be used and they may only be used for

storage applications. The password/passphrase length is enforced by the caller of the PBKDF interfaces when the password/passphrase is created and not by this cryptographic module.<sup>20</sup>

#### 7.4.2 NIST SP 800-38F AES Key Wrapping

As outlined in FIPS 140-2 IG, D.2 and D.9, AES key wrapping serves as a form of key transport, which in turn is a form of key establishment. This implementation of AES key wrapping is in accordance with NIST SP 800-38F Recommendation for Block Cipher Modes of Operation: Methods for Key Wrapping.

### 7.5 Key Entry and Output

Keys can be both exported and imported out of and into Kernel Mode Cryptographic Primitives Library via BCryptExportKey(), BCryptImportKey(), and BCryptImportKeyPair() functions.

Symmetric key entry and output can also be done by exchanging keys using the recipient's asymmetric public key via BCryptSecretAgreement() and BCryptDeriveKey() functions.

Exporting the RSA private key by supplying a blob type of BCRYPT\_PRIVATE\_KEY\_BLOB, BCRYPT\_RSAFULLPRIVATE\_BLOB, or BCRYPT\_RSAPRIVATE\_BLOB to BCryptExportKey() is not allowed in FIPS mode.

#### 7.6 Key Storage

Kernel Mode Cryptographic Primitives Library does not provide persistent storage of keys.

#### 7.7 Key Archival

Kernel Mode Cryptographic Primitives Library does not directly archive cryptographic keys. A user may choose to export a cryptographic key (cf. "Key Entry and Output" above), but management of the secure archival of that key is the responsibility of the user. All key copies inside Kernel Mode Cryptographic Primitives Library are destroyed and their memory location zeroized after used. It is the caller's responsibility to maintain the security of keys when the keys are outside Kernel Mode Cryptographic Primitives Library.

#### 7.8 Key Zeroization

All keys are destroyed and their memory location zeroized when the operator calls BCryptDestroyKey() or BCryptDestroySecret() on that key handle.

<sup>&</sup>lt;sup>20</sup> The probability of guessing a password is determined by its length and complexity, an organization should define a policy for these based based their threat model, suh as the example guidance in NIST SP800-63b, Appendix A.

# 8 Self-Tests

#### 8.1 Power-On Self-Tests

The Kernel Mode Cryptographic Primitives Library module implements Known Answer Test (KAT) functions when the module is loaded into ntoskrnl.exe at boot time and the default driver entry point, DriverEntry, is called.

Kernel Mode Cryptographic Primitives Library performs the following power-on (startup) self-tests:

- HMAC (SHA-1, SHA-256, and SHA-512) Known Answer Tests
- Triple-DES encrypt/decrypt ECB Known Answer Tests
- AES-128 encrypt/decrypt ECB Known Answer Tests
- AES-128 encrypt/decrypt CCM Known Answer Tests
- AES-128 encrypt/decrypt CBC Known Answer Tests
- AES-128 CMAC Known Answer Test
- AES-128 encrypt/decrypt GCM Known Answer Tests
- XTS-AES encrypt/decrypt Known Answer Tests
- RSA sign/verify Known Answer Tests using RSA\_SHA256\_PKCS1 signature generation and verification
- ECDSA sign/verify Known Answer Tests on P256 curve
- DH secret agreement Known Answer Test with 2048-bit key
- ECDH secret agreement Known Answer Test on P256 curve
- SP 800-90A AES-256 counter mode DRBG Known Answer Tests (instantiate, generate and reseed)
- SP 800-108 KDF Known Answer Test
- SP 800-132 PBKDF Known Answer Test
- SHA-256 Known Answer Test
- SHA-512 Known Answer Test
- SP800-135 TLS 1.0/1.1 KDF Known Answer Test
- SP800-135 TLS 1.2 KDF Known Answer Test
- IKE SP800\_135 KDF Known Answer Test

In any self-test fails, the Kernel Mode Cryptographic Primitives Library module does not load, an error code is returned to ntoskrnl.exe, and the computer will fail to boot.

### 8.2 Conditional Self-Tests

Kernel Mode Cryptographic Primitives Library performs pair-wise consistency checks upon each invocation of RSA, ECDH, and ECDSA key-pair generation and import as defined in FIPS 140-2.

ECDH key usage assurances are performed according to NIST SP 800-56A sections 5.5.2, 5.6.2, and 5.6.3.

A Continuous Random Number Generator Test (CRNGT) and the DRBG health tests are performed for SP 800-90A AES-256 CTR DRBG.

A CRNGT is performed for the non-approved NDRNG per FIPS 140-2 IG 9.8.

When BCRYPT\_ENABLE\_INCOMPATIBLE\_FIPS\_CHECKS flag (required by policy) is used with BCryptGenerateSymmetricKey, then the XTS-AES Key\_1 ≠ Key\_2 check is performed in compliance with FIPS 140-2 IG A.9.

If the conditional self-test fails the function returns the status code STATUS\_INTERNAL\_ERROR.

#### 9 Design Assurance

The secure installation, generation, and startup procedures of this cryptographic module are part of the overall operating system secure installation, configuration, and startup procedures for the Windows 10 operating system.

The Windows 10 operating system must be pre-installed on a computer by an OEM, installed by the end-user, by an organization's IT administrator, or updated from a previous Windows 10 version downloaded from Windows Update.

An inspection of authenticity of the physical medium can be made by following the guidance at this Microsoft web site: <u>https://www.microsoft.com/en-us/howtotell/default.aspx</u>

The installed version of Windows 10 must be verified to match the version that was validated. See <u>Appendix A – How to Verify Windows Versions and Digital Signatures</u> for details on how to do this.

For Windows Updates, the client only accepts binaries signed by Microsoft certificates. The Windows Update client only accepts content whose SHA-2 hash matches the SHA-2 hash specified in the metadata. All metadata communication is done over a Secure Sockets Layer (SSL) port. Using SSL ensures that the client is communicating with the real server and so prevents a spoof server from sending the client harmful requests. The version and digital signature of new cryptographic module releases must be verified to match the version that was validated. See <u>Appendix A – How to Verify</u> <u>Windows Versions and Digital Signatures</u> for details on how to do this.

### **10 Mitigation of Other Attacks**

The following table lists the mitigations of other attacks for this cryptographic module:

Algorithm	Protected Against	Mitigation
SHA1	Timing Analysis Attack	Constant time implementation
	Cache Attack	Memory access pattern is independent of any confidential data
SHA2	Timing Analysis Attack	Constant time implementation
	Cache Attack	Memory access pattern is independent of any confidential data

#### Table 10

© 2023 Microsoft Corporation. All Rights Reserved Page 49 of 54 This Security Policy is non-proprietary and may be reproduced only in its original entirety (without revision).

Triple-DES	Timing Analysis Attack	Constant time implementation
AES	Timing Analysis Attack	Constant time implementation
	Cache Attack	Memory access pattern is independent of any confidential data
		Protected against cache attacks only when used with AES NI

## **11 Security Levels**

The security level for each FIPS 140-2 security requirement is given in the following table.

#### Table 11

Security Requirement	Security Level
Overall	1
Cryptographic Module Specification	1
Cryptographic Module Ports and Interfaces	1
Roles, Services, and Authentication	1
Finite State Model	1
Physical Security	NA
Operational Environment	1
Cryptographic Key Management	1
EMI/EMC	1
Self-Tests	1
Design Assurance	2
Mitigation of Other Attacks	1

# **12 Additional Details**

For the latest information on Microsoft Windows, check out the Microsoft web site at:

https://www.microsoft.com/en-us/windows

For more information about FIPS 140 validations of Microsoft products, please see:

https://docs.microsoft.com/en-us/windows/security/threat-protection/fips-140-validation

# **13** Appendix A – How to Verify Windows Versions and Digital Signatures

#### **13.1 How to Verify Windows Versions**

The installed version of Windows 10 OEs must be verified to match the version that was validated using the following method:

- 1. In the Search box type "cmd" and open the Command Prompt desktop app.
- 2. The command window will open.
- 3. At the prompt, enter "ver".
- 4. The version information will be displayed in a format like this: Microsoft Windows [Version 10.0.xxxxx]

If the version number reported by the utility matches the expected output, then the installed version has been validated to be correct.

## **13.2 How to Verify Windows Digital Signatures**

After performing a Windows Update that includes changes to a cryptographic module, the digital signature and file version of the binary executable file must be verified. This is done like so:

- 1. Open a new window in Windows Explorer.
- 2. Type "C:\Windows\" in the file path field at the top of the window.
- 3. Type the cryptographic module binary executable file name (for example, "CNG.SYS") in the search field at the top right of the window, then press the Enter key.
- 4. The file will appear in the window.
- 5. Right click on the file's icon.
- 6. Select Properties from the menu and the Properties window opens.
- 7. Select the Details tab.
- 8. Note the File version Property and its value, which has a number in this format: xx.x.xxxxx.xxxx.
- 9. If the file version number matches one of the version numbers that appear at the start of this security policy document, then the version number has been verified.
- 10. Select the Digital Signatures tab.
- 11. In the Signature list, select the Microsoft Windows signer.
- 12. Click the Details button.
- 13. Under the Digital Signature Information, you should see: "This digital signature is OK." If that condition is true, then the digital signature has been verified.

# **14 Appendix B – References**

This table lists the specifications for each elliptic curve in section 2.3

Table 11

Curve	Specification
Curve25519	https://cr.yp.to/ecdh/curve25519-20060209.pdf
brainpoolP160r1	http://www.ecc-brainpool.org/download/Domain-parameters.pdf
brainpoolP192r1	http://www.ecc-brainpool.org/download/Domain-parameters.pdf
brainpoolP192t1	http://www.ecc-brainpool.org/download/Domain-parameters.pdf
brainpoolP224r1	http://www.ecc-brainpool.org/download/Domain-parameters.pdf
brainpoolP224t1	http://www.ecc-brainpool.org/download/Domain-parameters.pdf
brainpoolP256r1	http://www.ecc-brainpool.org/download/Domain-parameters.pdf
brainpoolP256t1	http://www.ecc-brainpool.org/download/Domain-parameters.pdf
brainpoolP320r1	http://www.ecc-brainpool.org/download/Domain-parameters.pdf
brainpoolP320t1	http://www.ecc-brainpool.org/download/Domain-parameters.pdf
brainpoolP384r1	http://www.ecc-brainpool.org/download/Domain-parameters.pdf
brainpoolP384t1	http://www.ecc-brainpool.org/download/Domain-parameters.pdf
brainpoolP512r1	http://www.ecc-brainpool.org/download/Domain-parameters.pdf
brainpoolP512t1	http://www.ecc-brainpool.org/download/Domain-parameters.pdf
ec192wapi	http://www.gbstandards.org/GB_standards/GB_standard.asp?id=900
	(The GB standard is available here for purchase)
nistP192	http://csrc.nist.gov/groups/ST/toolkit/documents/dss/NISTReCur.pdf
nistP224	http://csrc.nist.gov/groups/ST/toolkit/documents/dss/NISTReCur.pdf
numsP256t1	https://www.microsoft.com/en-us/research/wp-
	content/uploads/2016/02/curvegen.pdf
numsP384t1	https://www.microsoft.com/en-us/research/wp-
	content/uploads/2016/02/curvegen.pdf
numsP512t1	https://www.microsoft.com/en-us/research/wp-
	content/uploads/2016/02/curvegen.pdf
secP160k1	http://www.secg.org/sec2-v2.pdf
secP160r1	http://www.secg.org/sec2-v2.pdf
secP160r2	http://www.secg.org/sec2-v2.pdf
secP192k1	http://www.secg.org/sec2-v2.pdf
secP192r1	http://www.secg.org/sec2-v2.pdf
secP224k1	http://www.secg.org/sec2-v2.pdf
secP224r1	http://www.secg.org/sec2-v2.pdf
secP256k1	http://www.secg.org/sec2-v2.pdf
secP256r1	http://www.secg.org/sec2-v2.pdf
secP384r1	http://www.secg.org/sec2-v2.pdf
secP521r1	http://www.secg.org/sec2-v2.pdf
wtls12	http://www.openmobilealliance.org/tech/affiliates/wap/wap-261-wtls-
	<u>20010406-a.pdf</u>
wtls7	http://www.openmobilealliance.org/tech/affiliates/wap/wap-261-wtls-
	<u>20010406-a.pdf</u>

Curve	Specification
wtls9	http://www.openmobilealliance.org/tech/affiliates/wap/wap-261-wtls-
	<u>20010406-a.pdf</u>
x962P192v1	https://global.ihs.com/doc_detail.cfm?&item_s_key=00325725&item_key_d
	<pre>ate=941231&amp;input_doc_number=ANSI%20X9%2E62&amp;input_doc_title=</pre>
	(The ANSI X9.62 standard is available here for purchase)
x962P192v2	https://global.ihs.com/doc_detail.cfm?&item_s_key=00325725&item_key_d
	<pre>ate=941231&amp;input_doc_number=ANSI%20X9%2E62&amp;input_doc_title=</pre>
	(The ANSI X9.62 standard is available here for purchase)
x962P192v3	https://global.ihs.com/doc_detail.cfm?&item_s_key=00325725&item_key_d
	ate=941231&input_doc_number=ANSI%20X9%2E62&input_doc_title=
	(The ANSI X9.62 standard is available here for purchase)
x962P239v1	https://global.ihs.com/doc_detail.cfm?&item_s_key=00325725&item_key_d
	<pre>ate=941231&amp;input_doc_number=ANSI%20X9%2E62&amp;input_doc_title=</pre>
	(The ANSI X9.62 standard is available here for purchase)
x962P239v2	https://global.ihs.com/doc_detail.cfm?&item_s_key=00325725&item_key_d
	<pre>ate=941231&amp;input_doc_number=ANSI%20X9%2E62&amp;input_doc_title=</pre>
	(The ANSI X9.62 standard is available here for purchase)
x962P239v3	https://global.ihs.com/doc_detail.cfm?&item_s_key=00325725&item_key_d
	<pre>ate=941231&amp;input_doc_number=ANSI%20X9%2E62&amp;input_doc_title=</pre>
	(The ANSI X9.62 standard is available here for purchase)
x962P256v1	https://global.ihs.com/doc_detail.cfm?&item_s_key=00325725&item_key_d
	<pre>ate=941231&amp;input_doc_number=ANSI%20X9%2E62&amp;input_doc_title=</pre>
	(The ANSI X9.62 standard is available here for purchase)