

Microsoft Windows FIPS 140 Validation

Microsoft Windows 10 (May 2019 Update, November 2019 Update and May 2020 Update)

Microsoft Windows Server (versions 1903, 1909, and 2004)

Non-Proprietary

Security Policy Document

Version Number	1.3
Updated On	May 19, 2023

The information contained in this document represents the current view of Microsoft Corporation on the issues discussed as of the date of publication. Because Microsoft must respond to changing market conditions, it should not be interpreted to be a commitment on the part of Microsoft, and Microsoft cannot guarantee the accuracy of any information presented after the date of publication.

This document is for informational purposes only. MICROSOFT MAKES NO WARRANTIES, EXPRESS OR IMPLIED, AS TO THE INFORMATION IN THIS DOCUMENT.

Complying with all applicable copyright laws is the responsibility of the user. This work is licensed under the Creative Commons Attribution-NoDerivs-NonCommercial License (which allows redistribution of the work). To view a copy of this license, visit http://creativecommons.org/licenses/by-nd-nc/1.0/ or send a letter to Creative Commons, 559 Nathan Abbott Way, Stanford, California 94305, USA.

Microsoft may have patents, patent applications, trademarks, copyrights, or other intellectual property rights covering subject matter in this document. Except as expressly provided in any written license agreement from Microsoft, the furnishing of this document does not give you any license to these patents, trademarks, copyrights, or other intellectual property.

© 2023 Microsoft Corporation. All rights reserved.

Microsoft, Windows, the Windows logo, Windows Server, and BitLocker are either registered trademarks or trademarks of Microsoft Corporation in the United States and/or other countries.

The names of actual companies and products mentioned herein may be the trademarks of their respective owners.

Version History

Version	Date	Summary of changes
1.0	November 4, 2020	Draft sent to NIST CMVP
1.1	October 14, 2022	Updates in response to NIST comments
1.2	January 13, 2023	Updates in response to NIST comments
1.3	May 19, 2023	Updates in response to NIST comments

TABLE OF CONTENTS

SECUR	ITY POLICY DOCUMENT	1
<u>VERSIO</u>	N HISTORY	3
<u>1</u>	INTRODUCTION	8
1.1	LIST OF CRYPTOGRAPHIC MODULE BINARY EXECUTABLES	
1.2	VALIDATED PLATFORMS	
1.3	CONFIGURE WINDOWS TO USE FIPS-APPROVED CRYPTOGRAPHIC ALGORITHMS	9
<u>2</u>	CRYPTOGRAPHIC MODULE SPECIFICATION	15
2.1	CRYPTOGRAPHIC BOUNDARY	15
2.2	FIPS 140-2 APPROVED ALGORITHMS	16
2.3	NON-APPROVED ALGORITHMS	18
2.4	FIPS 140-2 APPROVED ALGORITHMS FROM BOUNDED MODULES	20
2.5	CRYPTOGRAPHIC BYPASS	20
2.6	HARDWARE COMPONENTS OF THE CRYPTOGRAPHIC MODULE	20
<u>3</u>	CRYPTOGRAPHIC MODULE PORTS AND INTERFACES	21
3.1	EXPORT FUNCTIONS	21
3.2	CNG PRIMITIVE FUNCTIONS	22
3.2.1	ALGORITHM PROVIDERS AND PROPERTIES	23
3.2.1.1	BCryptOpenAlgorithmProvider	23
3.2.1.2	BCryptCloseAlgorithmProvider	23
3.2.1.3	BCryptSetProperty	23
3.2.1.4	BCryptGetProperty	23
3.2.1.5	BCryptFreeBuffer	24
3.2.2	Key and Key-Pair Generation	24
3.2.2.1	BCryptGenerateSymmetricKey	24
3.2.2.2	BCryptGenerateKeyPair	24
3.2.2.3	BCryptFinalizeKeyPair	25
3.2.2.4	BCryptDuplicateKey	25
3.2.2.5	BCryptDestroyKey	25
3.2.3	RANDOM NUMBER GENERATION	26
3.2.3.1	BCryptGenRandom	26
3.2.4	KEY ENTRY AND OUTPUT	26

3.2.4.1	BCryptImportKey	26
3.2.4.2	BCryptImportKeyPair	26
3.2.4.3	BCryptExportKey	27
3.2.5	ENCRYPTION AND DECRYPTION	27
3.2.5.1	BCryptEncrypt	27
3.2.5.2	BCryptDecrypt	27
3.2.6	HASHING AND MESSAGE AUTHENTICATION	28
3.2.6.1	BCryptCreateHash	28
3.2.6.2	BCryptHashData	28
3.2.6.3	BCryptDuplicateHash	28
3.2.6.4	BCryptFinishHash	28
3.2.6.5	BCryptDestroyHash	29
3.2.6.6	BCryptHash	29
3.2.6.7	BCryptCreateMultiHash	29
3.2.6.8	BCryptProcessMultiOperations	29
3.2.7	SIGNING AND VERIFICATION	30
3.2.7.1	BCryptSignHash	30
3.2.7.2	BCryptVerifySignature	30
3.2.8	SECRET AGREEMENT AND KEY DERIVATION	30
3.2.8.1	BCryptSecretAgreement	30
3.2.8.2	BCryptDeriveKey	30
3.2.8.3	BCryptDestroySecret	31
3.2.8.4	BCryptKeyDerivation	31
3.2.8.5	BCryptDeriveKeyPBKDF2	31
3.2.9	CRYPTOGRAPHIC TRANSITIONS	32
3.2.9.1	Bit Strengths of DH and ECDH	32
3.2.9.2	SHA-1	32
3.3	CONTROL INPUT INTERFACE	32
3.4	STATUS OUTPUT INTERFACE	32
3.5	DATA OUTPUT INTERFACE	32
3.6	DATA INPUT INTERFACE	32
3.7	NON-SECURITY RELEVANT CONFIGURATION INTERFACES	32
<u>4</u>	ROLES, SERVICES AND AUTHENTICATION	34
4.1	ROLES	34
4.2	Services	34
4.2.1	Mapping of Services, Algorithms, and Critical Security Parameters	34
4.2.2	Mapping of Services, Export Functions, and Invocations	36
4.2.3	Non-Approved Services	37
4.3	AUTHENTICATION	38

<u>5</u>	FINITE STATE MODEL	<u> 38</u>
5.1	SPECIFICATION	38
<u>6</u>	OPERATIONAL ENVIRONMENT	<u>39</u>
6.1	SINGLE OPERATOR	39
6.2	CRYPTOGRAPHIC ISOLATION	39
6.3	Integrity Chain of Trust	10
<u>7</u>	CRYPTOGRAPHIC KEY MANAGEMENT4	<u>12</u>
7.1	ACCESS CONTROL POLICY	13
7.2	KEY MATERIAL	14
7.3	KEY GENERATION	14
7.4	KEY ESTABLISHMENT	14
7.4.1	NIST SP 800-132 PASSWORD BASED KEY DERIVATION FUNCTION (PBKDF)	15
7.4.2	NIST SP 800-38F AES KEY WRAPPING4	16
7.5	KEY ENTRY AND OUTPUT4	16
7.6	KEY STORAGE4	1 6
7.7	KEY ARCHIVAL	16
7.8	KEY ZEROIZATION	16
<u>8</u>	SELF-TESTS	<u>16</u>
8.1	Power-On Self-Tests	1 6
8.2	CONDITIONAL SELF-TESTS	17
<u>9</u>	DESIGN ASSURANCE	<u>17</u>
<u>10</u>	MITIGATION OF OTHER ATTACKS	<u> 18</u>
<u>11</u>	SECURITY LEVELS	<u>18</u>
<u>12</u>	ADDITIONAL DETAILS	<u>19</u>
<u>13</u>	APPENDIX A – HOW TO VERIFY WINDOWS VERSIONS AND DIGITAL SIGNATURES	<u>50</u>
13.1	How to Verify Windows Versions	50

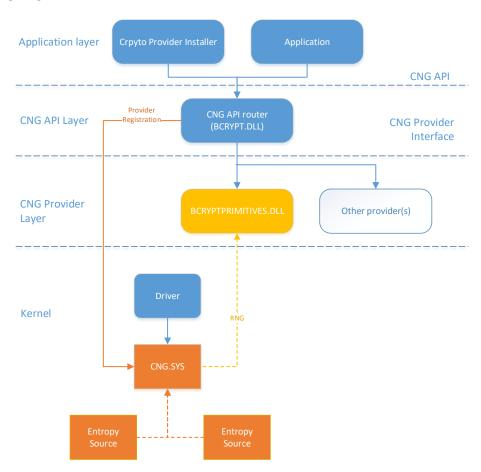
13.2	How to Verify Windows Digital Signatures	50
	A DOCUMENT OF THE PROPERTY OF	-4
<u>14</u>	APPENDIX B – REFERENCES	51

1 Introduction

The Microsoft Windows Cryptographic Primitives Library is a general purpose, software-based cryptographic module. Cryptographic Primitives Library provides cryptographic services to user-mode applications running on the Windows operating system.

Cryptographic Primitives Library encapsulates several different cryptographic algorithms accessible via the Microsoft CNG (Cryptography, Next Generation) API which are exported by BCRYPT.DLL. BCRYPT.DLL is an API wrapper for BCRYPTPRIMITIVES.DLL and can be linked into applications by software developers to permit the use of general-purpose FIPS 140-2 Level 1 compliant cryptography.

The relationship between Cryptographic Primitives Library and other components is shown in the following diagram:



1.1 List of Cryptographic Module Binary Executables

The Microsoft Windows Cryptographic Primitives Library cryptographic module contains the following binary. Each binary has a distinct implementation per build for each instruction set (x86, x64, ARM64).

BCRYPTPRIMITIVES.DLL

The Windows builds and instruction sets covered by this validation are:

- Windows 10 and Windows Server version 1903, build 10.0.18362
 - o x86
 - o x64
- Windows 10 and Windows Server version 1909, build 10.0.18363
 - o x86
 - o x64
- Windows 10 and Windows Server version 2004, build 10.0.19041

 - o x64
 - o ARM64

Tables 1-3 below present the matrix of hardware platforms, Windows builds, and Windows editions validated.

1.2 Validated Platforms

The Windows editions covered by this validation are:

- Microsoft Windows 10 Home Edition (32-bit version)
- Microsoft Windows 10 Pro Edition (64-bit version)
- Microsoft Windows 10 Enterprise Edition (64-bit version)
- Microsoft Windows 10 Education Edition (64-bit version)
- Windows Server Core Standard
- Windows Server Core Datacenter

The Cryptographic Primitives Library components listed in Section 1.1 were validated using the combination of computers and Windows operating system editions specified in the table below.

All the computers for Windows 10 and Windows Server listed in the table below are all 64-bit Intel architecture and implement the AES-NI instruction set but not the SHA Extensions. The exceptions are:

- Dell Inspiron 660s Intel Core i3 without AES-NI and SHA Extensions
- HP Slimline Desktop Intel Pentium with AES-NI and SHA Extensions
- Dell PowerEdge 7425 AMD EPYC 7251 with AES-NI and SHA Extensions
- Microsoft Surface Pro X Microsoft SQ1 with Arm Neon

Table 1 Validated Platforms for Windows 10 and Windows Server version 1903

Computer	Windows 10 Home	Windows 10 Pro	Windows 10 Enterprise	Windows 10 Education	Windows Server Core	Windows Serve Core Datacenter
Microsoft Surface Go - Intel Pentium		٧				
Microsoft Surface Book 2 - Intel Core i7		٧	٧			
Microsoft Surface Pro 6 - Intel Core i5		٧	٧			
Microsoft Surface Laptop 2 - Intel Core i5		٧	٧	٧		
Microsoft Surface Studio 2 - Intel Core i7			٧			
Microsoft Windows Server 2019 Hyper-V ¹					٧	٧
Microsoft Windows Server 2016 Hyper-V ²					٧	
Dell Latitude 12 Rugged Tablet - Intel Core i5		٧				
Dell Latitude 5290 - Intel Core i7			٧			
Dell PowerEdge R740 - Intel Xeon Gold						٧
Dell PowerEdge R7425 - AMD EPYC 7251					٧	
Dell Inspiron 660s [with x86 Windows] - Intel Core i3	٧					

¹ Hardware Platform: Dell PowerEdge R740 Server - Intel Xeon Gold

² Hardware Platform: Dell PowerEdge R7425 Server - AMD EPYC 7251

HP Slimline				
Desktop - Intel	V			
Pentium				
HP ZBook15 G5 -	,			
Intel Core i5	V			
HP EliteBook				
x360 830 G5 -		٧		
Intel Core i5				
Samsung Galaxy				
Book 10.6" -	V			
Intel Core m3				
Samsung Galaxy				
Book 12" - Intel		٧		
Core i5				
Panasonic				
Toughbook -	V			
Intel Core i5				

Table 2 Validated Platforms for Windows 10 and Windows Server version 1909

Computer	Windows 10 Home	Windows 10 Pro	Windows 10 Enterprise	Windows 10 Education	Windows Server Core	Windows Server Core Datacenter
Microsoft Surface Go - Intel Pentium				٧		
Microsoft Surface Go LTE - Intel Pentium			٧			
Microsoft Surface Book 2 - Intel Core i7			٧			
Microsoft Surface Pro LTE - Intel Core i5		٧				
Microsoft Surface Pro 6 - Intel Core i5			٧			
Microsoft Surface Laptop 2 - Intel Core i5		٧				
Microsoft Surface Studio 2 - Intel Core i7		٧				

			1	I	I	
Microsoft						
Windows Server						٧
2019 Hyper-V ³						
Microsoft						
Windows Server					٧	
2016 Hyper-V ⁴					'	
Dell Latitude		,				
7200 2-in-1 -		٧				
Intel Core i7						
Dell Latitude			,			
5300 2-in-1 -			٧			
Intel Core i7						
Dell PowerEdge						.,
R740 - Intel						٧
Xeon Platinum						
Dell PowerEdge					_,	
R7425 - AMD					٧	
EPYC 7251						
Dell Inspiron						
660s [with x86		٧				
Windows] - Intel						
Core i3						
HP ProBook 650		٧				
G5 - Intel Core i7		-				
HP EliteBook						
x360 830 G6 -			٧			
Intel Core i7						
HP Slimline						
Desktop - Intel	√					
Pentium						
Panasonic						
Toughbook CF-			٧			
33 - Intel Core i5						
Samsung Galaxy						
Book 10.6" -		٧				
Intel Core m3						
Samsung Galaxy						
Book 12" - Intel			٧			
Core i5						
Microsoft						
Surface Pro 7 -		٧				
Intel Core m3						

 ³ Hardware Platform: Dell PowerEdge R740 Server - Intel Xeon Platinum
 ⁴ Hardware Platform: Dell PowerEdge R7425 Server - AMD EPYC 7251

Microsoft				
Surface Laptop 3		٧		
- Intel Core i5				

Table 3 Validated Platforms for Windows 10 and Windows Server version 2004

Computer	Windows 10 Home	Windows 10 Pro	Windows 10 Enterprise	Windows 10 Education	Windows Server Core	Windows Server Core Datacenter
Microsoft Surface Pro LTE - Intel Core i5		٧				
Microsoft Surface Pro 7 - Intel Core i3			٧			
Microsoft Surface Pro 6 - Intel Core i7			٧			
Microsoft Surface Pro X (with ARM64 Windows) -			٧			
Microsoft SQ1 Microsoft Surface Go -				٧		
Intel Pentium Microsoft Surface Go LTE - Intel Core i7		٧				
Microsoft Surface Go 2 - Intel Core m3		٧				
Microsoft Surface Go 2 LTE - Intel Pentium			٧			
Microsoft Surface Laptop 2 - Intel Core i5		٧				
Microsoft Surface Laptop 3 - Intel Core i5		٧				
Microsoft Surface Book 2 - Intel Core i7			٧			

Microsoft Surface Studio 2 - Intel Core i7		٧			
Microsoft Windows Server 2019 Hyper-V⁵				٧	٧
Microsoft Windows Server 2016 Hyper-V ⁶				٧	
Dell Latitude 7200 2-in-1 - Intel Core i7		٧			
Dell Latitude 5300 2-in-1 - Intel Core i7			٧		
Dell PowerEdge R640 - Intel Xeon Gold					٧
Dell PowerEdge R740 - Intel Xeon Platinum					٧
Dell Inspiron 660s [with x86 Windows] - Intel Core i3		٧			
Dynabook TECRA-X50-F - Intel Core i7		٧			
HP Slimline Desktop - Intel Pentium	٧				
HP ZBook 15G6 - Intel Core i7		٧			
HP EliteBook x360 830 G6 - Intel Core i7			٧		
HP ProBook 650 G5 - Intel Core i7		٧			
Panasonic Toughbook FZ- 55 - Intel Core i5			٧		

 ⁵ Hardware Platform: Dell Precision 5810 - Intel Xeon E5
 ⁶ Hardware Platform: Dell PowerEdge R740 - Intel Xeon Platinum

Dell PowerEdge				
R7515 - AMD			٧	
EPYC 7702P				

1.3 Configure Windows to use FIPS-Approved Cryptographic Algorithms

Use the FIPS Local/Group Security Policy setting or a Mobile Device Management (MDM) to enable FIPS-Approved mode for Cryptographic Primitives Library.

The Windows operating system provides a group (or local) security policy setting, "System cryptography: Use FIPS compliant algorithms for encryption, hashing, and signing".

Consult the MDM documentation for information on how to enable FIPS-Approved mode. The <u>Policy CSP - Cryptography</u> includes the setting **AllowFipsAlgorithmPolicy** which is the setting the MDM will configure.

Changes to the Approved mode security policy setting do not take effect until the computer has been rebooted.

2 Cryptographic Module Specification

Cryptographic Primitives Library is a multi-chip standalone module that operates in FIPS-approved mode during normal operation of the computer and Windows operating system and when Windows is configured to use FIPS-approved cryptographic algorithms as described in <u>Configure Windows to use</u> FIPS-Approved Cryptographic Algorithms.

In addition to configuring Windows to use FIPS-Approved Cryptographic Algorithms, third-party applications and drivers installed on the Windows platform must not use any of the <u>non-approved algorithms</u> implemented by this module. Windows will not operate in an Approved mode when the operators chooses to use a non-Approved algorithm or service.

The following configurations and modes of operation will cause Cryptographic Primitives Library to operate in a non-approved mode of operation:

- Boot Windows in Debug mode
- Boot Windows with Driver Signing disabled
- Windows enters the ACPI S4 power state Cryptographic Boundary

2.1 Cryptographic Boundary

The software cryptographic boundary for Cryptographic Primitives Library is defined as the binary BCRYPTPRIMITIVES.DLL.

2.2 FIPS 140-2 Approved Algorithms

Cryptographic Primitives Library implements the following FIPS-140-2 Approved algorithms:⁷ *Table 4*

Algorithm	Windows 10 and Windows Server version 1903	Windows 10 and Windows Server version 1909	Windows 10 and Windows Server version 2004
FIPS 180-4 SHS SHA-1, SHA-256, SHA-384, and SHA-512	#C785	#C1363	#C1897
FIPS PUB 198-1 HMAC-SHA-18, HMAC-SHA-256, HMAC-SHA-384, and HMAC-SHA-512	#C785	#C1363	#C1897
FIPS 197 AES-128, AES-192, and AES-256 in ECB, CBC, CFB8, CFB128, and CTR modes	#C785	#C1363	#C1897
NIST SP 800-38B and SP 800-38C AES-128, AES-192, and AES-256 in CCM and CMAC modes	#C785	#C1363	#C1897
NIST SP 800-38D AES-128, AES-192, and AES-256 GCM decryption and GMAC	#C785	#C1363	#C1897
NIST SP 800-38E XTS-AES XTS-128 and XTS-2569	#C785	#C1363	#C1897
FIPS 186-4 RSA PKCS#1 (v1.5) and RSASSA-PSS digital signature generation and verification with 1024 ¹⁰ , 2048, and 3072 moduli; supporting SHA-1 ¹¹ , SHA-256, SHA- 384, and SHA-512	#C785	#C1363	#C1897
FIPS 186-4 RSA key-pair generation with 2048 and 3072 moduli	#C785	#C1363	#C1897
FIPS 186-4 ECDSA key pair generation and verification, signature generation and verification with the following NIST curves: P-256, P-384, P-521	#C785	#C1363	#C1897
FIPS 186-4 DSA PQG generation and verification, signature generation and verification, and	#C785	#C1363	#C1897

⁷ This module may not use some of the capabilities described in each CAVP certificate.

_

⁸ For HMAC, only key sizes that are >= 112 bits in length are used by the module in FIPS mode.

⁹ AES XTS must be used only to protect data at rest and the caller needs to ensure that the length of data encrypted does not exceed 2²⁰ AES blocks.

 $^{^{10}}$ 1024-bit modulus is only acceptable for legacy signature verification.

¹¹ SHA-1 is only acceptable for legacy signature verification.

hou governtion 2040 and 2072 bit			
key generation, 2048- and 3072-bit moduli			
KAS – SP 800-56A Diffie-Hellman			
Key Agreement; Finite Field			
Cryptography (FFC) with parameter			
FB (p=2048, q=224) and FC	#C70F	#C1262	#C1907
(p=2048, q=256); key	#C785	#C1363	#C1897
establishment methodology			
provides 112 bits of encryption			
strength			
KAS – SP 800-56A EC Diffie-Hellman			
Key Agreement; Elliptic Curve			
Cryptography (ECC) with			
parameter EC (P-256 w/ SHA-256),			
ED (P-384 w/ SHA-384), and EE (P-	#C785	#C1363	#C1897
521 w/ SHA-512); key			
establishment methodology			
provides between 128 and 256-bits			
of encryption strength			
NIST SP 800-56B RSADP mod 2048	#C785	#C1363	#C1897
(CVL)	#C/65	#C1505	#C1097
NIST SP 800-90A AES-256 counter	#C785	#C1363	#C1897
mode DRBG	110703	1101303	1101037
NIST SP 800-67r1 Triple-DES (2 key			
legacy-use decryption ¹² and 3 key	#C785	#C1363	#C1897
encryption/decryption) in ECB,	#6765	#61303	#C1037
CBC, CFB8 and CFB64 modes			
NIST SP 800-108 Key Derivation			
Function (KBKDF) CMAC-AES (128,	#C800	#C1365	#C1949
192, 256), HMAC (SHA1, SHA-256,	5555	52555	0_0 .0
SHA-384, SHA-512)			
NIST SP 800-38F AES Key Wrapping			
(KW) (128, 192, and 256)	40000	404365	HC4040
	#C800	#C1365	#C1949
KTS (AES KW) – key establishment			
methodology provides between			
128 and 256 bits of encryption	#C800	#C1365	#C1949
strength			

¹² Two-key Triple-DES Decryption is only allowed for Legacy-usage (as per SP 800-131A). The use of two-key Triple-DES Encryption is disallowed. The caller is responsible for following the 2^16 guidelines in all uses.

NIST SP 800-135 IKEv1, IKEv2 and TLS v1.0/1.1/1.2 KDF primitives (CVL) ¹³	#C785	#C1363	#C1897
NIST SP 800-132 KDF (also known as PBKDF) with HMAC (SHA-1, SHA-256, SHA-384, SHA-512) as the pseudo-random function	Vendor Affirmed	Vendor Affirmed	Vendor Affirmed
NIST SP 800-133 (Sections 5.1, 5.2 6.1, and 6.2) Cryptographic Key Generation (symmetric/asymmetric)	Vendor Affirmed	Vendor Affirmed	Vendor Affirmed

2.3 Non-Approved Algorithms

The Cryptographic Primitives Library implements the following non-approved algorithms:

- Non-compliant ANSI X9.63 and X9.42 key derivation.
- SHA-1 hash, which is disallowed for use in digital signature generation. It can be used for legacy digital signature verification. Its use is Acceptable for non-digital signature generation applications.
- Non-compliant HMAC-SHA1. If HMAC-SHA1 is used, key sizes less than 112 bits (14 bytes) are not allowed for usage in HMAC generation, as per SP 800-131A.
- Non-compliant RSA 1024-bit digital signature generation, which is disallowed.
- Non-compliant FIPS 186-2 DSA with key length of 1024 bits
- Non-compliant NIST SP 800-56A Key Agreement using Finite Field Cryptography (FFC) with parameter FA (p=1024, q=160). The key establishment methodology provides 80 bits of encryption strength instead of the Approved 112 bits of encryption strength listed above.
- MD5 No security claimed. Allowed for use with TLS and EAP-TLS per FIPS 140-2 IG 1.23 example scenario 2a
- RC2, RC4, MD2, MD4 (disallowed in FIPS mode)
- 2-Key Triple-DES encryption, which is disallowed for use except for self-tests as of the end of 2015.
- DES in ECB, CBC, CFB8 and CFB64 modes (disallowed in FIPS mode)
- Legacy CAPI KDF (proprietary; disallowed in FIPS mode)
- HKDF (disallowed in FIPS mode)
- Non-compliant RSA encrypt/decrypt (disallowed in FIPS mode)
- Non-compliant IEEE 1619-2007 XTS-AES, XTS-128 and XTS-256
- Non-compliant NIST SP 800-38D AES-128, AES-192, and AES-256 GCM encryption
- Non-compliant ECDH, with the following curves that are allowed in FIPS mode as per FIPS 140-2
 IG A.2

© 2023 Microsoft Corporation. All Rights Reserved

¹³ This cryptographic module supports the TLS, IKEv1, and IKEv2 protocols with SP 800-135 rev 1 KDF primitives, however, the protocols have not been reviewed or tested by the NIST CAVP and CMVP.

Table 5

Curve	Security Strength (bits)	Allowed in FIPS mode
Curve25519	128	Yes
brainpoolP160r1	80	No
brainpoolP192r1	96	No
brainpoolP192t1	96	No
brainpoolP224r1	112	Yes
brainpoolP224t1	112	Yes
brainpoolP256r1	128	Yes
brainpoolP256t1	128	Yes
brainpoolP320r1	160	Yes
brainpoolP320t1	160	Yes
brainpoolP384r1	192	Yes
brainpoolP384t1	192	Yes
brainpoolP512r1	256	Yes
brainpoolP512t1	256	Yes
ec192wapi	96	No
nistP192	96	No
nistP224	112	Yes
numsP256t1	128	Yes
numsP384t1	192	Yes
numsP512t1	256	Yes
secP160k1	80	No
secP160r1	80	No
secP160r2	80	No
secP192k1	96	No
secP192r1	96	No
secP224k1	112	Yes
secP224r1	112	Yes
secP256k1	128	Yes
secP256r1	128	Yes
secP384r1	192	Yes
secP521r1	256	Yes
wtls12	112	Yes
wtls7	80	No
wtls9	80	No
x962P192v1	96	No
x962P192v2	96	No
x962P192v3	96	No
x962P239v1	120	Yes
x962P239v2	120	Yes
x962P239v3	120	Yes
x962P256v1	128	Yes

2.4 FIPS 140-2 Approved Algorithms from Bounded Modules

A bounded module is a FIPS 140 module which provides cryptographic functionality that is relied on by a downstream module. As described in the <u>Integrity Chain of Trust</u> section, the Cryptographic Primitives Library depends on the following modules and algorithms:

When Memory Integrity, called HVCI in previous Windows 10 versions, is not enabled, Code Integrity versions 1903, 1909, and 2004 (module certificate #4511) provides:

- CAVP certificates #C785, #C1363, #C1897 (Windows 10 and Windows Server for FIPS 186-4 RSA PKCS#1 (v1.5) digital signature verification with 2048 moduli; supporting SHA-256
- CAVP certificates #C785, #C1363, #C1897 (Windows 10 and Windows Server) for FIPS 180-4 SHS SHA-256

When Memory Integrity is enabled, Secure Kernel Code Integrity versions 1903, 1909, and 2004 (module certificate #4512) provides:

- CAVP certificates #C785, #C1363, #C1897 (Windows 10 and Windows Server for FIPS 186-4 RSA PKCS#1 (v1.5) digital signature verification with 2048 moduli; supporting SHA-256
- CAVP certificates #C785, #C1363, #C1897 (Windows 10 and Windows Server) for FIPS 180-4 SHS SHA-256

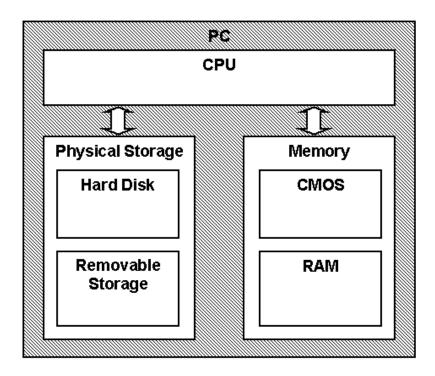
The Cryptographic Primitives Library depends on Kernel Mode Cryptographic Primitives (module certificate #4515) non-deterministic random number generator (NDRNG) for AES-CTR DRBG Entropy Input. The NDRNG that provides the entropy is not a FIPS Approved algorithm, but is allowed by FIPS 140.

2.5 Cryptographic Bypass

Cryptographic bypass is not supported by Cryptographic Primitives Library.

2.6 Hardware Components of the Cryptographic Module

The physical boundary of the module is the physical boundary of the computer that contains the module. The following diagram illustrates the hardware components used by the Cryptographic Primitives Library module:



3 Cryptographic Module Ports and Interfaces

3.1 Export Functions

The Cryptographic Primitives Library module implements a set of algorithm providers for the Cryptography Next Generation (CNG) framework in Windows. Each provider in this module represents a single cryptographic algorithm or a set of closely related cryptographic algorithms. These algorithm providers are invoked through the CNG algorithm primitive functions, which are sometimes collectively referred to as the BCrypt API. For a full list of these algorithm providers, see https://msdn.microsoft.com/en-us/library/aa375534.aspx

The Cryptographic Primitives Library module exposes its cryptographic services to the operating system through a set of exported functions. These functions are used by the CNG framework to retrieve references to the different algorithm providers, in order to route BCrypt API calls appropriately to Cryptographic Primitives Library. These functions return references to implementations of cryptographic functions that correspond directly to functions in the BCrypt API. For details, please see the CNG SDK for Windows 10, available at https://msdn.microsoft.com/en-us/library/windows/desktop/aa376210.aspx

The following functions are exported by Cryptographic Primitives Library:

- GetAsymmetricEncryptionInterface
- GetCipherInterface
- GetHashInterface

- GetKeyDerivationInterface
- GetRngInterface
- GetSecretAgreementInterface
- GetSignatureInterface
- ProcessPrng
- ProcessPrngGuid

3.2 CNG Primitive Functions

The following list contains the CNG functions which can be used by callers to access the cryptographic services in Cryptographic Primitives Library.

- BCryptCloseAlgorithmProvider
- BCryptCreateHash
- BCryptCreateMultiHash
- BCryptDecrypt
- BCryptDeriveKey
- BCryptDeriveKeyPBKDF2
- BCryptDestroyHash
- BCryptDestroyKey
- BCryptDestroySecret
- BCryptDuplicateHash
- BCryptDuplicateKey
- BCryptEncrypt
- BCryptExportKey
- BCryptFinalizeKeyPair
- BCryptFinishHash
- BCryptFreeBuffer
- BCryptGenerateKeyPair
- BCryptGenerateSymmetricKey
- BCryptGenRandom
- BCryptGetProperty
- BCryptHash
- BCryptHashData
- BCryptImportKey
- BCryptImportKeyPair
- BCryptKeyDerivation
- BCryptOpenAlgorithmProvider
- BCryptProcessMultiOperations
- BCryptSecretAgreement
- BCryptSetProperty
- BCryptSignHash
- BCryptVerifySignature

All of these functions are used in the approved mode. Furthermore, these are the only approved functions that this module can perform.

Cryptographic Primitives Library has additional export functions described in <u>Non-Security Relevant</u> <u>Configuration Interfaces</u>.

3.2.1 Algorithm Providers and Properties

3.2.1.1 BCryptOpenAlgorithmProvider

```
NTSTATUS WINAPI BCryptOpenAlgorithmProvider(

BCRYPT_ALG_HANDLE *phAlgorithm,

LPCWSTR pszAlgId,

LPCWSTR pszImplementation,

ULONG dwFlags);
```

The BCryptOpenAlgorithmProvider() function has four parameters: algorithm handle output to the opened algorithm provider, desired algorithm ID input, an optional specific provider name input, and optional flags. This function loads and initializes a CNG provider for a given algorithm, and returns a handle to the opened algorithm provider on success. See https://msdn.microsoft.com for CNG providers. Unless the calling function specifies the name of the provider, the default provider is used. The default provider is the first provider listed for a given algorithm. The calling function must pass the BCRYPT_ALG_HANDLE_HMAC_FLAG flag in order to use an HMAC function with a hash algorithm.

3.2.1.2 BCryptCloseAlgorithmProvider

```
NTSTATUS WINAPI BCryptCloseAlgorithmProvider(
BCRYPT_ALG_HANDLE hAlgorithm,
ULONG dwFlags);
```

This function closes an algorithm provider handle opened by a call to BCryptOpenAlgorithmProvider() function.

3.2.1.3 BCryptSetProperty

```
NTSTATUS WINAPI BCryptSetProperty(

BCRYPT_HANDLE hObject,

LPCWSTR pszProperty,

PUCHAR pbInput,

ULONG cbInput,

ULONG dwFlags);
```

The BCryptSetProperty() function sets the value of a named property for a CNG object, e.g., a cryptographic key. The CNG object is referenced by a handle, the property name is a NULL terminated string, and the value of the property is a length-specified byte string.

3.2.1.4 BCryptGetProperty

```
NTSTATUS WINAPI BCryptGetProperty(
BCRYPT_HANDLE hObject,
```

```
LPCWSTR pszProperty,
PUCHAR pbOutput,
ULONG cbOutput,
ULONG *pcbResult,
ULONG dwFlags);
```

The BCryptGetProperty() function retrieves the value of a named property for a CNG object, e.g., a cryptographic key. The CNG object is referenced by a handle, the property name is a NULL terminated string, and the value of the property is a length-specified byte string.

3.2.1.5 BCryptFreeBuffer

```
VOID WINAPI BCryptFreeBuffer(
PVOID pvBuffer);
```

Some of the CNG functions allocate memory on caller's behalf. The BCryptFreeBuffer() function frees memory that was allocated by such a CNG function.

3.2.2 Key and Key-Pair Generation

3.2.2.1 BCryptGenerateSymmetricKey

```
NTSTATUS WINAPI BCryptGenerateSymmetricKey(

BCRYPT_ALG_HANDLE hAlgorithm,

BCRYPT_KEY_HANDLE *phKey,

PUCHAR pbKeyObject,

ULONG cbKeyObject,

PUCHAR pbSecret,

ULONG cbSecret,

ULONG dwFlags);
```

The BCryptGenerateSymmetricKey() function generates a symmetric key object directly from a DRBG for use with a symmetric encryption algorithm or key derivation algorithm from a supplied *cbSecret* bytes long key value provided in the *pbSecret* memory location. The calling application must specify a handle to the algorithm provider opened with the BCryptOpenAlgorithmProvider() function. The algorithm specified when the provider was opened must support symmetric key encryption or key derivation.

3.2.2.2 BCryptGenerateKeyPair

```
NTSTATUS WINAPI BCryptGenerateKeyPair(

BCRYPT_ALG_HANDLE hAlgorithm,

BCRYPT_KEY_HANDLE *phKey,

ULONG dwLength,

ULONG dwFlags);
```

The BCryptGenerateKeyPair() function creates a public/private key pair object without any cryptographic keys in it. After creating such an empty key pair object using this function, call the BCryptSetProperty() function to set its properties. The key pair can be used only after BCryptFinalizeKeyPair() function is called.

Note: for when generating a key pair with "BCRYPT_DSA_ALGORITHM" If the key length is 1024 bits, then a process conformant with FIPS 186-2 DSA will be used to generate the key pair and perform subsequent DSA operations¹⁴. If the key length is 2048 or 3072 bits, then a process conformant with FIPS 186-4 DSA is used to generate the key pair and perform subsequent DSA operations.

3.2.2.3 BCryptFinalizeKeyPair

```
NTSTATUS WINAPI BCryptFinalizeKeyPair(
BCRYPT_KEY_HANDLE hKey,
ULONG dwFlags);
```

The BCryptFinalizeKeyPair() function completes a public/private key pair import or generation directly from the output of a DRBG. The key pair cannot be used until this function has been called. After this function has been called, the BCryptSetProperty() function can no longer be used for this key pair.

3.2.2.4 BCryptDuplicateKey

```
NTSTATUS WINAPI BCryptDuplicateKey(

BCRYPT_KEY_HANDLE hKey,

BCRYPT_KEY_HANDLE *phNewKey,

PUCHAR pbKeyObject,

ULONG cbKeyObject,

ULONG dwFlags);
```

The BCryptDuplicateKey() function creates a duplicate of a symmetric key object.

3.2.2.5 BCryptDestroyKey

```
NTSTATUS WINAPI BCryptDestroyKey(

BCRYPT_KEY_HANDLE hKey);
The BCryptDestroyKey() function destroys a key.
```

-

¹⁴ 1024 bits is not an approved key length for DSA.

3.2.3 Random Number Generation

3.2.3.1 BCryptGenRandom

```
NTSTATUS WINAPI BCryptGenRandom(

BCRYPT_ALG_HANDLE hAlgorithm,

PUCHAR pbBuffer,

ULONG cbBuffer,

ULONG dwFlags);
```

The BCryptGenRandom() function fills a buffer with random bytes. BCRYPTPRIMITVES.DLL implements the following random number generation algorithm:

 BCRYPT_RNG_ALGORITHM. This is the AES-256 counter mode based random generator as defined in SP 800-90A.

3.2.4 Key Entry and Output

3.2.4.1 BCryptImportKey

```
NTSTATUS WINAPI BCryptImportKey(

BCRYPT_ALG_HANDLE hAlgorithm,
BCRYPT_KEY_HANDLE hImportKey,
LPCWSTR pszBlobType,
BCRYPT_KEY_HANDLE *phKey,
PUCHAR pbKeyObject,
ULONG cbKeyObject,
PUCHAR pbInput,
ULONG cbInput,
ULONG dwFlags);
```

The BCryptImportKey() function imports a symmetric key from a key blob.

3.2.4.2 BCryptImportKeyPair

```
NTSTATUS WINAPI BCryptImportKeyPair(

BCRYPT_ALG_HANDLE hAlgorithm,

BCRYPT_KEY_HANDLE hImportKey,

LPCWSTR pszBlobType,

BCRYPT_KEY_HANDLE *phKey,

PUCHAR pbInput,

ULONG cbInput,

ULONG dwFlags);
```

The BCryptImportKeyPair() function is used to import a public/private key pair from a key blob.

3.2.4.3 BCryptExportKey

```
NTSTATUS WINAPI BCryptExportKey(

BCRYPT_KEY_HANDLE hKey,

BCRYPT_KEY_HANDLE hExportKey,

LPCWSTR pszBlobType,

PUCHAR pbOutput,

ULONG cbOutput,

ULONG *pcbResult,

ULONG dwFlags);
```

The BCryptExportKey() function exports a key to a memory blob that can be persisted for later use.

3.2.5 Encryption and Decryption

3.2.5.1 BCryptEncrypt

```
NTSTATUS WINAPI BCryptEncrypt(

BCRYPT_KEY_HANDLE hKey,
PUCHAR pbInput,
ULONG cbInput,
VOID *pPaddingInfo,
PUCHAR pbIV,
ULONG cbIV,
PUCHAR pbOutput,
ULONG cbOutput,
ULONG cbOutput,
ULONG wpcbResult,
ULONG dwFlags);
```

The BCryptEncrypt() function encrypts a block of data of given length.

3.2.5.2 BCryptDecrypt

```
NTSTATUS WINAPI BCryptDecrypt(

BCRYPT_KEY_HANDLE hKey,
PUCHAR pbInput,
ULONG cbInput,
VOID *pPaddingInfo,
PUCHAR pbIV,
ULONG cbIV,
PUCHAR pbOutput,
ULONG cbOutput,
ULONG *pcbResult,
ULONG dwFlags);
```

The BCryptDecrypt() function decrypts a block of data of given length.

3.2.6 Hashing and Message Authentication

3.2.6.1 BCryptCreateHash

```
NTSTATUS WINAPI BCryptCreateHash(

BCRYPT_ALG_HANDLE hAlgorithm,

BCRYPT_HASH_HANDLE *phHash,

PUCHAR pbHashObject,

ULONG cbHashObject,

PUCHAR pbSecret,

ULONG cbSecret,

ULONG dwFlags);
```

The BCryptCreateHash() function creates a hash object with an optional key. The optional key is used for HMAC, AES GMAC and AES CMAC.

3.2.6.2 BCryptHashData

```
NTSTATUS WINAPI BCryptHashData(

BCRYPT_HASH_HANDLE hHash,

PUCHAR pbInput,

ULONG cbInput,

ULONG dwFlags);
```

The BCryptHashData() function performs a one way hash on a data buffer. Call the BCryptFinishHash() function to finalize the hashing operation to get the hash result.

3.2.6.3 BCryptDuplicateHash

```
NTSTATUS WINAPI BCryptDuplicateHash(

BCRYPT_HASH_HANDLE hHash,

BCRYPT_HASH_HANDLE *phNewHash,

PUCHAR pbHashObject,

ULONG cbHashObject,

ULONG dwFlags);
```

The BCryptDuplicateHash()function duplicates an existing hash object. The duplicate hash object contains all state and data that was hashed to the point of duplication.

3.2.6.4 BCryptFinishHash

```
NTSTATUS WINAPI BCryptFinishHash(

BCRYPT_HASH_HANDLE hHash,

PUCHAR pbOutput,

ULONG cbOutput,

ULONG dwFlags);
```

The BCryptFinishHash() function retrieves the hash value for the data accumulated from prior calls to BCryptHashData() function.

3.2.6.5 BCryptDestroyHash

```
NTSTATUS WINAPI BCryptDestroyHash(
BCRYPT HASH HANDLE hHash);
```

The BCryptDestroyHash() function destroys a hash object.

3.2.6.6 BCryptHash

```
NTSTATUS WINAPI BCryptHash(

BCRYPT_ALG_HANDLE hAlgorithm,

PUCHAR pbSecret,

ULONG cbSecret,

PUCHAR pbInput,

ULONG cbInput,

PUCHAR pbOutput,

ULONG cbOutput);
```

The function BCryptHash() performs a single hash computation. This is a convenience function that wraps calls to the BCryptCreateHash(), BCryptHashData(), BCryptFinishHash(), and BCryptDestroyHash() functions.

3.2.6.7 BCryptCreateMultiHash

```
NTSTATUS WINAPI BCryptCreateMultiHash(
BCRYPT_ALG_HANDLE hAlgorithm,
BCRYPT_HASH_HANDLE *phHash,
ULONG nHashes,
PUCHAR pbHashObject,
ULONG cbHashObject,
PUCHAR pbSecret,
ULONG cbSecret,
ULONG dwFlags);
```

BCryptCreateMultiHash() is a function that creates a new MultiHash object that is used in parallel hashing to improve performance. The MultiHash object is equivalent to an array of normal (reusable) hash objects.

3.2.6.8 BCryptProcessMultiOperations

```
NTSTATUS WINAPI BCryptProcessMultiOperations(
BCRYPT_HANDLE hObject,
BCRYPT_MULTI_OPERATION_TYPE operationType,
PVOID pOperations,
ULONG cbOperations,
ULONG dwFlags);
```

The BCryptProcessMultiOperations() function is used to perform multiple operations on a single multiobject handle such as a MultiHash object handle. If any of the operations fail, then the function will return an error.

3.2.7 Signing and Verification

3.2.7.1 BCryptSignHash

```
NTSTATUS WINAPI BCryptSignHash(
BCRYPT_KEY_HANDLE hKey,
VOID *pPaddingInfo,
PUCHAR pbInput,
ULONG cbInput,
PUCHAR pbOutput,
ULONG cbOutput,
ULONG *pcbResult,
ULONG dwFlags);
```

The BCryptSignHash() function creates a signature of a hash value.

Note: this function accepts SHA-1 hashes, which according to NIST SP 800-131A is *disallowed* for digital signature generation. SHA-1 is currently *legacy-use* for digital signature verification.

3.2.7.2 BCryptVerifySignature

```
NTSTATUS WINAPI BCryptVerifySignature(

BCRYPT_KEY_HANDLE hKey,

VOID *pPaddingInfo,

PUCHAR pbHash,

ULONG cbHash,

PUCHAR pbSignature,

ULONG cbSignature,

ULONG dwFlags);
```

The BCryptVerifySignature() function verifies that the specified signature matches the specified hash.

Note: this function accepts SHA-1 hashes, which according to NIST SP 800-131A is *disallowed* for digital signature generation. SHA-1 is currently *legacy-use* for digital signature verification.

3.2.8 Secret Agreement and Key Derivation

3.2.8.1 BCryptSecretAgreement

```
NTSTATUS WINAPI BCryptSecretAgreement(

BCRYPT_KEY_HANDLE hPrivKey,

BCRYPT_KEY_HANDLE hPubKey,

BCRYPT_SECRET_HANDLE *phAgreedSecret,

ULONG dwFlags);
```

The BCryptSecretAgreement() function creates a secret agreement value from a private and a public key. This function is used with Diffie-Hellman (DH) and Elliptic Curve Diffie-Hellman (ECDH) algorithms.

3.2.8.2 BCryptDeriveKey

NTSTATUS WINAPI BCryptDeriveKey(

```
BCRYPT_SECRET_HANDLE hSharedSecret,
LPCWSTR pwszKDF,
BCryptBufferDesc *pParameterList,
PUCHAR pbDerivedKey,
ULONG cbDerivedKey,
ULONG *pcbResult,
ULONG dwFlags);
```

The BCryptDeriveKey() function derives a key from a secret agreement value.

3.2.8.3 BCryptDestroySecret

```
NTSTATUS WINAPI BCryptDestroySecret(
BCRYPT SECRET HANDLE hSecret);
```

The BCryptDestroySecret() function destroys a secret agreement handle that was created by using the BCryptSecretAgreement() function.

3.2.8.4 BCryptKeyDerivation

```
NTSTATUS WINAPI BCryptKeyDerivation(
```

```
_In_ BCRYPT_KEY_HANDLE hKey,
_In_opt_ BCryptBufferDesc *pParameterList,
_Out_writes_bytes_to_(cbDerivedKey, *pcbResult) PUCHAR pbDerivedKey,
_In_ ULONG cbDerivedKey,
_Out_ ULONG *pcbResult,
_In_ ULONG dwFlags);
```

The BCryptKeyDerivation() function executes a Key Derivation Function (KDF) on a key generated with BCryptGenerateSymmetricKey() function. It differs from the BCryptDeriveKey() function in that it does not require a secret agreement step to create a shared secret.

3.2.8.5 BCryptDeriveKeyPBKDF2

```
NTSTATUS WINAPI BCryptDeriveKeyPBKDF2(
BCRYPT_ALG_HANDLE hPrf,
PUCHAR pbPassword,
ULONG cbPassword,
PUCHAR pbSalt,
ULONG cbSalt,
ULONGLONG clterations,
PUCHAR pbDerivedKey,
ULONG cbDerivedKey,
ULONG dwFlags);
```

The BCryptDeriveKeyPBKDF2() function derives a key from a hash value by using the password based key derivation function as defined by NIST SP 800-132 PBKDF and IETF RFC 2898 (specified as PBKDF2).

3.2.9 Cryptographic Transitions

3.2.9.1 Bit Strengths of DH and ECDH

Through the year 2010, implementations of DH and ECDH were allowed to have an acceptable bit strength of at least 80 bits of security (for DH at least 1024 bits and for ECDH at least 160 bits). From 2011 through 2013, 80 bits of security strength was considered deprecated, and was disallowed starting January 1, 2014. As of that date, only security strength of at least 112 bits is acceptable. ECDH uses curve sizes of at least 256 bits (that means it has at least 128 bits of security strength), so that is acceptable. However, DH has a range of 1024 to 4096 and that changed to 2048 to 4096 after 2013.

3.2.9.2 SHA-1

From 2011 through 2013, SHA-1 could be used in a deprecated mode for use in digital signature generation. As of Jan. 1, 2014, SHA-1 is no longer allowed for digital signature generation, and it is allowed for legacy use only for digital signature verification.

3.3 Control Input Interface

The Control Input Interface are the functions in <u>Algorithm Providers and Properties</u>. Options for control operations are passed as input parameters to these functions.

3.4 Status Output Interface

The Status Output Interface for Cryptographic Primitives Library consists of the CNG primitive functions listed in <u>CNG Primitive Functions</u>. For each function, the status information is returned to the caller as the return value from the function.

3.5 Data Output Interface

The Data Output Interface for Cryptographic Primitives Library consists of the Cryptographic Primitives Library export functions except for the Control Input Interfaces. Data is returned to the function's caller via output parameters.

3.6 Data Input Interface

The Data Input Interface for Cryptographic Primitives Library consists of the Cryptographic Primitives Library export functions except for the Control Input Interfaces. Data and options are passed to the interface as input parameters to the export functions. Data Input is kept separate from Control Input by passing Data Input in separate parameters from Control Input.

3.7 Non-Security Relevant Configuration Interfaces

These non-cryptographic functions are used to configure cryptographic providers on the system. Note that these functions are interfaces exported by the module, but are implemented in CNG.SYS. See the the Cryptographic Primitives Library Security Policy Document for details on the services provided by these functions.

Table 6

Function Name	Description	
BCryptEnumAlgorithms	Enumerates the algorithms for a given set of operations.	
BCryptEnumProviders	Returns a list of CNG providers for a given algorithm.	
BCryptRegisterConfigChangeNotify	This is deprecated beginning with Windows 10.	
BCryptResolveProviders	Resolves queries against the set of providers currently	
	registered on the local system and the configuration	
	information specified in the machine and domain	
	configuration tables, returning an ordered list of	
	references to one or more providers matching the	
	specified criteria.	
BCryptAddContextFunctionProvider	Adds a cryptographic function provider to the list of	
	providers that are supported by an existing CNG context.	
BCryptRegisterProvider	Registers a CNG provider.	
BCryptUnregisterProvider	Unregisters a CNG provider.	
BCryptUnregisterConfigChangeNotify	Removes a CNG configuration change event handler.	
BCryptGetFipsAlgorithmMode	Determines whether Cryptographic Primitives Library is	
	operating in FIPS mode. Some applications use the value	
	returned by this API to alter their own behavior, such as	
	blocking the use of some SSL versions.	
BCryptQueryProviderRegistration	Retrieves information about a CNG provider.	
BCryptEnumRegisteredProviders	Retrieves information about the registered providers.	
BCryptCreateContext	Creates a new CNG configuration context.	
BCryptDeleteContext	Deletes an existing CNG configuration context.	
BCryptEnumContexts	Obtains the identifiers of the contexts in the specified	
	configuration table.	
BCryptConfigureContext	Sets the configuration information for an existing CNG	
	context.	
BCryptQueryContextConfiguration	Retrieves the current configuration for the specified CNG	
	context.	
BCryptAddContextFunction	Adds a cryptographic function to the list of functions that	
DO ADAMA O A LEGATION	are supported by an existing CNG context.	
BCryptRemoveContextFunction	Removes a cryptographic function from the list of	
PCm.mtFn.umContoutFunctions	functions that are supported by an existing CNG context.	
BCryptEnumContextFunctions	Obtains the cryptographic functions for a context in the specified configuration table.	
BCryptConfigureContextFunction	Sets the configuration information for the cryptographic	
bei ypiconngui econiextrunction	function of an existing CNG context.	
BCryptQueryContextFunctionConfiguration	Obtains the cryptographic function configuration	
25. The Green Action Continues and Continues	information for an existing CNG context.	
BCryptEnumContextFunctionProviders	Obtains the providers for the cryptographic functions for a	
Delyptendineontexti diletioni Tovideis	context in the specified configuration table.	
BCryptSetContextFunctionProperty	Sets the value of a named property or a cryptographic	
, p	function in an existing CNG context.	

BCryptQueryContextFunctionProperty	Obtains the value of a named property for a cryptographic function in an existing CNG context.
BCryptSetAuditingInterface	Sets the auditing interface.

4 Roles, Services and Authentication

4.1 Roles

When an application requests the cryptographic module to generate keys for a user, the keys are generated, used, and deleted as requested by applications. There are no implicit keys associated with a user. Each user may have numerous keys, and each user's keys are separate from other users' keys. FIPS 140 validations define formal "User" and "Cryptographic Officer" roles. Both roles can use any of this module's services.

4.2 Services

Cryptographic Primitives Library services are described below.

- **1. Algorithm Providers and Properties** This module provides interfaces to register algorithm providers
- 2. Random Number Generation
- 3. Key and Key-Pair Generation
- 4. Key Entry and Output
- 5. Encryption and Decryption
- 6. Hashing and Message Authentication
- 7. Signing and Verification
- 8. Secret Agreement and Key Derivation
- Show Status The module provides a show status service that is automatically executed by the
 module to provide the status response of the module either via output to the computer monitor
 or to log files.
- 10. **Self-Tests** The module provides a power-up self-tests service that is automatically executed when the module is loaded into memory.
- 11. **Zeroizing Cryptographic Material -** This service is executed as part of the module shutdown. See Cryptographic Key Management

4.2.1 Mapping of Services, Algorithms, and Critical Security Parameters

The following table maps the services to their corresponding algorithms and critical security parameters (CSPs).

Table 7

Service	Algorithms	CSPs
Algorithm Providers and	None	None
Properties		
Random Number Generation	AES-256 CTR DRBG	AES-CTR DRBG Seed
		AES-CTR DRBG Entropy Input
		AES-CTR DRBG V

		AES-CTR DRBG Key
Key and Key-Pair Generation	DSA, RSA, DH, ECDH, ECDSA, RC2, RC4, DES, Triple-DES, AES, and HMAC (RC2, RC4, and DES cannot be used in FIPS mode.)	Symmetric Keys Asymmetric Public Keys Asymmetric Private Keys
Key Entry and Output	SP 800-38F AES Key Wrapping (128, 192, and 256)	Symmetric Keys Asymmetric Public Keys Asymmetric Private Keys
Encryption and Decryption	 Triple-DES with 2 key (encryption disallowed) and 3 key in ECB, CBC, CFB8 and CFB64 modes; AES-128, AES-192, and AES-256 in ECB, CBC, CFB8, CFB128, and CTR modes; AES-128, AES-192, and AES-256 in CCM, CMAC, and GMAC modes; AES-128, AES-192, and AES-256 GCM decryption; XTS-AES XTS-128 and XTS-256; SP 800-56B RSADP mod 2048 (IEEE 1619-2007 XTS-AES, AES GCM encryption, RC2, RC4, RSA, and DES, which are disallowed in FIPS mode) 	Symmetric Keys Asymmetric Public Keys Asymmetric Private Keys
Hashing and Message Authentication	 FIPS 180-4 SHS SHA-1, SHA-256, SHA-384, and SHA-512; FIPS 180-4 SHA-1, SHA-256, SHA-384, SHA-512 HMAC; AES-128, AES-192, and AES-256 in CCM, CMAC, and GMAC; MD5 and HMAC-MD5 (allowed in TLS and EAP-TLS); MD2 and MD4 (disallowed in FIPS mode) 	Symmetric Keys (for HMAC, AES CCM, AES CMAC, and AES GMAC)
Signing and Verification	FIPS 186-4 RSA (RSASSA-PKCS1-v1_5 and RSASSA-PSS) digital signature generation and verification with 2048 and 3072 modulus;	Asymmetric Public Keys Asymmetric RSA Private Keys Asymmetric ECDSA Public Keys Asymmetric ECDSA Private keys

	supporting SHA-1 ¹⁵ , SHA-256, SHA-384, and SHA-512 • FIPS 186-4 ECDSA with the following NIST curves: P-256, P-384, P-521	
Secret Agreement and Key Derivation	 KAS – SP 800-56A Diffie-Hellman Key Agreement; Finite Field Cryptography (FFC) KAS – SP 800-56A EC Diffie-Hellman Key Agreement with the following NIST curves: P-256, P-384, P-521 and the FIPS non-Approved curves listed in Non-Approved Algorithms SP 800-108 Key Derivation Function (KDF) CMAC-AES (128, 192, 256), HMAC (SHA1, SHA-256, SHA-384, SHA-512) SP 800-132 PBKDF SP 800-135 IKEv1 and IKEv2 KDF primitives Legacy CAPI KDF (cannot be used in FIPS mode) HKDF (cannot be used in FIPS mode) 	DH Private and Public Values ECDH Private and Public Values IKEv1 and IKEv2 DH shared secrets TLS pre-master secret
Show Status	None	None
Self-Tests	See Section Self-Tests for the list of algorithms	None
Zeroizing Cryptographic Material	None	None

4.2.2 Mapping of Services, Export Functions, and Invocations

The following table maps the services to their corresponding export functions and invocations.

Table 8

Service	Export Functions	Invocations
Algorithm Providers and	BCryptOpenAlgorithmProvider	This service is executed
Properties	BCryptCloseAlgorithmProvider	whenever one of these
	BCryptSetProperty	exported functions is called.
	BCryptGetProperty	
	BCryptFreeBuffer	

 $^{^{15}}$ SHA-1 is only acceptable for signature verification.

Random Number Generation	BcryptGenRandom	This service is executed whenever one of these exported functions is called.
Key and Key-Pair Generation	BCryptGenerateSymmetricKey BCryptGenerateKeyPair BCryptFinalizeKeyPair BCryptDuplicateKey BCryptDestroyKey	This service is executed whenever one of these exported functions is called.
Key Entry and Output	BCryptImportKey BCryptImportKeyPair BCryptExportKey	This service is executed whenever one of these exported functions is called.
Encryption and Decryption	BCryptEncrypt BCryptDecrypt	This service is executed whenever one of these exported functions is called.
Hashing and Message Authentication	BCryptCreateHash BCryptHashData BCryptDuplicateHash BCryptFinishHash BCryptDestroyHash BCryptHash BCryptCreateMultiHash BCryptProcessMultiOperations	This service is executed whenever one of these exported functions is called.
Signing and Verification	BCryptSignHash BCryptVerifySignature	This service is executed whenever one of these exported functions is called.
Secret Agreement and Key Derivation	BCryptSecretAgreement BCryptDeriveKey BCryptDestroySecret BCryptKeyDerivation BCryptDeriveKeyPBKDF2	This service is executed whenever one of these exported functions is called.
Show Status	All Exported Functions	This service is executed upon completion of an exported function.
Self-Tests	DllMain	This service is executed upon startup of this module.
Zeroizing Cryptographic Material	BCryptDestroyKey BCryptDestroySecret	This service is executed whenever one of these exported functions is called.

4.2.3 Non-Approved Services

The following table lists other non-approved APIs exported from the crypto module.

Table 9

Function Name	Description
BCryptDeriveKeyCapi	Derives a key from a hash value. This function is provided as a helper function to assist in migrating from legacy Cryptography API (CAPI) to CNG.
BCRYPT_KDF_HKDF	Derives a key from a hash value. This function is provided to support potential enhancements to Windows.

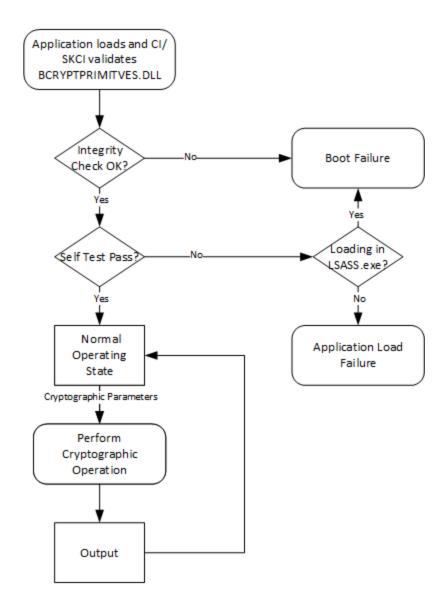
4.3 Authentication

Cryptographic Primitives Library does not provide authentication of users. Roles are implicitly assumed based on the services that are executed.

5 Finite State Model

5.1 Specification

The following diagram shows the finite state model for Cryptographic Primitives:



6 Operational Environment

The operational environment for Cryptographic Primitives Library is the Windows 10 operating system running on a supported hardware platform.

6.1 Single Operator

The for Cryptographic Primitives Library is loaded into process memory for a single application. The "single operator" for the module is the identity associated with the parent process.

6.2 Cryptographic Isolation

Windows dynamic link libraries, which includes BCRYPTPRIMITIVES.DLL, are loaded into a user-mode process to expose the services offered by that DLL. The operating system environment enforces process isolation including memory (where keys and intermediate key data are stored) and CPU scheduling.

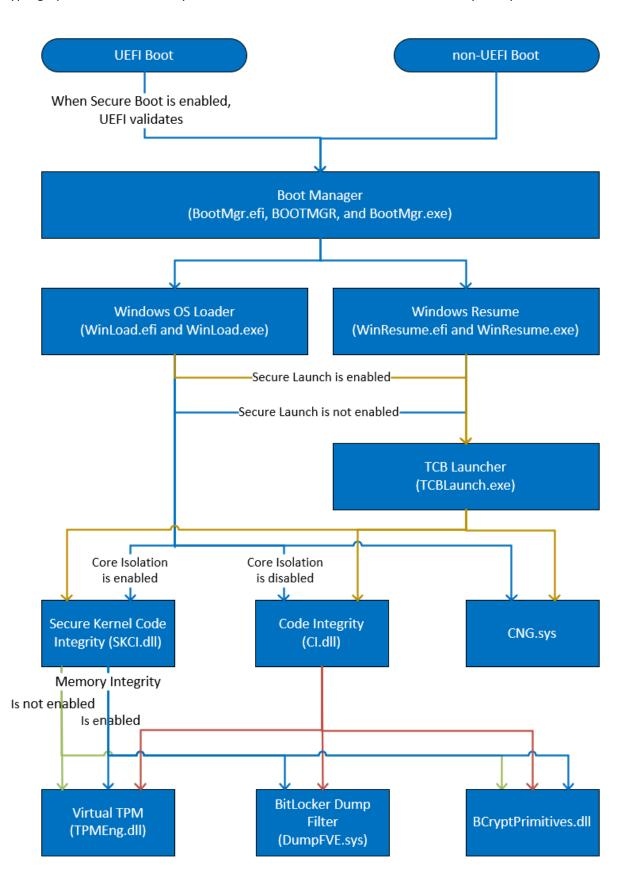
6.3 Integrity Chain of Trust

Windows uses several mechanisms to provide integrity verification depending on the stage in the boot sequence and also on the hardware and configuration. The following diagram describes the Integrity Chain of trust for each supported configuration for the following versions:

- Windows 10 and Windows Server version 1909 build 10.0.18363
- Windows 10 and Windows Server version 2004 build 10.0.19041

For the supported configurations of the following Windows version, TCB Launcher is excluded, but the remainder of the Integrity Chain of Trust diagram applies.

Windows 10 and Windows Server version 1903 build 10.0.18362



Note that TCB Launcher was not tested for Windows 10 and Windows Server version 1903 (build 10.0.18362). The scope of this validation only includes TCB Launcher in the Integrity Chain of Trust for the applicable tested configurations for Windows 10 and Windows Server version 1909 (build 10.0.18363) and Windows 10 and Windows Server version 2004 (build 10.0.19041).

The integrity of Cryptographic Primitives Library is checked by Code Integrity or Secure Kernel Code Integrity before it is loaded into process memory.

Windows binaries include a SHA-256 hash of the binary signed with the 2048 bit Microsoft RSA code-signing key (i.e., the key associated with the Microsoft code-signing certificate). The integrity check uses the public key component of the Microsoft code signing certificate to verify the signed hash of the binary.

7 Cryptographic Key Management

The Cryptographic Primitives Library crypto module uses the following critical security parameters (CSPs) for FIPS Approved security functions:

Table 10

Security Relevant Data Item	Description
Symmetric encryption/decryption keys	Keys used for AES or Triple-DES encryption/decryption. Key sizes for AES are 128, 192, and 256 bits, and key sizes for Triple-DES are 192 and 128 bits.
HMAC keys	Keys used for HMAC-SHA1, HMAC-SHA256, HMAC-SHA384, and HMAC-SHA512
Asymmetric DSA Public Keys	Keys used for the verification of DSA digital signatures. Key sizes are 2048 and 3072 bits. May be generated using DSA Key Generation.
Asymmetric DSA Private Keys	Keys used for the calculation of DSA digital signatures. Key sizes are 2048 and 3072 bits.
Asymmetric ECDSA Public Keys	Keys used for the verification of ECDSA digital signatures. Curve sizes are P-256, P-384, and P-521. May be generated using ECDSA Key Generation.
Asymmetric ECDSA Private Keys	Keys used for the calculation of ECDSA digital signatures. Curve sizes are P-256, P-384, and P-521.
Asymmetric RSA Public Keys	Keys used for the verification of RSA digital signatures. Key sizes are 2048 and 3072 bits. These keys can be produced using RSA Key Generation.
Asymmetric RSA Private Keys	Keys used for the calculation of RSA digital signatures. Key sizes are 2048 and 3072 bits. These keys can be produced using RSA Key Generation.

AES-CTR DRBG	A secret value that is at least 256 bits and maintained internal to the
Entropy Input	module that provides the entropy material for AES-CTR DRBG output ¹⁶
AES-CTR DRBG Seed	A 384 bit secret value maintained internal to the module that provides the
	seed material for AES-CTR DRBG output ¹⁷
AES-CTR DRBG V	A 128 bit secret value maintained internal to the module that provides the
	entropy material for AES-CTR DRBG output ¹⁸
AES-CTR DRBG key	A 256 bit secret value maintained internal to the module that provides the
	entropy material for AES-CTR DRBG output ¹⁹
DH Private and Public	Private and public values used for Diffie-Hellman key establishment. Key
values	sizes are 2048 to 4096 bits.
ECDH Private and	Private and public values used for EC Diffie-Hellman key establishment.
Public values	Curve sizes are P-256, P-384, and P-521 and the ones listed in section 2.3.
IKEv1 and IKEv2 DH	Diffie-Hellman shared secret lengths are 2048 (SHA 256), 256 (SHA 256),
shared secrets	and 384 (SHA 384).
TLS Pre-Master Secret	Shared secret input into TLS KDF. Key size can be 256, 384, or 2048 bits.

7.1 Access Control Policy

The Cryptographic Primitives Library cryptographic module allows controlled access to security relevant data items contained within it. The following table defines the access that a service has to each. The permissions are categorized as a set of four separate permissions: read (r), write (w), execute (x), delete (d). If no permission is listed, the service has no access to the item.

Table 11

Cryptographic Primitives Library crypto module Service Access Policy	Symmetric encryption and decryption keys	HMAC keys	Asymmetric DSA Public Keys	Asymmetric DSA Private Keys	Asymmetric ECDSA Public keys	Asymmetric ECDSA Private keys	Asymmetric RSA Public Keys	Asymmetric RSA Private Keys	DH Public and Private values	ECDH Public and Private values	AES-CTR DRBG Seed, AES-CTR DRBG Entropy Input, AES-CTR DRBG V, & AES-CTR DRBG key	IKEv1 & IKEv2 DH Shared Secret	TLS Pre-Master Secret
Algorithm Providers and Properties													
Random Number Generation											х		

¹⁶ Microsoft Common Criteria Windows Security Target, Page 29.

 $\hbox{@ 2023 Microsoft Corporation.}$ All Rights Reserved

¹⁷ Recommendation for Random Number Generation Using Deterministic Random Bit Generators, NIST SP 800-90A Revision 1, page 49.

¹⁸ Ibid.

¹⁹ Ibid.

Key and Key-Pair Generation	w	w	w	w	w	w	w	w	w	w			
	d	d	d	d	d	d	d	d	d	d	Х		
Key Entry and Output	rw												
Encryption and Decryption	х												
Hashing and Message													
Authentication		xw											
Signing and Verification			х	х	х	х	х	х			х		
Secret Agreement and Key													
Derivation									Х	Х	Х	х	Х
Show Status													
Self-Tests													
Zeroizing Cryptographic Material	w	w	w	w	w	w	w	w	w	w	wd	w	w
	d	d	d	d	d	d	d	d	d	d	wd	d	d

7.2 Key Material

Each time an application links with Cryptographic Primitives Library, the DLL is instantiated and no keys exist within it. The user application is responsible for importing keys into Cryptographic Primitives Library or using Cryptographic Primitives Library's functions to generate keys.

7.3 Key Generation

Cryptographic Primitives Library can create and use keys for the following algorithms: RSA, DSA, DH, ECDH, ECDSA, RC2, RC4, DES, Triple-DES, AES, and HMAC. However, RC2, RC4, and DES are disallowed in FIPS mode.

Random keys can be generated by calling the BCryptGenerateSymmetricKey() and BCryptGenerateKeyPair() functions. Random data generated by the BCryptGenRandom() function is provided to BCryptGenerateSymmetricKey() function to generate symmetric keys. DES, Triple-DES, AES, RSA, ECDSA, DSA, DH, and ECDH keys and key-pairs are generated following the techniques given in SP 800-56Ar2 (Section 5.8.1).

Keys generated while not operating in the FIPS mode of operation (as described in section 2) cannot be used in FIPS mode, and vice versa.

7.4 Kev Establishment

In its Approved mode of operation, the Cryptographic Primitives Library supports approved Diffie-Hellman key agreement (DH), Elliptic Curve Diffie-Hellman key agreement (ECDH), manual methods to establish keys, and the following Approved key derivation functions (KDFs) to derive key material from a specified secret value or password.

- BCRYPT_KDF_SP80056A_CONCAT. This KDF supports the Concatenation KDF as specified in SP 800-56A (Section 5.8.1).
- BCRYPT_SP80056A_CONCAT_ALGORITHM. This KDF supports the Concatenation KDF as specified in SP 800-56Ar2 (Section 5.8.1).

- BCRYPT KDF HASH. This KDF supports FIPS approved SP800-56A (Section 5.8) key derivation.
- BCRYPT KDF HMAC. This KDF supports the IPsec IKEv1 key derivation that is non-Approved but is an allowed legacy implementation in FIPS mode when used to establish keys for IKEv1 as per scenario 4 of IG D.8.
- BCRYPT SP800108 CTR HMAC ALGORITHM. This KDF supports the counter-mode variant of the KDF specified in SP 800-108 (Section 5.1) with HMAC as the underlying PRF.
- BCRYPT PBKDF2 ALGORITHM. This KDF supports the Password Based Key Derivation Function specified in SP 800-132 (Section 5.3).

The following non-Approved KDFs are supported by the module, but disallowed in FIPS mode.

BCRYPT KDF HASH. This KDF implements X9.63 and X9.42 key derivation.

 Industry standard KDF, HKDF (CNG flag BCRYPT KDF HKDF), and the legacy proprietary CryptDerive Key KDF, (BCRYPT CAPI KDF ALGORITHM, described at https://learn.microsoft.com/en-us/windows/win32/api/wincrypt/nf-wincrypt-cryptderivekey.

7.4.1 NIST SP 800-132 Password Based Key Derivation Function (PBKDF)

There are two options presented in NIST SP 800-132, pages 8 – 10, that are used to derive the Data Protection Key (DPK) from the Master Key. With the Cryptographic Primitives Library, it is up to the caller to select the option to generate/protect the DPK. For example, DPAPI uses option 2a. Cryptographic Primitives Library provides all the building blocks for the caller to select the desired option.

The Cryptographic Primitives Library supports the following HMAC hash functions as parameters for PBKDF:

- SHA-1 HMAC
- SHA-256 HMAC
- SHA-384 HMAC
- SHA-512 HMAC

Keys derived from passwords, as described in SP 800-132, may only be used for storage applications. In order to run in a FIPS Approved manner, strong passwords must be used and they may only be used for storage applications. The password/passphrase length is enforced by the caller of the PBKDF interfaces when the password/passphrase is created and not by this cryptographic module.²⁰

© 2023 Microsoft Corporation. All Rights Reserved

²⁰ The probability of guessing a password is determined by its length and complexity, an organization should define a policy for these based based their threat model, suh as the example guidance in NIST SP800-63b, Appendix A.

7.4.2 NIST SP 800-38F AES Key Wrapping

As outlined in FIPS 140-2 IG, D.2 and D.9, AES key wrapping serves as a form of key transport, which in turn is a form of key establishment. This implementation of AES key wrapping is in accordance with NIST SP 800-38F Recommendation for Block Cipher Modes of Operation: Methods for Key Wrapping.

7.5 Key Entry and Output

Keys can be both exported and imported out of and into Cryptographic Primitives Library via BCryptExportKey(), BCryptImportKey(), and BCryptImportKeyPair() functions.

Symmetric key entry and output can also be done by exchanging keys using the recipient's asymmetric public key via BCryptSecretAgreement() and BCryptDeriveKey() functions.

Exporting the RSA private key by supplying a blob type of BCRYPT_PRIVATE_KEY_BLOB, BCRYPT_RSAFULLPRIVATE_BLOB, or BCRYPT_RSAPRIVATE_BLOB to BCryptExportKey() is not allowed in FIPS mode.

7.6 Key Storage

Cryptographic Primitives Library does not provide persistent storage of keys.

7.7 Key Archival

Cryptographic Primitives Library does not directly archive cryptographic keys. The Authenticated User may choose to export a cryptographic key (cf. "Key Entry and Output" above), but management of the secure archival of that key is the responsibility of the user.

7.8 Key Zeroization

All keys are destroyed and their memory location zeroized when the operator calls BCryptDestroyKey() or BCryptDestroySecret() on that key handle.

8 Self-Tests

8.1 Power-On Self-Tests

The Cryptographic Primitives Library module implements Known Answer Test (KAT) functions each time the module is loaded into a process and the default DLL entry point, DllMain is called.

Cryptographic Primitives Library performs the following power-on (startup) self-tests:

- HMAC (SHA-1, SHA-256, and SHA-512) Known Answer Tests
- Triple-DES encrypt/decrypt ECB Known Answer Tests
- AES-128 encrypt/decrypt ECB Known Answer Tests
- AES-128 encrypt/decrypt CCM Known Answer Tests
- AES-128 encrypt/decrypt CBC Known Answer Tests
- AES-128 CMAC Known Answer Test
- AES-128 encrypt/decrypt GCM Known Answer Tests

- XTS-AES encrypt/decrypt Known Answer Tests
- RSA sign/verify Known Answer Tests using RSA_SHA256_PKCS1 signature generation and verification
- DSA sign/verify tests with 2048-bit key
- ECDSA sign/verify Known Answer Tests on P256 curve
- DH secret agreement Known Answer Test with 2048-bit key
- ECDH secret agreement Known Answer Test on P256 curve
- SP 800-56A concatenation KDF Known Answer Tests (same as Diffie-Hellman KAT)
- SP 800-90A AES-256 based counter mode random generator Known Answer Tests (instantiate, generate and reseed)
- SP 800-108 KDF Known Answer Test
- SP 800-132 PBKDF Known Answer Test
- SHA-256 Known Answer Test
- SHA-512 Known Answer Test
- SP800-135 TLS 1.0/1.1 KDF Known Answer Test
- SP800-135 TLS 1.2 KDF Known Answer Test
- IKE SP800_135 KDF Known Answer Test

If any self-test fails, Cryptographic Primitives Library DllMain returns an error code. The caller may attempt to reload the Cryptographic Primitives Library.

8.2 Conditional Self-Tests

Cryptographic Primitives Library performs the following conditional self-tests on key generation and import:

- Pairwise consistency tests for DSA, ECDSA, and RSA keys
- DH and ECDH assurances (including pairwise consistency tests) according to NIST SP 800-56A

A Continuous Random Number Generator Test (CRNGT) and the DRBG health tests are performed for SP 800-90A AES-256 CTR DRBG.

When BCRYPT_ENABLE_INCOMPATIBLE_FIPS_CHECKS flag (required by policy) is used with BCryptGenerateSymmetricKey, then the XTS-AES Key_1 ≠ Key_2 check is performed in compliance with FIPS 140-2 IG A.9.

If the conditional self-test fails, the module will not load and a status code other than STATUS_SUCCESS will be returned.

9 Design Assurance

The secure installation, generation, and startup procedures of this cryptographic module are part of the overall operating system secure installation, configuration, and startup procedures for the Windows 10 operating system.

The Windows 10 operating system must be pre-installed on a computer by an OEM, installed by the end-user, by an organization's IT administrator, or updated from a previous Windows 10 version downloaded from Windows Update.

An inspection of authenticity of the physical medium can be made by following the guidance at this Microsoft web site: https://www.microsoft.com/en-us/howtotell/default.aspx

The installed version of Windows 10 must be verified to match the version that was validated. See Appendix A – How to Verify Windows Versions and Digital Signatures for details on how to do this.

For Windows Updates, the client only accepts binaries signed by Microsoft certificates. The Windows Update client only accepts content whose SHA-2 hash matches the SHA-2 hash specified in the metadata. All metadata communication is done over a Secure Sockets Layer (SSL) port. Using SSL ensures that the client is communicating with the real server and so prevents a spoof server from sending the client harmful requests. The version and digital signature of new cryptographic module releases must be verified to match the version that was validated. See Appendix A - How to Verify Windows Versions and Digital Signatures for details on how to do this.

10 Mitigation of Other Attacks

The following table lists the mitigations of other attacks for this cryptographic module:

Algorithm **Protected Against** Mitigation SHA1 Timing Analysis Attack Constant time implementation Cache Attack Memory access pattern is independent of any confidential data SHA2 **Timing Analysis Attack** Constant time implementation Cache Attack Memory access pattern is independent of any confidential data Triple-DES | Timing Analysis Attack Constant time implementation **AES Timing Analysis Attack** Constant time implementation Cache Attack Memory access pattern is independent of any confidential data Protected against cache attacks only when used with AES NI

Table 12

11 Security Levels

The security level for each FIPS 140-2 security requirement is given in the following table.

Table 12

Security Requirement	Security Level
Overall	1
Cryptographic Module Specification	1
Cryptographic Module Ports and Interfaces	1
Roles, Services, and Authentication	1
Finite State Model	1
Physical Security	NA
Operational Environment	1
Cryptographic Key Management	1
EMI/EMC	1
Self-Tests	1
Design Assurance	2
Mitigation of Other Attacks	1

12 Additional Details

For the latest information on Microsoft Windows, check out the Microsoft web site at:

https://www.microsoft.com/en-us/windows

For more information about FIPS 140 validations of Microsoft products, please see:

https://docs.microsoft.com/en-us/windows/security/threat-protection/fips-140-validation

13 Appendix A - How to Verify Windows Versions and Digital Signatures

13.1 How to Verify Windows Versions

The installed version of Windows 10 must be verified to match the version that was validated using the following method:

- 1. In the Search box type "cmd" and open the Command Prompt desktop app.
- 2. The command window will open.
- 3. At the prompt, enter "ver".
- 4. The version information will be displayed in a format like this:

```
Microsoft Windows [Version 10.0.xxxxx]
```

If the version number reported by the utility matches the expected output, then the installed version has been validated to be correct.

13.2 How to Verify Windows Digital Signatures

After performing a Windows Update that includes changes to a cryptographic module, the digital signature and file version of the binary executable file must be verified. This is done like so:

- 1. Open a new window in Windows Explorer.
- 2. Type "C:\Windows\" in the file path field at the top of the window.
- 3. Type the cryptographic module binary executable file name (for example, "CNG.SYS") in the search field at the top right of the window, then press the Enter key.
- 4. The file will appear in the window.
- 5. Right click on the file's icon.
- 6. Select Properties from the menu and the Properties window opens.
- 7. Select the Details tab.
- 8. Note the File version Property and its value, which has a number in this format: xx.x.xxxxx.xxxxx.
- 9. If the file version number matches one of the version numbers that appear at the start of this security policy document, then the version number has been verified.
- 10. Select the Digital Signatures tab.
- 11. In the Signature list, select the Microsoft Windows signer.
- 12. Click the Details button.
- 13. Under the Digital Signature Information, you should see: "This digital signature is OK." If that condition is true, then the digital signature has been verified.

14 Appendix B - References

This table lists the specifications for each elliptic curve in section Non-Approved Algorithms

Table 13

Curve	Specification
Curve25519	https://cr.yp.to/ecdh/curve25519-20060209.pdf
brainpoolP160r1	http://www.ecc-brainpool.org/download/Domain-parameters.pdf
brainpoolP192r1	http://www.ecc-brainpool.org/download/Domain-parameters.pdf
brainpoolP192t1	http://www.ecc-brainpool.org/download/Domain-parameters.pdf
brainpoolP224r1	http://www.ecc-brainpool.org/download/Domain-parameters.pdf
brainpoolP224t1	http://www.ecc-brainpool.org/download/Domain-parameters.pdf
brainpoolP256r1	http://www.ecc-brainpool.org/download/Domain-parameters.pdf
brainpoolP256t1	http://www.ecc-brainpool.org/download/Domain-parameters.pdf
brainpoolP320r1	http://www.ecc-brainpool.org/download/Domain-parameters.pdf
brainpoolP320t1	http://www.ecc-brainpool.org/download/Domain-parameters.pdf
brainpoolP384r1	http://www.ecc-brainpool.org/download/Domain-parameters.pdf
brainpoolP384t1	http://www.ecc-brainpool.org/download/Domain-parameters.pdf
brainpoolP512r1	http://www.ecc-brainpool.org/download/Domain-parameters.pdf
brainpoolP512t1	http://www.ecc-brainpool.org/download/Domain-parameters.pdf
ec192wapi	http://www.gbstandards.org/GB_standards/GB_standard.asp?id=900
	(The GB standard is available here for purchase)
nistP192	http://csrc.nist.gov/groups/ST/toolkit/documents/dss/NISTReCur.pdf
nistP224	http://csrc.nist.gov/groups/ST/toolkit/documents/dss/NISTReCur.pdf
numsP256t1	https://www.microsoft.com/en-us/research/wp-
	content/uploads/2016/02/curvegen.pdf
numsP384t1	https://www.microsoft.com/en-us/research/wp-
	content/uploads/2016/02/curvegen.pdf
numsP512t1	https://www.microsoft.com/en-us/research/wp-
	content/uploads/2016/02/curvegen.pdf
secP160k1	http://www.secg.org/sec2-v2.pdf
secP160r1	http://www.secg.org/sec2-v2.pdf
secP160r2	http://www.secg.org/sec2-v2.pdf
secP192k1	http://www.secg.org/sec2-v2.pdf
secP192r1	http://www.secg.org/sec2-v2.pdf
secP224k1	http://www.secg.org/sec2-v2.pdf
secP224r1	http://www.secg.org/sec2-v2.pdf
secP256k1	http://www.secg.org/sec2-v2.pdf
secP256r1	http://www.secg.org/sec2-v2.pdf
secP384r1	http://www.secg.org/sec2-v2.pdf
secP521r1	http://www.secg.org/sec2-v2.pdf
wtls12	http://www.openmobilealliance.org/tech/affiliates/wap/wap-261-
	<u>wtls-20010406-a.pdf</u>
wtls7	http://www.openmobilealliance.org/tech/affiliates/wap/wap-261-
	<u>wtls-20010406-a.pdf</u>

Curve	Specification
wtls9	http://www.openmobilealliance.org/tech/affiliates/wap/wap-261-
	wtls-20010406-a.pdf
x962P192v1	https://global.ihs.com/doc_detail.cfm?&item_s_key=00325725&item_
	key date=941231&input doc number=ANSI%20X9%2E62&input doc
	<u>title</u> =
	(The ANSI X9.62 standard is available here for purchase)
x962P192v2	https://global.ihs.com/doc_detail.cfm?&item_s_key=00325725&item_
	key_date=941231&input_doc_number=ANSI%20X9%2E62&input_doc
	<u>_title</u> =
	(The ANSI X9.62 standard is available here for purchase)
x962P192v3	https://global.ihs.com/doc_detail.cfm?&item_s_key=00325725&item_
	key date=941231&input doc number=ANSI%20X9%2E62&input doc
	<u>_title</u> =
	(The ANSI X9.62 standard is available here for purchase)
x962P239v1	https://global.ihs.com/doc_detail.cfm?&item_s_key=00325725&item_
	key date=941231&input doc number=ANSI%20X9%2E62&input doc
	<u>title</u> =
	(The ANSI X9.62 standard is available here for purchase)
x962P239v2	https://global.ihs.com/doc_detail.cfm?&item_s_key=00325725&item_
	key date=941231&input doc number=ANSI%20X9%2E62&input doc
	<u>title</u> =
	(The ANSI X9.62 standard is available here for purchase)
x962P239v3	https://global.ihs.com/doc_detail.cfm?&item_s_key=00325725&item_
	key date=941231&input doc number=ANSI%20X9%2E62&input doc
	_title=
	(The ANSI X9.62 standard is available here for purchase)
x962P256v1	https://global.ihs.com/doc_detail.cfm?&item_s_key=00325725&item_
	key date=941231&input_doc_number=ANSI%20X9%2E62&input_doc
	title=
	(The ANSI X9.62 standard is available here for purchase)